

# 2017 PRODUCT CATALOG www.alemite.com



## INTRODUCTION

With a commitment to providing innovative products since 1918, Alemite has achieved an international reputation as a leader in high performance, high quality lubrication and fluid handling systems. Alemite products are used in manufacturing, construction, agriculture, automotive, pulp and paper, aircraft maintenance, marine and mining industries, providing maximum efficiency, productivity and reliability. Alemite has an extensive global sales network of distributors, supported by a strong company sales team. Our knowledgeable and experienced sales, technical and customer service staff , many of whom have extensive field experience, are experts in assisting customers with selecting the products and systems best suited for their needs.

The company continues to expand and improve its product line by designing and manufacturing products to serve new markets and applications. Alemite's stage gate product development process allows our development and manufacturing engineers to design products based on "voice of the customer" input, ensuring that we meet the needs of our customers. Alemite also provides custom-engineered solutions for specific applications as requested.

The Alemite quality process engages all employees in driving the goals of customer satisfaction and continuous improvement. This process is ISO/TS 16949:2002 certified, helping ensure we focus on these goals. Alemite products meet stringent laboratory and field testing for guaranteed performance and long life.

## **TABLE OF CONTENTS**



Introduction	8	Aerospace Fittings
Automatic Lubricators Fluid Handling Equipment Reels	9	Fluid Management Systems    143      RFC Plus Wireless Fluid Inventory Control System    143      RFC Wireless Fluid Inventory Control System    143
Grease Guns	10	Fluid Handling Equipment
Specialty Series Standard Duty Series Grease Gun Accessories Pumps	11	Diesel Fuel & Diesel Exhaust Fluid
		Diesel Fuel Transfer Pump
Manual Pumps Chemical and Material Handling Pumps Diaphragm Pumps	12	Compressed Air Components
Pump/Reel/Meter Package Pump Accessories	13	Single Point Lubricators
Reels	14	Lubrication Accessories    171      Lube Truck Accessories    171      Dollies and Hand Trucks    Accessories
Specialty Reels Hose Reel Accessories	15	Oil Mist Systems
Control Valves and Meters		High Capacity Oil-Mist Generators Oil-Mist System Components Oil-Mist System Accessories Oil Mist Nozzle Performance Curves Large Capacity Generator Performance Curves
Lube Dispensing Stations Accessories	16	Example Product Configurations
Bulk Fluid Packages		Grease Pump Systems with Heavy-Duty Reel Heavy-Duty Grease Pump with Heavy-Duty Reel Medium-Pressure Oil Pump and Reel Systems Oil Pump Systems with Heavy-Duty Reel
	17	Pump Performance Charts
Threaded Fittings Corrosion Resistant Fittings Drive Fittings Metric Fittings Button Head Fittings Relief Fittings Flush Type Fittings Leakproof Fittings Vents Breathers Specialty Fittings	18	Index
	New Products.	New Products.

### **SECTION ONE**

## **NEW PRODUCTS**





- Grease Guns and Accessories
- Meters
- Automatic Lubricators
- ▶ Fluid Handling Equipment
- ▶ Reels
- Bulk Fluid Packages

Alemite continuously strives to bring innovative products to market that meet customer needs. Utilizing feedback from the field, our research and development team studies the industry to detect trends and engineers products to satisfy the most precise requirements.



## **GREASE GUNS AND ACCESSORIES**

Alemite cordless grease guns offer the highest grease delivery of any guns in the market – regardless of voltage. Our patented design featuring the motor in the handle provides excellent balance, and Alemite's glass fiber reinforced housing is extremely durable and damage resistant.

### 14.4 Volt Lithium-Ion (586 Series)

#### FEATURES:

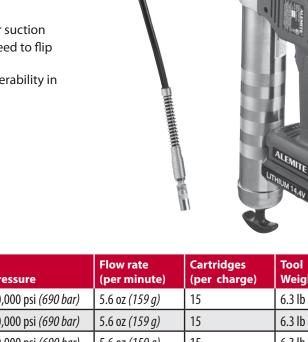
- Maximum power and pressure
  - Up to 15 cartridges of grease per charged battery
  - Check valve optimizes flow
  - Top-of-class powertrain efficiency handles heavy loads easily
- Robust reliability
  - Glass-fiber-reinforced nylon housing for superior impact and wear resistance
  - Patented airflow management system optimizes motor and transmission life
  - Handle includes tube guide and charge indicator
- Easy, ergonomic operation
  - Convenient 3-way loading cartridge, bulk or suction
  - Patented automatic universal follower no need to flip follower when changing loading methods
  - 3-foot/1 meter ultra-flexible hose for maneuverability in tight, hard-to-reach spots

### **586 SERIES ACCESSORIES:**

- 14.4 V Li-Ion Battery (343432)
- 110 V/60 Hz Battery Charger (343500)
- 220 V/50 Hz European Battery Charger (343501)
- 12/24 V DC Mobile Charger (343289)
- 36" (90 cm) Whip Hose (340067)
- Nylon Tool Strap (339812)

Product #	Charger input	Li-Ion Battery	Pressure	Flow rate (per minute)	Cartridges (per charge)	Tool Weight
586-A	120 V/60 Hz	(1) 2000 mAh	10,000 psi <i>(690 bar)</i>	5.6 oz (159 g)	15	6.3 lb <i>(2.9 kg)</i>
586-B	120 V/60 Hz	(2) 2000 mAh	10,000 psi <i>(690 bar)</i>	5.6 oz (159 g)	15	6.3 lb (3.1 kg)
586-C (EU)	230 V/50 Hz	(1) 2000 mAh	10,000 psi <i>(690 bar)</i>	5.6 oz (159 g)	15	6.3 lb <i>(2.9 kg)</i>
586-D (EU)	230 V/50 Hz	(2) 2000 mAh	10,000 psi <i>(690 bar)</i>	5.6 oz (159 g)	15	6.3 lb ( <i>3.1 kg</i> )

All 586 Series kits include a charger and carrying case.



#### **SECTION ONE**



## **NEW PRODUCTS**


### **GREASE GUNS AND ACCESSORIES**

Alemite's grease gun accessories are built to perform in demanding applications. Unique, innovative designs ensure excellent performance, and strong attention to quality production provides maximum durability. With an outstanding range of products offered, Alemite grease guns and accessories will maximize your lubrication productivity.

### **Lever-Action Coupler (6800)**

The Model 6800 Lever-Action Coupler features easy on/off action and outstanding sealing properties. Its sturdy, all-steel construction and spring-steel jaws provide maximum service life. The coupler's flexible rubber sleeve offsets pressure applied to the lever and protects the hose from wear. The sleeve also is removable, enabling hose replacement. Model 6800 is suitable for use in vehicle service applications, as well as agriculture, construction and general industry.

- Sturdy, all-steel construction with spring-steel jaws
- Easy on/off action and superior sealing
- One-handed operation; coupler remains attached without holding it in place
- Ergonomic lever design
- Less grease use and waste to reduce lubricant costs
- Minimizes grease loss between coupler and fitting head
- Durable, nylon protective sleeve prevents hose wear



## METERS

### **Odometer-Style Mechanical Meters**

The Alemite 3575 series of mechanical meters is suitable for indoor or outdoor fluid dispensing applications. Available in versions offering either quart or liter measurement, the meters feature an odometerstyle display. The lightweight mechanical meters have a non-resettable totalizer that enables tracking of product usage over time.

### FEATURES:

- Available with flexible or rigid extension
- Adapter for connecting extension in 90-degree configuration
- Available in quart or liter measurements
- 6-digit accumulative totalizer; plus 4-digit resettable batch totalizer with push-button reset
- Automatic non-drip nozzle with thermal expansion piston to prevent drips
- Oval gear mechanism for optimum accuracy across a broad range of viscosities
- Trigger lock for hands-free dispensing
- Lever guard

Product #	Dial Registers	Fluids <sup>(1)</sup>	Flow Rate	Swivel Inlet	Extension Type	Maximum Working Pressure	Weight
3575-A	Quart	Oils up to SAE 140, ATFs, gear oils and ready-to-use engine coolants	0.26 to 8 gal./min.	1/2"	Rigid	1,500 psi <i>(103.5 bar)</i>	2.6 lb <i>(1.2 kg)</i>
3575-B	Quart	Oils up to SAE 140, ATFs, gear oils and ready-to-use engine coolants	0.26 to 8 gal./min.	1/2"	Flexible	1,500 psi <i>(103.5 bar)</i>	2.6 lb <i>(1.2 kg)</i>
3575-C	Liter	Oils up to SAE 140, ATFs, gear oils and ready-to-use engine coolants	1 to 30 liter/min.	1/2"	Rigid	1,500 psi <i>(103.5 bar)</i>	2.6 lb <i>(1.2 kg)</i>
3575-D	Liter	Oils up to SAE 140, ATFs, gear oils and ready-to-use engine coolants	1 to 30 liter/min.	1/2"	Flexible	1,500 psi <i>(103.5 bar)</i>	2.6 lb <i>(1.2 kg)</i>

<sup>(1)</sup> Not to be used for concentrates

6





#### **SECTION ONE**



## **NEW PRODUCTS**

## **AUTOMATIC LUBRICATORS**

Alemite 1751 Series automatic lubricators are ready-to-use straight from the box. Filled with a wide range of highperformance Alemite lubricants, these units offer tool-free activation and setup for simple and accurate adjustment of lubricant flow.

## 24/7 single-point, automatic lubricators

#### FEATURES

- Flexible dispense rate from one to 12 months; also stoppable
- Easily adjustable; no tools needed
- Transparent lubricant container allows visual inspection
- Compact size enables installation in confined areas
- Greases and chain oils available
- Alemite 24/7 instruction manual includes information to help calculate correct dispense rate

#### TYPICAL APPLICATIONS INCLUDE:

- Confined and difficult-to-access locations
- Bearing housing lubrication
- Electric motors
- Fans and pumps
- Conveyors
- Cranes
- Chains
- Elevators and escalators



Product # <sup>(1)</sup>	Description	Capacity	Temperature Range	Pressure Ratings (max psi at startup)	Weight (lubricant included)
1751-WA	Wide application grease	4.2 fl. oz. (125 mL)	-20 to 285 °F (-30 to 140 °C)	75 psi <i>(5 bar)</i>	7 oz. (200 g)
1751-FG	Food grade grease (NSF approved)	4.2 fl. oz. (125 mL)	-5 to 230 °F (-20 to 110 ℃)	75 psi <i>(5 bar)</i>	7 oz. (200 g)
1751-MT	Medium temperature oil	4.2 fl. oz. (125 mL)	5 to 194 °F (-15 to 90 ℃)	75 psi <i>(5 bar)</i>	7 oz. (200 g)
1751-CF	Custom-filled lubricant	4.2 fl. oz. (125 mL)	varies by application	75 psi <i>(5 bar)</i>	7 oz. (200 g)

<sup>(1)</sup>All models are sold in packs of 10



## FLUID HANDLING EQUIPMENT

Designed for use with trucks and recreational vehicles, Alemite Low-Profile Truck Drain collects fluid without the need for a lift or jack. This simple-to-use drain quickly and easily rolls under the vehicle to catch fluids such as engine coolant, transmission coolant, transmission fluid and engine oil.

### Low-Profile Truck Drain (8597)

- 20 gallon (75 liter) capacity
- Durable, welded construction
- Low-profile design fits underneath vehicles
- Internal baffles and 2 inch lip reduce splashing
- Removable metal screen keeps out parts and debris
- Three-wheel design for easy handling
- Solid wheels are sized for maneuverability on uneven shop floors
- Extended T-handle for convenient movement
- Two <sup>3</sup>/<sub>4</sub>" NPT drain ports; one for evacuation by gravity and one for evacuation by external pump



#### **SECTION ONE**



## **NEW PRODUCTS**

### REELS

Alemite reels are the standard for quality and durability. High attention to detail in material, construction and testing ensure that Alemite reels perform well – every time – providing a key component in a safe and efficient operation.

### **COB LED Light Reel**

Alemite's COB (Chip on Board) LED Light Reel (model #8082-A) is built to illuminate the tightest automotive workspaces and withstand the toughest shop conditions. The unit combines next-generation COB technology with several robust design features.

#### FEATURES

- Compact head illuminates the tightest spaces
- Brighter, uniform light creates less glare
- Rugged construction withstands the toughest shop conditions
- Flexible mounting for ceiling, wall or bench
- Spring-loaded, automatic rewind with adjustable cord stop
- UL-listed

#### BENEFITS

- Fully enclosed on/off switch prevents moisture intrusion and shock
- Sealed rubber encasement around the light head resists impacts, moisture and chemicals
- Impact-resistant ABS reel housing
- Cold-weather compatible
- Replaceable light head

Product #	Cord Size	<b>Connection Cord Length</b>	Reel Length	Input Volts	Output Light	Weight
8082-A	18 gauge	4 ft (1.2 m)	50 ft <i>(15 m)</i>	125 V	600 Lumens	33 lb <i>(15 kg)</i>



## **BULK FLUID PACKAGES**

Combining quality Alemite products, these bulk fluid packages come complete with pumps, hose reels, meters and all necessary hardware. You can rely on Alemite to provide you with the ideal system to meet your needs.

### 1000 Series Bench-Top Tank Package

#### FEATURES:

- Ideal for motor oils and hydraulic oils in busy garages and shops
- UL-listed tank in single- or double-wall construction
- Rectangular bench-top tank provides
  useable work space

#### PACKAGE INCLUDES:

- 5:1 ratio RAM pump
- Heavy-duty reel with 50-foot delivery hose
- Filter/Regulator
- Bench-top tank with sight gauge
- All necessary connection hoses and hardware
- Package-specific meters:
  - Electronic meter with rigid extension and automatic, non-drip nozzle (3670)
  - Electronic meter with flexible extension and automatic, non-drip nozzle (3671)
  - Mechanical meter with flexible extension and manual nozzle (3685-F)
  - Electronic pre-set meter with rigid extension and high-volume, manual nozzle (3644-C2)

Part Number	Tank Type	Dimensions – L×D×H	Capacity	Pump	Reel	Meter
1010-ER	Single-wall	74" x 38" x 42"	300 gallon (1,134 liter)	5:1	8078-D	3670
1010-ER-DW	Double-wall	73" x 38.75" x 42.25"	300 gallon (1,134 liter)	5:1	8078-D	3670
1010-E	Single-wall	74" x 38" x 42"	300 gallon (1,134 liter)	5:1	8078-D	3671
1010-E-DW	Double-wall	73" x 38.75" x 42.25"	300 gallon (1,134 liter)	5:1	8078-D	3671
1010-Q	Single-wall	74" x 38" x 42"	300 gallon (1,134 liter)	5:1	8078-D	3685-F
1010-Q-DW	Double-wall	73" x 38.75" x 42.25"	300 gallon (1,134 liter)	5:1	8078-D	3685-F
1011-E	Single-wall	74" x 38" x 42"	300 gallon <i>(1,134 liter)</i>	5:1	8078-D	3644-C2
1011-E-DW	Double-wall	73" x 38.75" x 42.25"	300 gallon (1,134 liter)	5:1	8078-D	3644-C2

All 1000 series bench-top tank packages come assembled except for sight gauge and filter regulator.

1010-ER



## **BULK FLUID PACKAGES**

### **1300 Series Rectangular Tank Package**

#### FEATURES:

- Ideal for motor oils and hydraulic oils in shops where space is a concern
- UL-listed tank in single- or double-wall construction

#### PACKAGE INCLUDES:

- 5:1 ratio RAM pump
- Heavy-duty reel with 50-foot delivery hose
- Filter/Regulator
- Rectangular tank with sight gauge
- All necessary connection hoses and hardware
- Package-specific meters: •
  - Electronic meter with rigid extension and automatic, non-drip nozzle (3670)
  - Electronic meter with flexible extension and automatic, non-drip nozzle (3671)
  - Mechanical meter with flexible extension and manual nozzle (3685-F)
  - Electronic pre-set meter with rigid extension and high-volume, manual nozzle (3644-C2)

Part Number	Tank Type	Dimensions – L×D×H	Capacity	Pump	Reel	Meter
1300-50ER	Single-wall/Horizontal	62" x 24.3" x 52.6"	300 gallon (1,134 liter)	5:1	8078-D	3670
1300-50ER-DW	Double-wall/Horizontal	65.4" x 26" x 52.9"	300 gallon (1,134 liter)	5:1	8078-D	3670
1300U-50ER	Single-wall/Vertical	50.3" x 24.3" x 64.4"	300 gallon (1,134 liter)	5:1	8078-D	3670
1300U-50ER-DW	Double-wall/Vertical	53.5" x 26" x 64.7"	300 gallon (1,134 liter)	5:1	8078-D	3670
1300-50E	Single-wall/Horizontal	62" x 24.3" x 52.6"	300 gallon (1,134 liter)	5:1	8078-D	3671
1300-50E-DW	Double-wall/Horizontal	65.4" x 26" x 52.9"	300 gallon (1,134 liter)	5:1	8078-D	3671
1300U-50E	Single-wall/Vertical	50.3" x 24.3" x 64.4"	300 gallon (1,134 liter)	5:1	8078-D	3671
1300U-50E-DW	Double-wall/Vertical	53.5" x 26" x 64.7"	300 gallon (1,134 liter)	5:1	8078-D	3671
1300-50Q	Single-wall/Horizontal	62" x 24.3" x 52.6"	300 gallon (1,134 liter)	5:1	8078-D	3685-F
1300-50Q-DW	Double-wall/Horizontal	65.4" x 26" x 52.9"	300 gallon (1,134 liter)	5:1	8078-D	3685-F
1300U-50Q	Single-wall/Vertical	50.3" x 24.3" x 64.4"	300 gallon (1,134 liter)	5:1	8078-D	3685-F
1300U-50Q-DW	Double-wall/Vertical	53.5" x 26" x 64.7"	300 gallon (1,134 liter)	5:1	8078-D	3685-F
1300-50EP	Single-wall/Horizontal	62" x 24.3" x 52.6"	300 gallon (1,134 liter)	5:1	8078-D	3644-C2
1300-50EP-DW	Double-wall/Horizontal	65.4" x 26" x 52.9"	300 gallon (1,134 liter)	5:1	8078-D	3644-C2
1300U-50EP	Single-wall/Vertical	50.3" x 24.3" x 64.4"	300 gallon (1,134 liter)	5:1	8078-D	3644-C2
1300U-50EP-DW	Double-wall/Vertical	53.5" x 26" x 64.7"	300 gallon (1,134 liter)	5:1	8078-D	3644-C2

Assembly required on all 1300 series rectangular tank packages.



1300-50ER

## **BULK FLUID PACKAGES**

## **Premium Lube Trolley Packages**

Alemite's premium lube trolley package comes complete with all components needed for portaby dispensing oil or grease directly from 55 gallon or 400 pound drums. Featuring a pneumatically operated Alemite pump, durable hose reel and electronic meter for oil or high pressure control valve for grease, these lube trolleys can be used to service a full range of vehicles, as well as industrial and machinery processes.

FEATURES:

- Designated space for hose reel
- Pivoting back wheels for easy movement
- Arm extends to hold control valve or meter
- Pivoting handle allows operator to manually move cart or attach it to motorized cart

### **Oil Package Specifications (343509)**

- 3:1 RAM pump with 338147-4 downtube for 55 gallon drums (9918-A)
- Heavy-duty reel with 30 ft hose (7335-B)
- Electronic meter with flexible extension measures pints, quarts, gallons or liters (3671)
- Air control with filter/regulator/gauge (7936)

### **Grease Package Specifications (343510)**

- 50:1 RAM pump with cover and follower for 400 pound drums (9979-A)
- Hose reel with 30 ft, high-pressure hose (7334-B)
- Heavy-duty control valve (6320-3) with universal swivel (B331107)
- Air control with filter/regulator/gauge (7936)





## **GREASE GUNS**





- Battery Powered Grease Guns and Accessories
- Professional Series
- Heavy Duty Series
- ▶ High Pressure Series
- Specialty Series
- Standard Duty Series
- Grease Gun Accessories

Alemite Grease Guns are built to perform in demanding applications. Unique, innovative designs ensure excellent performance, and strong attention to quality production provides maximum durability. With the most outstanding range of products offered, Alemite Grease Guns and Accessories will maximize your lubrication productivity.

## **GREASE GUNS**



## **BATTERY POWERED GREASE GUNS**

Alemite cordless grease guns offer the highest grease delivery of any guns in the market. Our patented design featuring the motor in the handle provides excellent balance with an extremely durable glass fiber reinforced housing.

### 20 Volt Lithium-Ion (596 Series)

#### FEATURES:

- LCD with real-time information:
  - Grease meter
  - Cartridge level
  - Battery capacity gauge
- Two flow rates:
  - High 6 oz/min (170 g/min)
  - Low 4 oz/min (113 g/min)
- LED flashlight with on/off control
  - Comfortable lighter weight design
- Patented airflow management optimizes motor and transmission life

#### **INCLUDES:**

- 20 V Grease Gun Battery (some models include two batteries)
- 20 V Grease Gun Charger

### 596 SERIES ACCESSORIES:

- 20 V Li-lon Battery (343291)
- 110 V/60 Hz Battery Charger (343500)
- 220 V/50 Hz European Battery Charger (343501)
- 12/24 V DC Mobile Charger (343289)
- 36" (90 cm) Whip Hose (340067)
- Nylon Tool Strap (339812)

				Flow Rate (per minute)		Cartridges (per charge)		
Product #	70-minute Charger	Li-lon Battery (1)	Pressure	High	Low	High Speed	Low Speed	Tool Weight
596-A	110 V/60 Hz	(1) 1500 mAh	10,000 psi <i>(690 bar)</i>	6.0 oz (170 g)	4.0 oz <i>(113 g)</i>	13	15	6.3 lb <i>(2.9 kg)</i>
596-B	110 V/60 Hz	(2) 1500 mAh	10,000 psi <i>(690 bar)</i>	6.0 oz (170 g)	4.0 oz (113 g)	13	15	6.3 lb <i>(2.9 kg)</i>
596-C (EU)	220 V/50 Hz	(1) 1500 mAh	10,000 psi <i>(690 bar)</i>	6.0 oz (170 g)	4.0 oz (113 g)	13	15	6.3 lb <i>(2.9 kg)</i>
596-D (EU)	220 V/50 Hz	(2) 1500 mAh	10,000 psi <i>(690 bar)</i>	6.0 oz (170 g)	4.0 oz (113 g)	13	15	6.3 lb <i>(2.9 kg)</i>

<sup>(1)</sup> Maximum initial voltage of 20 V DC without workload





## **GREASE GUNS**

## **BATTERY POWERED GREASE GUNS**

## 14.4 Volt Lithium-Ion (586 Series)

#### FEATURES:

- Maximum power and pressure
  - Up to 15 cartridges of grease per charged battery
  - Check valve optimizes flow
  - Top-of-class powertrain efficiency handles heavy loads easily
- Robust reliability
  - Glass-fiber-reinforced nylon housing for superior impact and wear resistance
  - Patented airflow management system optimizes motor and transmission life
  - Handle includes tube guide and charge indicator
- Easy, ergonomic operation
  - Convenient 3-way loading cartridge, bulk or suction
  - Patented automatic universal follower no need to flip follower when changing loading methods
  - 3-foot/1 meter ultra-flexible hose for maneuverability in tight, hard-to-reach spots

#### **586 SERIES ACCESSORIES:**

- 14.4 V Li-lon Battery (343432)
- 110 V/60 Hz Battery Charger (343500)
- 220 V/50 Hz European Battery Charger (343501)
- 12/24 V DC Mobile Charger (343289)
- 36" (90 cm) Whip Hose (340067)
- Nylon Tool Strap (339812)

Product #	Charger input	Li-Ion Battery	Pressure	Flow rate (per minute)	Cartridges (per charge)	Tool Weight
586-A	120 V/60 Hz	(1) 2000 mAh	10,000 psi <i>(690 bar)</i>	5.6 oz (159 g)	15	6.3 lb <i>(2.9 kg)</i>
586-B	120 V/60 Hz	(2) 2000 mAh	10,000 psi <i>(690 bar)</i>	5.6 oz (159 g)	15	6.3 lb <i>(3.1 kg)</i>
586-C (EU)	230 V/50 Hz	(1) 2000 mAh	10,000 psi <i>(690 bar)</i>	5.6 oz (159 g)	15	6.3 lb (2.9 kg)
586-D (EU)	230 V/50 Hz	(2) 2000 mAh	10,000 psi <i>(690 bar)</i>	5.6 oz (159 g)	15	6.3 lb (3.1 kg)

All 586 Series kits include a charger and carrying case.



## **GREASE GUNS**



## **BATTERY POWERED GREASE GUNS**

## 14.4 Volt (585-1 Series)

#### FEATURES:

- Lightweight construction, ergonomic design and optional carrying strap reduce physical strain
- Patented automatic universal follower eliminates need to flip the follower when changing load method
- Chrome plated barrel for unmatched durability
- Powerful 1.9 ampere-hour battery
- One fully charged battery delivers up to 17 cartridges of grease at free flow

### **585-1 SERIES ACCESSORIES**

- 14.4 V DC Ni-Cad Battery (340912)
- 120 V AC Battery Charger (340913)
- 220 V AC European Battery Charger (340914)
- 12 V DC Mobile Charger (340916)
- 36" (90 cm) Whip Hose (340067)
- Nylon Tool Strap (339812)



Product #	Input Charger	Battery	Pressure	Flow Rate (per minute)	Cartridges (per charge)	Tool Weight
585-A1	110 V/60 Hz	(1) 1900 mAh	10,000 psi <i>(690 bar)</i>	5.6 oz (159 g)	17	7 lb (3.2 kg)
585-B1	110 V/60 Hz	(2) 1900 mAh	10,000 psi <i>(690 bar)</i>	5.6 oz (159 g)	17	7 lb (3.2 kg)
585-C1 (EU) <sup>(1)</sup>	220 V/50 Hz	(1) 1900 mAh	10,000 psi <i>(690 bar)</i>	5.6 oz (159 g)	17	7 lb (3.2 kg)
585-D1 (EU) <sup>(1)</sup>	220 V/50 Hz	(2) 1900 mAh	10,000 psi <i>(690 bar)</i>	5.6 oz (159 g)	17	7 lb (3.2 kg)
585-E1 (UK)	220 V/50 Hz	(1) 1900 mAh	10,000 psi <i>(690 bar)</i>	5.6 oz (159 g)	17	7 lb (3.2 kg)
585-F1 (UK)	220 V/50 Hz	(2) 1900 mAh	10,000 psi <i>(690 bar)</i>	5.6 oz (159 g)	17	7 lb (3.2 kg)

<sup>(1)</sup>Not available for purchase within the European Union.



## **GREASE GUNS**

## **BATTERY POWERED GREASE GUNS**

## 12 Volt (575-1 Series)

#### FEATURES:

- Lightweight construction, ergonomic design and optional carrying strap reduce physical strain
- Patented automatic universal follower eliminates need to flip the follower when changing load method
- Chrome plated barrel for unmatched durability
- Powerful 1.9 ampere-hour battery
- One fully charged battery delivers up to 13 cartridges of grease at free flow.

### **575-1 SERIES ACCESSORIES**

- 12 V Ni-Cad Battery (340911)
- 120 V AC Wall Charger (340913)
- 220 V AC European Wall Charger (340914)
- 12 V DC Mobile Charger (340916)
- 36" (90 cm) Whip Hose (340067)
- Nylon Tool Strap (339812)



Product #	Battery	Pressure	Flow rate (per minute)	Cartridges (per charge)	Tool Weight
575-A1	(1) 1700 mAh	6,500 psi <i>(448 bar)</i>	5.6 oz ( <i>159 g</i> )	13	6.8 lb <i>(3.1 kg)</i>
575-B1	(2) 1700 mAh	6,500 psi <i>(448 bar)</i>	5.6 oz (159 g)	13	6.8 lb <i>(3.1 kg)</i>
575-C1 (EU) <sup>(1)</sup>	(1) 1700 mAh	6,500 psi <i>(448 bar)</i>	5.6 oz (159 g)	13	6.8 lb <i>(3.1 kg)</i>
575-D1 (EU) <sup>(1)</sup>	(2) 1700 mAh	6,500 psi <i>(448 bar)</i>	5.6 oz (159 g)	13	6.8 lb (3.1 kg)

<sup>(1)</sup>Not available for purchase within the European Union.

## **GREASE GUNS**



## **BATTERY POWERED GREASE GUN ACCESSORIES**

Accessories including mobile chargers and grease meters maximize the productivity of your Alemite Battery Powered Grease Gun.









340338

Product #	Description	Remarks
3530	Grease meter	Adapter 340062 required (see page 75 for more details)
339812	Carrying strap	Reduces fatigue, allows easy storage
340067	36" (90 cm) Hose replacement	10,000 psi (690 bar) working pressure, with spring guards
340338	Relief valve	Relieves pressure to ease coupler removal from fitting
343170	Flashlight (LED) with clip	For use with any cordless grease gun
343289	14.4 V and 20 V Li-Ion Mobile battery charger	For use with 586 & 596 Series
343500	110 V/60 Hz, 14.4 V and 20 V Li-Ion battery charger	For use with 14.4 V and 20 V Li-Ion 586 & 596 series
343501	220 V/50 Hz 14.4 V and 20 V Li-Ion European battery charger	For use with 14.4 V and 20 V Li-Ion 586E & 596E series
308730	Grease coupler replacement	10,000 psi (690 bar) maximum pressure
322610	Bulk loader fitting	For use with 596 series
F331035	Grease gun holder	For wall mounting professional and standard series grease guns



## **GREASE GUNS**

## **PROFESSIONAL SERIES**

Alemite Professional Series Grease Guns are designed to consistently deliver excellent performance, and are known for their reliability and durability. Available in standard and high volume models.

## **Lever Guns**

500 SERIES ACCESSORIES:

- Rigid Extension (53986)
- 18" (45 cm) Whip Hose (B337595-B1)
- Grease Coupler (308730)



Product #	Description	Pressure	Delivery	Cylinder Capacity	Included Items
500	Lever gun	10,000 psi <i>(690 bar)</i>	1 oz (28.35 g) /21 strokes	16 oz <i>(454 g)</i>	Rigid extension, coupler, loader fitting
500-E	Lever gun with hose	10,000 psi <i>(690 bar)</i>	1 oz <i>(28.35 g)</i> /21 strokes	16 oz <i>(454 g)</i>	18" (45 cm) flexible hose, coupler, loader fitting
500-L	Lever gun, high capacity	10,000 psi <i>(690 bar)</i>	1 oz <i>(28.35 g)</i> /21 strokes	24 oz <i>(680 g)</i>	Rigid extension, coupler, loader fitting

## **GREASE GUNS**

## **PROFESSIONAL SERIES**



## **Pistol Grip Guns**

### FEATURES:

- Develops up to 7,500 psi (516 bar) pressure
- Simple, quick priming heavy duty follower spring to maintain prime
- Exclusive dual leverage feature volume or pressure mode
- Ergonomic, rugged cast handle
- Universal follower for cartridge and bulk use
- Reliable, long lasting coupler
- Bleeder valve

### 555 SERIES ACCESSORIES:

- 18" (45 cm) Whip Hose (B337595-B1)
- Straight Rigid Extension & Coupler (339570)
- Grease Coupler (308730)

Product #	Pressure	Delivery <sup>(1)(2)</sup>	Cylinder Capacity	Included Items
555	7,500 psi <i>(516 bar)</i>	1 oz <i>(28 g) /</i> 30 strokes	16 oz <i>(454 g)</i>	Rigid extension and coupler
555-E	7,500 psi <i>(516 bar)</i>	1 oz <i>(28 g) /</i> 30 strokes	16 oz <i>(454 g)</i>	18" (45 cm) flexible hose and coupler

<sup>(1)</sup> Both models require 67 strokes to dispense 1 ounce (28 grams) of grease in high pressure mode.

<sup>(2)</sup> Delivery rate is based on high volume mode.





## **GREASE GUNS**

## **PROFESSIONAL SERIES**

## **High Volume Guns**

FEATURES:

- Develops up to 1,800 psi (124 bar) pressure
- High output per stroke
- Patented follower allows cartridge or bulk loading without gun disassembly
- Cast iron head for durability
- Vinyl cover for a comfortable and sure grip
- 3 way loading (cartridge, suction, or fast refill from loader pump)



4015-A4



4015-B4

Product #	Pressure	Delivery	Cylinder Capacity	Included Items
4015-A4	1,800 psi <i>(124 bar)</i>	1 oz <i>(28 g) /</i> 7 strokes	16 oz <i>(454 g)</i>	Rigid extension and coupler
4015-B4	1,800 psi <i>(124 bar)</i>	1 oz <i>(28 g) /</i> 7 strokes	24 oz <i>(680 g)</i>	Rigid extension and coupler

## **GREASE GUNS**



## **HEAVY DUTY SERIES**

Alemite Heavy Duty Series Grease Guns are made for the lubrication professional, providing guaranteed performance in severe conditions. Alemite Heavy Duty Grease Guns have die cast steel or cast iron heads, and rugged body and follower construction to meet the toughest lubrication challenges.

### **Heavy Duty - Lever**

- Develops up to 10,000 psi (690 bar) pressure
- Dual Lever mechanism allows for high volume output or high pressure delivery.
- Patented follower allows cartridge or bulk loading without gun disassembly
- Die cast steel head for exceptional durability
- Vinyl cover for a comfortable and sure grip
- 3 way loading cartridge, suction, or fast refill from Alemite Loader Pump
- Bleeder valve
- Zinc plated finish
- Gun outlet 1/8" NPTF



1056-S4

1056-SE4

1056-LE4

Product #	Pressure	Delivery	Cylinder Capacity	Included Items
1056-S4	10,000 psi <i>(690 bar)</i>	1 oz ( <i>28 g</i> ) /16 strokes (high volume mode) 1 oz ( <i>28 g</i> ) /25 strokes (high pressure mode)	16 oz <i>(454 g)</i>	Extensions available
1056-SE4	10,000 psi <i>(690 bar)</i>	1 oz (28 g) /16 strokes (high volume mode) 1 oz (28 g) /25 strokes (high pressure mode)	16 oz <i>(454 g)</i>	Rigid extension and coupler
1056-LE4	10,000 psi <i>(690 bar)</i>	1 oz (28 g) /16 strokes (high volume mode) 1 oz (28 g) /25 strokes (high pressure mode)	24 oz <i>(680 g)</i>	Rigid extension and coupler



## **GREASE GUNS**

## **HEAVY DUTY SERIES**

## Heavy Duty - Extra Long Solid Lever

FEATURES:

- Develops up to 10,000 psi (690 bar) pressure
- Extra long solid lever for maximum leverage
- Large capacity 24 ounce (680 grams) cylinder
- Cast iron head for durability
- 3 way loading cartridge, suction, or fast refill from Alemite Loader Pump
- Bleeder valve
- Zinc plated finish
- Gun outlet ¼" NPTF



6243-J3

6243-J3E

6679-J3

6679-J3E

Product #	Pressure	Delivery	Cylinder Capacity	Included Items
6243-J3	10,000 psi <i>(690 bar)</i>	1 oz <i>(28 g) /</i> 20 strokes	24 oz <i>(680 g)</i>	Check valve and loader fitting
6243-J3E	10,000 psi <i>(690 bar)</i>	1 oz <i>(28 g) /</i> 20 strokes	24 oz <i>(680 g)</i>	Rigid extension and coupler, loader fitting
6679-J3	5,000 psi <i>(345 bar)</i>	1 oz <i>(28 g) /</i> 10 strokes	24 oz <i>(680 g)</i>	Check valve and loader fitting
6679-J3E	5,000 psi <i>(345 bar)</i>	1 oz <i>(28 g) /</i> 10 strokes	24 oz (680 g)	Rigid extension and coupler, loader fitting

## **GREASE GUNS**



## **HIGH PRESSURE SERIES**

Alemite High Pressure Series Grease Guns will develop up to 15,000 psi pressure, and are designed to perform in harsh environments. In addition to grease, they are suitable to dispense sealants and other similar fluids. All steel construction ensures long life and reliability.

### **High Pressure Guns**

FEATURES:

- Develops up to 15,000 psi (1030 bar) pressure
- Cast iron head for durability
- Dispense very viscous lubricants
- Extra long solid lever for maximum leverage
- Fast loading through loader fitting using Alemite Loader Pump
- Bleeder valve
- Zinc plated
- Gun outlet ¼"NPTF
- Available with gauge to allow monitoring of output pressure
- Compatible with J & K size stick lubricants



6268-2

325540-1

325540-2

Product #	Description	Pressure	Delivery	Cylinder Capacity	Included Items
6268-2	Lever Gun, High Pressure	15,000 psi <i>(1030 bar)</i>	1 oz <i>(28 g)</i> /24 strokes	12 oz <i>(340 g)</i>	-
325540-1	Lever Gun, High Pressure with Hose Assembly and Gauge	15,000 psi <i>(1030 bar)</i>	1 oz <i>(28 g)</i> /24 strokes	12 oz (340 g)	Carrying strap, relief valve, giant button head coupler, 2 swivels (B52750, B52752), high pressure "T", gauge hose assembly and adapter
325540-2	Lever Gun, High Pressure with Hose Assembly and Gauge	15,000 psi <i>(1030 bar)</i>	1 oz ( <i>28 g)</i> /24 strokes	12 oz (340 g)	Carrying strap, Saf-T-Vent coupling, 2 swivels (B52750, B52752), high pressure "T", gauge hose assembly and adapter



## **GREASE GUNS**

## **SPECIALTY SERIES**

Alemite Specialty Series Grease Guns provide an array of guns meeting unique requirements for special applications, building on Alemite's 90 years of leadership in grease gun design.

## **Pneumatic Guns**

The Alemite Pneumatic Grease Gun offers simple, trouble free air operation with a trigger mechanism to dispense grease.

FEATURES:

- Develops up to 6,000 psi (413 bar) pressure
- Delivers 1 ounce (28 grams) per 7 cycles
- 3 way loading cartridge, suction, or fast refill from Alemite Loader Pump
- Intermittent/semi-automatic operation
- Rigid extension and coupler included



Product #	Description	Pressure	Delivery	Cylinder Capacity	Included Items
F100	Pneumatic (No Count Flow)	6,000 psi <i>(413 bar)</i>	1 oz <i>(28 g) /</i> 7 cycles	16 oz <i>(454 g)</i>	Rigid Extension and Coupler

Maximum inlet pressure of 100 psi (6.9 bar).

### **Screw Type Guns**

The original Alemite grease gun, designed for most types of pressure gun lubricants. Turning the screw handle dispenses a controlled amount of lubricant.

#### FEATURES:

- 8 ounce (227 grams) capacity
- Gun outlet 1/8" NPTF
- Requires Alemite flexible extension with coupler (B6703-A)

Product #	Description	Cylinder Capacity
C600	Screw Type Compressor Gun	8 oz (227 g)



## **Suction Guns**

The Alemite Suction Gun is used for draining non-corrosive lubricants.

- 16 ounce (454 grams) capacity
- 12" (30 cm) flexible vinyl hose included

Product #	Description	Cylinder Capacity	Included Items
F105	Suction Gun	16 oz <i>(454 g)</i>	12" (30 cm) Flexible Vinyl Hose



## **GREASE GUNS**

## **SPECIALTY SERIES**



Alemite's Heavy Duty Lever Oil Gun is specially designed for use with oil. The gun may be used to lubricate bearings, or to pre-charge hydraulic cylinders. Load the gun by pouring oil directly into the cylinder.

- Develops up to 1,800 psi (124 bar) pressure
- Delivers 1 ounce (28 grams) per 7 strokes
- Large, 26 ounce (737 grams) capacity
- Buna-N seals are compatible with most oils
- Rigid extension and coupler included



Product #	Description	Pressure	Delivery	Cylinder Capacity	Included Items
4035	Lever Oil Gun	1,800 psi <i>(124 bar)</i>	1 oz <i>(28 g) /</i> 7 strokes	26 oz <i>(737 g)</i>	Rigid extension and coupler





## **GREASE GUNS**

## **STANDARD DUTY SERIES**

Alemite Standard Duty Series Grease Guns are available in lever or pistol style, and are designed for most low and medium pressure applications.

## **Standard Lever Guns**

FEATURES:

- Develops up to 4,500 psi (310 bar) (model F101) or 8,000 psi (551 bar) (model F106) pressure
- Rigid extension and coupler included





Product #	Description	Pressure	Cylinder Capacity	Included Items
F101	Lever Gun	4,300 psi <i>(296 bar)</i>	14 oz <i>(397 g)</i>	Rigid extension and coupler
F106	Lever Gun	6,000 psi <i>(413 bar)</i>	14 oz <i>(397 g)</i>	Rigid extension and coupler

### **Standard Pistol Grip Guns**

- Develops up to 4,500 psi (310 bar) (model F103) or 2,900 psi (200 bar) (model F104) pressure
- 2 way loading cartridge or suction
- Includes rigid extension and coupler
- Mini Pistol Grease Gun (model F104) uses 3 ounce cartridges (B408, 3-pack) and is small enough to fit easily into a tool box or storage compartment



Product #	Description	Pressure	Cylinder Capacity	Included Items
F103	Pistol Gun	4,500 psi <i>(296 bar)</i>	14 oz <i>(397 g)</i>	Rigid extension and coupler
F104	Pistol Gun, Mini	2,900 psi <i>(200 bar)</i>	3 oz (85 g)	3 oz (85 g) grease cartridge, rigid extension and coupler

## **GREASE GUNS**



## **GREASE GUN ACCESSORIES**

Alemite offers a large selection of high quality accessories to ensure durable, reliable performance.

## **Rigid Extensions**

FEATURES:

- Easy to use triple jaw hydraulic coupler ends for a superior seal
- Designed to allow wide 25° leak proof sealing angle
- Ends are 1/8" NPTF(m)

Product #	Length	Coupler	Extension	Use with Gun Model
6279	21" <i>(53 cm)</i>	6304-B	-	All
B6638	6-3/4" <i>(17 cm)</i>	6304-B	53986	All
B6638-A	6-5/8" (17 cm)	308730	53986	AII
6638-B	12-1/8" <i>(31 cm)</i>	308730	-	All
54269	8" (20 cm)	6304-B	-	6243-J3, 6679-J3
339570	6.56" (17 cm)	308730	-	Pistol Grip Guns



### **Extension Hoses**

#### FEATURES:

- <sup>1</sup>/<sub>8</sub>" NPTF(m) ends
- 12,000 psi (827 bar) burst pressure

Product #	Length	Working Pressure	Hose Type	Hose End
B337595-A1	12" <i>(30 cm)</i>	6,000 psi <i>(413 bar)</i>	Thermoplastic	1/8" NPTF(m)
B337595-B1	18" <i>(45 cm)</i>	6,000 psi <i>(413 bar)</i>	Thermoplastic	1/8" NPTF(m)
B317850-1	12" <i>(30 cm)</i>	4,800 psi (330 bar)	Elastomeric	1/8" NPTF(m)
317850-1F	18" <i>(45 cm)</i>	4,800 psi <i>(330 bar)</i>	Elastomeric	1/8" NPTF(m)
317850-2	24" <i>(60 cm)</i>	4,800 psi <i>(330 bar)</i>	Elastomeric	1/8" NPTF(m)
317850-3	36" <i>(90 cm)</i>	4,800 psi <i>(330 bar)</i>	Elastomeric	1/8" NPTF(m)



## WARNING

For use with hand-operated manual grease guns only. The pressure rating on these hose assemblies applies when used with hand-operated grease pumping equipment ONLY, such as manual grease guns or bucket pumps. DO NOT use with power-operated equipment. Rupture of the hose can result in serious injury such as fluid injection into the flesh. For powered equipment, refer to adapters and swivel devices, which can be safely used where rapid pressure rises are encountered.



## **GREASE GUN ACCESSORIES**

## **Hose Assemblies for Hydraulic Fittings**

Product #	Length	Coupler	Hose	Working Pressure	Hose End
B6703-A	12" <i>(30 cm)</i>	308730	317850-1	4,800 psi <i>(330 bar)</i>	1/8" NPTF(m)
6703-B	18" <i>(45 cm)</i>	308730	317850-1F	4,800 psi <i>(330 bar)</i>	1/8" NPTF(m)
B6652-A	12" <i>(30 cm)</i>	6304-B	317850-1	4,800 psi <i>(330 bar)</i>	1/8" NPTF(m)
6654-A	18" <i>(45 cm)</i>	6304-B	317850-1F	4,800 psi <i>(330 bar)</i>	1/8" NPTF(m)



## **Hose Assemblies for Standard Button Head Fittings**

Product #	Length	Coupler	Swivel		Working Pressure	Hose End
7089	12" <i>(30 cm)</i>	42030-A	301980	317850-1	4,800 psi <i>(330 bar)</i>	1/8" NPTF(m)



### **Hose Assemblies for Giant Button Head Fittings**

Product #	Length	Coupler	Swivel		Working Pressure	Hose End
6704-A	12" <i>(30 cm)</i>	304300-A	301980	317850-1	4,800 psi <i>(330 bar)</i>	1/8" NPTF(m)
6704-B	18" <i>(45 cm)</i>	304300-A	301980	317850-1F	4,800 psi ( <i>330 bar</i> )	1/8" NPTF(m)

### WARNING


For use with hand operated grease guns only.

## **GREASE GUNS**



## **GREASE GUN ACCESSORIES**

## Adapters, Extensions and Injector Needles



Product #	Description
6800	Lever-Action Coupler
B6278	Swivel Adapter, 10,000 psi (690 bar) working pressure
6248-1	Flexible Extension Adapter, 11.5" (29 cm) 1,000 psi (69 bar) working pressure
B6239	Hydraulic Push Type Adapter
B6238	90° Angle Adapter
B203	90° Angle Adapter
B201	Narrow Needle Nose Adapter, 1.5" (38 mm) Length
B6783	Needle Nose Adapter
B205	360° Adapter, 7,000 psi (482 bar) working pressure, 8 positions
6778	Rigid/Flexible Extension, 13.5" (34 cm), 5,000 psi (344 bar) working pressure
B336770	16 gauge x 1.5" (38 mm) needle
B200	18 gauge x 1.5" (38 mm) needle

## **GREASE GUN ACCESSORIES**

### Lever-Action Coupler (6800)

Suitable for use in vehicle service applications, as well as agriculture, construction and general industry.

FFATURES:

- Sturdy, all-steel construction with spring-steel jaws
- Easy on/off action and superior sealing
- Coupler remains attached without holding it in place
- Less grease use and waste to reduce lubricant costs
- Durable, nylon protective sleeve prevents hose wear

### Loader Fitting for standard weight lubricants (B306740)

- For use with light to medium weight lubricants
- Fit grease guns with <sup>1</sup>/<sub>8</sub>" NPTF(f) port in head remove plug and install

### Loader Fitting for heavyweight lubricants (B322610)

Includes large ball check passage

 For installation on loader pumps • Use with loader fittings B306740

• Fit grease guns with 1/8" NPTF(f) port in head – remove plug and install

## Mini Grease Cartridges (B408)

- 3 ounce (85 grams) size
- Use with F104 Mini Pistol Grip Grease Gun
- 3 cartridges per package

## Grease Gun Holder (F331035)

**Coupler (306741)** 

and B322610

• <sup>3</sup>/<sub>8</sub>" NPTF(m) thread

• For wall mounting Alemite Professional Series and Standard Series Grease Guns





306741

















## **GREASE GUN ACCESSORIES**

## **Couplers - Hydraulic**

Alemite Hydraulic Couplers provide quick, positive and leakproof connection with hydraulic fittings.

Product #	Thread	Туре	Length	Pressure	Other Features
6304-B	1/8" NPTF(f)	Standard	_	10,000 psi <i>(690 bar)</i>	Metal Seal
6304-C	1/8" NPTF(f)	Standard	-	10,000 psi <i>(690 bar)</i>	Metal Seal; built-in check valve
308730	1/8" NPTF(f)	Narrow	_	10,000 psi <i>(690 bar)</i>	Rubber Seal
308730-A	1/8" NPTF(f)	Narrow	—	10,000 psi <i>(690 bar)</i>	Rubber Seal; built-in check valve
B330070	1/8" NPTF(f)	Narrow	_	10,000 psi <i>(690 bar)</i>	Metal Seal; blister packed
B154	1/8" NPTF(f)	Narrow	-	10,000 psi <i>(690 bar)</i>	Rubber Seal & 4 Jaw design
322120	1/8" NPTF(f)	Narrow	-	10,000 psi <i>(690 bar)</i>	Rubber Seal; 90°
6509-D	1/8" NPTF(f)	Standard 360° Swivel	3-1/2"	10,000 psi <i>(690 bar)</i>	Metal Seal
6509-Е	1/8" NPTF(f)	Narrow 360° Swivel	4"	10,000 psi <i>(690 bar)</i>	Rubber Seal

6304-B



## **Couplers - Button Head**

Product #	Thread	Туре	Pressure	Other Features
42030	7/16"-27 NS-2(f)	Standard Pull-On	10,000 psi <i>(690 bar)</i>	-
42030-A	1/8" NPTF(f)	Standard Pull-On	10,000 psi <i>(690 bar)</i>	7/16 - 27 x 1/8" NPT(f) Threaded adapter (305859); Gasket (50679)
42031-A	1/8" NPTF(f)	Standard Push-On	10,000 psi <i>(690 bar)</i>	7/16 - 27(m) x 1/8" NPT(f) Threaded adapter (305859); Gasket (50679)
304300	7/16"-27 NS-2(f)	Giant Pull-On	15,000 psi <i>(1030 bar)</i>	-
304300-A	1/8" NPTF(f)	Giant Pull-On	15,000 psi <i>(1030 bar)</i>	7/16 - 27 x 1/8" NPT(f) Threaded adapter (305859)
319702	1/4" PTF SAE Short(f)	Giant Pull-On	15,000 psi <i>(1030 bar)</i>	-
304301	7/16"-27 NS-2(f)	Giant Push-On	15,000 psi <i>(1030 bar)</i>	-



42030



304301

## Couplers - Pin Type

Product #	Thread	Туре	Pressure
VB942	1/8" NPTF(f) without wing	Pin	10,000 psi <i>(690 bar)</i>
50491	1/8" NPTF(m) with wing	Pin	10,000 psi <i>(690 bar)</i>
51185	1/8" NPTF(f) with wing	Pin	10,000 psi <i>(690 bar)</i>





Couplers - Flush Type Nozzle

Product #	Thread	Туре	Pressure
314150	1/8" NPTF(f)	Midget	10,000 psi <i>(690 bar)</i>
Z737	1/8" NPTF(f)	Standard	10,000 psi <i>(690 bar)</i>

## **Couplers** - Kits

Product #	Description		
398727	Standard Button Head Coupler Kit		
398726	Giant Button Head Coupler Kit		









- ► Oil Pumps
- ▶ Grease Pumps
- Manual Pumps
- Chemical & Material Handling Pumps
- Diaphragm Pumps
- Electric Pumps
- Pump/Reel/Meter Package
- Pump Accessories

Alemite offers a selection of pumps to meet your fluid handling and dispensing needs. Each pump is designed to deliver reliable, consistent performance to keep your operation running smoothly.

## PUMPS

## **OIL PUMPS**

Alemite Oil Pumps are ideal for applications where fluids are piped to multiple outlets. Combined with Alemite Hose Reels, Dispensing Valves and Meters, Alemite Oil Pumps deliver motor oils, gear oils, cutting oils, hydraulic oils, machine coolants, automatic transmission fluids and a wide range of petroleum based fluids from tanks, drums, totes and pails. Alemite Oil Pumps can be used for bulk transfer or direct delivery from the original container.

## **Pneumatic RAM - Stationary**

Alemite Stationary RAM Pumps deliver fast, quiet and efficient operation, and are rugged enough to handle challenging oil applications. RAM pumps are durable, and can operate at rates up to 20 gallons (75 liters) per minute.

#### FEATURES:

- Handles fluids up to SAE 140
- Meets OSHA noise requirements 85 dB
- 3" (76 m) diameter air motor
- Will mount to 1-1/2 in. (38 mm) suction pipe from remote tank 1 in. (25 mm) for model 9970
- Recommended for piped installations of short to moderate length
- Easy serviceability
- 1/4" (6 mm) air inlet



Product #	Drum Size	Material Inlet	Material Outlet	Pump Ratio	Delivery (per minute)	Bung Adapter	Weight
9916-A1	Stub	1-1/2" NPTF(f)	1/2" NPTF(f)	1:1	16 gallon <i>(60 liter)</i>	Integral	17 lb ( <i>7 kg</i> )
9918-A	Stub	1-1/2" NPTF(f)	1/2" NPTF(f)	3:1	9 gallon <i>(34 liter)</i>	Integral	17 lb ( <i>7 kg</i> )
9920	_	1" NPTF(f)	1" NPTF(f)	1:1	20 gallon (75 liter)	No	18 lb <i>(8 kg)</i>
9960	16 gallon	1-1/2" NPTF(f)	1/2" NPTF(f)	5:1	7 gallon (26 liter)	326750-B1	18 lb <i>(8 kg)</i>
9960-A (1) (2)	16 gallon	1-1/2" NPTF(f)	1/2" NPTF(f)	5:1	7 gallon (26 liter)	No	17 lb ( <i>7 kg</i> )
9968	Stub	1-1/2" NPTF(f)	1/2" NPTF(f)	5:1	7 gallon (26 liter)	326750-B1	14 lb <i>(6 kg)</i>
9968-A	Stub	1-1/2" NPTF(f)	1/2" NPTF(f)	5:1	7 gallon (26 liter)	No	17 lb ( <i>7 kg)</i>
<b>9969-B</b> <sup>(2)</sup>	55 gallon	1-1/2" NPTF(f)	1/2" NPTF(f)	5:1	7 gallon (26 liter)	326750-B1	18 lb <i>(8 kg)</i>
9970	Stub	1" NPTF(f)	3/8" NPTF(f)	10:1	3.5 gallon (13 liter)	326750-E1	11 lb <i>(5 kg)</i>

<sup>(1)</sup> Includes drum cover

<sup>(2)</sup> Includes downtube



### **OIL PUMPS**

ALEMITE

### Pneumatic RAM - Portable

Alemite's Portable RAM Pump provides fast, quiet and efficient operation, and is recommended for use with gear oils.

#### FEATURES:

- 4 gallons (15 liters) per minute delivery
- SAE 140 gear oil, 150 psi (10 bar)
- Meets OSHA noise requirements 85 dB
- 3" (76 m) diameter air motor
- Built in control valve holster, to keep hose and handle safely off of floor
- Steel dolly with durable casters
- Dispensing valve (included) designed for hard to reach areas, such as vehicle rear axles
- Easy serviceability
- ¼" air inlet

#### INCLUDES:

- Drum cover (338145)
- Control valve (7492)
- 5.5 ft (1.5 m) material hose (317813-5F)
- In line electronic meter (3679)
- Steel dolly (316315-5)

Product #	Air Inlet	Drum Size	Pump Ratio	Delivery (per minute)	Bare Pump	Weight
9961-1	1/4" NPTF(f)	16 gallon /120 lb	5:1	4 gallon (15 liter)	9968-A	40 lb <i>(18 kg)</i>





# OIL PUMPS

# **Pneumatic - Standard Duty**

Alemite H-Pumps are designed for medium pressure industrial applications, featuring exceptional reliability and service life.

#### FEATURES:

- 2-<sup>7</sup>/16" (62 mm) diameter air motor
- Handles 10, 20 and 30W oils
- Will mount to 1 <sup>1</sup>/<sub>2</sub>" (38 mm) suction tube from remote tank
- Double toggle air valve trip mechanism prevents binding or stalling
- Corrosion resistant chrome finish on piston rods reduces packing wear
- Center flow, micro-lapped high pressure air valve provides very long life
- Self aligning, heavy acme threads provide safely locked linkage
- Requires appropriate downtube

#### 343086 PACKAGE INCLUDES:

- 4:1 ratio pump (8568-A4)
- 16 gallons (60 liters) cover (338977)
- Drum dolly (316315-5)
- 7 ft (2 m) material hose (317813-7)
- Electronic meter (3673)
- Filter/Regulator (7936)

Product #	Drum Size	Material Inlet	Material Outlet	Pump Ratio	Delivery	Bung Adapter	Weight
8568-A4	Stub	1-1/2" NPTF(f)	3/8" NPTF(f)	4:1	3 gpm	326750	14 lb <i>(6 kg)</i>





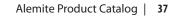
# **OIL PUMPS**

FEATURES:

- 4<sup>1</sup>/<sub>4</sub>" 6" (108 mm 152 mm) diameter air motor
- Recommended for pumping distances over 100 feet (30.5 m)
- Includes air connector and quick detach air coupler
- Requires bung adapter, cover and muffler (not included, refer to table below) ٠
- Requires appropriate downtube
- <sup>3</sup>/<sub>4</sub>" (19 mm) air inlet and outlet

Product #	Drum Size	Material Inlet	Material Outlet	Pump Ratio	Delivery	Cover	Bung Adapter	Muffler	Weight
7783-A4	55 gallon (208 liter)	_	1/2" NPTF(f)	6:1	10 gpm	323847-4	326750-B1	324170	55 lb <i>(25 kg)</i>
7783-C4	Stub	1-1/2" NPTF(f)	1/2" NPTF(f)	6:1	10 gpm	Varies with drum size <sup>(1)</sup>	326750-B1	324170	45 lb <i>(20 kg)</i>
7793-A1	55 gallon (208 liter)	-	1/2" NPTF(f)	12:1	6.5 gpm	323847-4	326750-B1	324170	75 lb <i>(34 kg)</i>
7793-C	Stub	1-1/2" NPTF(f)	1/2" NPTF(f)	12:1	6.5 gpm	Varies with drum size <sup>(1)</sup>	326750-B1	324170	65 lb <i>(29 kg)</i>

<sup>(1)</sup>See page 59 for Cover information.





7783-A4

**SECTION THREE** 





# **GREASE PUMPS**

Alemite Grease Pumps are designed to handle a wide range of applications, fluid viscosities and system pressures. Combined with Alemite Hose Reels, Dispensing Valves and Meters, Alemite Grease Pumps deliver lubricant from tanks, drums, totes and pails.

### **Pneumatic RAM - Stationary**

Alemite Stationary RAM Pumps deliver fast, quiet and efficient operation. Capable of delivery up to 4.5 pounds (2.04 kg) per minute, RAM double acting grease pumps reduce line pulsation and allow lower operating pressure. They are designed for piped installations of moderate length.

- 3" (76 mm) diameter air motor
- Recommended for piped installations up to 150 feet (45.5 m)
- Meets OSHA noise requirements 85 dB
- Easy 360° adjustment of material outlet and air inlet
- May be used with or without lubricator
- Easy access air motor and spool without removing downtube
- Flexible follower for straight or tapered containers
- Easy serviceability
- Air Inlet: 1/4" NPTF(f)



Product #	Drum Size	Material Outlet	Pump Ratio	Delivery (per minute)	Follower	Cover	Weight
9940	120 lb	3/8" NPTF(f)	70:1	3.25 lb (1.47 kg)	338802	338371	28 lb ( <i>12 kg</i> )
9949	400 lb	3/8" NPTF(f)	70:1	3.25 lb <i>(1.47 kg)</i>	338911	338163	32 lb ( <i>14 kg</i> )
9950-1	120 lb	3/8" NPTF(f)	50:1	4.5 lb <i>(2.04 kg)</i>	338802	338371	19 lb <i>(8 kg)</i>
9950-A1	120 lb	3/8" NPTF(f)	50:1	4.5 lb (2.04 kg)	338802 (included)	338371 (included)	32 lb <i>(14 kg)</i>
9979	400 lb	3/8" NPTF(f)	50:1	4.5 lb <i>(2.04 kg)</i>	338911	338163	25 lb <i>(11 kg)</i>
9979-A	400 lb	3/8" NPTF(f)	50:1	4.5 lb (2.04 kg)	338911 (included)	338163 (included)	49 lb <i>(22 kg)</i>
9950-C1	44 lb	3/8" NPTF(f)	50:1	4.5 lb <i>(2.04 kg)</i>	338992	338982	18 lb <i>(8 kg)</i>
9950-1	110 lb	3/8" NPTF(f)	50:1	4.5 lb <i>(2.04 kg)</i>	338802	338371	19 lb <i>(8 kg)</i>
9950-D1	396 lb	3/8" NPTF(f)	50:1	4.5 lb <i>(2.04 kg)</i>	338911	338984	23 lb ( <i>10 kg</i> )
9930	Bulk	3/8" NPTF(f)	50:1	4.5 lb (2.04 kg)	Not required	Not required	16 lb <i>(7 kg)</i>

# **GREASE PUMPS**

# Pneumatic RAM - Portable

Alemite's Portable RAM Pump provides fast, quiet and efficient operation. Many models come equipped with accessories required for quick, easy installation and set up.

FEATURES:

- 3" (76 mm) diameter air motor
- Meets OSHA noise requirements 85 dB
- Flexible follower for straight or tapered containers
- 1/4" (6 mm) air inlet
- Easy serviceability



Product #	Drum Size	Material Outlet	Pump Ratio	Delivery (per minute)	Follower	Cover	Bare Pump	Dolly	Weight
9911-A1 <sup>(1)</sup>	35 lb / 70 lb Bulk	3/8" NPTF(f)	50:1	4.5 lb (2.04 kg)	337665 <sup>(2)</sup> / 338802 <sup>(2)</sup>	323496-A4	9911-R1	393629	68 lb ( <i>31 kg)</i>
<b>9911-J</b> <sup>(1)</sup>	35 lb	3/8" NPTF(f)	50:1	4.5 lb (2.04 kg)	337665	338166	9911-1	-	29 lb ( <i>13 kg</i> )
9911-H1 <sup>(1)</sup>	35 lb	3/8" NPTF(f)	50:1	4.5 lb (2.04 kg)	337665	338166	9911-1	-	25 lb <i>(11 kg)</i>
9911-Z1 <sup>(1)</sup>	35 lb	3/8" NPTF(f)	50:1	4.5 lb (2.04 kg)	337665	338166	9911-1	338958	50 lb <i>(23 kg)</i>
9941	120 lb	3/8" NPTF(f)	70:1	3.25 lb <i>(1.47 kg)</i>	338802	338371	9940	316315-5	54 lb <i>(24 kg)</i>
<b>9951-1</b> <sup>(1)</sup>	120 lb	3/8" NPTF(f)	50:1	4.5 lb (2.04 kg)	338802	338371	9950-1	316315-5	50 lb (23 kg)
9951-S1 <sup>(1)</sup>	120 lb	3/8" NPTF(f)	50:1	4.5 lb (2.04 kg)	338802	338371	9950-1	-	37 lb <i>(17 kg)</i>
9951-T1 <sup>(1)</sup>	120 lb	3/8" NPTF(f)	50:1	4.5 lb (2.04 kg)	338802	338371	9950-1	338958	57 lb <i>(26 kg)</i>
9911-HB1 <sup>(1)</sup>	44 lb	3/8" NPTF(f)	50:1	4.5 lb (2.04 kg)	338992	338982	-	338958 <sup>(3)</sup>	50 lb <i>(23 kg)</i>
9911-HC1 <sup>(1)</sup>	110 lb	3/8" NPTF(f)	50:1	4.5 lb (2.04 kg)	338993	338983	-	338958 <sup>(3)</sup>	50 lb (23 kg)
9911-C1	35 lb	3/8" NPTF(f)	50:1	4.5 lb (2.04 kg)	337665	338166 (included)	9911-1	-	21 lb <i>(10 kg)</i>

<sup>(1)</sup>Includes control valve (6320-3), 7 ft material hose (317875-7) and Z swivel (52752)

<sup>(2)</sup>Must be purchased separately

<sup>(3)</sup>338958 dolly not included





# GREASE PUMPS

# **Pneumatic Standard Duty - Stationary**

Alemite H Pumps are designed for intermittent use in medium or high pressure industrial applications. Double acting H Pumps handle lightweight and fibrous lubricants.

#### FEATURES:

- Positive priming handles light to heavy grease
- 2-1/16 (62 mm) (50:1) 3" (76 mm) (70:1) diameter air motor
- Double toggle air valve prevents binding or stalling
- Corrosion resistant piston rod finish reduces packing wear
- Micro-lapped air valve provides very long life
- Flexible follower for straight or tapered containers
- Self aligning, heavy acme threads secure the linkage
- Recommended for moderate length pipe installations
- 1/4" (6 mm) air inlet
- Delivery in table based on NLGI #2 at 77 °F (25 °C), 150 psi (10 bar)

# INCLUDED ITEMS - 8540 SERIES:

- Pressurtrol (319800-1), limits air supply to pump when pressure reaches 7500 PSI (516 bar)
- Models 8549-B1 and 8559-B include Air Connector, Quick Detach Air Coupler and Bung Adapter

# 343084 PACKAGE INCLUDES:

• 120 lb (54 kg) (54 kg) Drum Dolly (316315-5)

Product #	Material Outlet	Pump Ratio	Delivery (per minute)	Follower <sup>(1)</sup>	Container Size <sup>(1)</sup>	Cover <sup>(1)</sup>	Bare Pump <sup>(1)</sup>	Weight
8549-C	3/8" NPTF(f)	70:1	1.8 lb <i>(0.8 kg)</i>	338911	400 lb	318040-4	331378-B1	35 lb <i>(15.9 kg)</i>
8549-B1	3/8" NPTF(f)	70:1	1.8 lb <i>(0.8 kg)</i>	338911	400 lb	318040-4	331378-B1	35 lb <i>(15.9 kg)</i>
8540-B	3/8" NPTF(f)	70:1	1.8 lb <i>(0.8 kg)</i>	338802	120 lb	338371	331378-A1	32 lb <i>(14.5 kg)</i>
8540-A1	3/8" NPTF(f)	70:1	1.8 lb <i>(0.8 kg)</i>	338802 (included)	120 lb	338371 (included)	331378-A1	35 lb <i>(15.9 kg)</i>
331378-E1	3/8" NPTF(f)	70:1	1.8 lb <i>(0.8 kg)</i>	338991	27.5 lb	338981	_	29 lb (13.2 kg)
331378-F1	3/8" NPTF(f)	70:1	1.8 lb <i>(0.8 kg)</i>	338991	27.5 lb	338981	-	30 lb <i>(13.6 kg)</i>
331378-H1	3/8" NPTF(f)	70:1	1.8 lb <i>(0.8 kg)</i>	338992	44 lb	338982	-	31 lb <i>(14.1 kg)</i>
8559-B	3/8" NPTF(f)	50:1	2.5 lb <i>(1 kg)</i>	338911	400 lb	318040-4	331380-B5	35 lb <i>(15.9 kg)</i>
8550-A1	3/8" NPTF(f)	50:1	2.5 lb <i>(1 kg)</i>	338802 (included)	120 lb	338371 (included)	331380-A5	35 lb <i>(15.9 kg)</i>
331380-E1	3/8" NPTF(f)	50:1	2.5 lb <i>(1 kg)</i>	338991	27.5 lb	338981	-	30 lb <i>(13.6 kg)</i>
331380-M1	3/8" NPTF(f)	50:1	2.5 lb <i>(1 kg)</i>	338992	44 lb	338982	-	31 lb <i>(14.1 kg)</i>
343084	3/8" NPTF(f)	50:1	2.5 lb <i>(1 kg)</i>	338802 (included)	120 lb	338371	331380-A5	54 lb <i>(24.5 kg)</i>
343085	3/8" NPTF(f)	50:1	2.5 lb <i>(1 kg)</i>	338911 (included)	400 lb	318040-4	331380-B5	48 lb <i>(21.7 kg)</i>

 $\ensuremath{^{(1)}}\xspace$  Optional/recommended accessories not included with pump unless noted









# **GREASE PUMPS**

# **Pneumatic Standard Duty - Portable**

Alemite Portable H Pumps are designed for intermittent use in medium or high pressure industrial applications, providing easy portability. Double acting H Pumps handle lightweight and fibrous lubricants.

- 1/4" NPSI air inlet
- Versatile, durable pump which will deliver a range of light to heavy fluids



Product #	Material Outlet	Pump Ratio	Delivery (per minute)	Follower	Container Size	Cover	Weight
8541-5	3/8" NPTF(f)	70:1	1.8 lb <i>(0.8 kg)</i>	338802 (included)	120 lb	338371	57 lb (25.8 kg)
8553-2	3/8" NPTF(f)	26:1	0.75 gallon <i>(2.8 liter)</i>	-	35 lb	338166	41 lb <i>(18.5 kg)</i>



# **GREASE PUMPS**

# **Pneumatic Industrial**

Alemite Industrial Pumps deliver viscous fluids and lubricants up to NLGI #3. These reliable continuous duty pumps maintain pressure over long distances.

#### FEATURES:

- 4-1/4" (108 mm) standard air motor 6" (152 mm) air motor for 7795-A5, 7795-B5, 7736
- 7784-A4 is designed for heavy gear oil and lubricants up to NLGI #1
- Tote tank pumps designed for horizontal mounting
- Recommended for pumping distances over 100 feet (30.5 m)
- <sup>3</sup>/<sub>4</sub>" NPTF air inlet

#### INCLUDES:

- Air Connector
- Quick Detach Air Coupler
- Tote tank pumps include male 3" (76 mm) Cam Lock Adapter for mounting pump to bulk grease container

#### **RECOMMENDED ACCESSORIES:**

- Bung Adapter (326750-B1)
- Air Hose (317811-5)

Product #	Drum Size	Material Outlet	Pump Ratio	Delivery (per minute)	Follower	Cover	Operating Pressure	Muffler	Material Hose	Weight
7784-A4	400 lb	1/2" NPTF(f)	25:1	32 lb <i>(14.5 kg)</i>	338912	323847-4	200 psi <i>(13.8 bar)</i>	324170	317882-7	69 lb <i>(31 kg)</i>
7785-A5	400 lb	1/2" NPTF(f)	40:1	22 lb ( <i>10 kg</i> )	338912	323847-4	200 psi <i>(13.8 bar)</i>	324170	317882-7	77 lb <i>(35 kg)</i>
7785-B5	120 lb	1/2" NPTF(f)	40:1	22 lb ( <i>10 kg</i> )	338804	323800-4	200 psi <i>(13.8 bar)</i>	324170	317882-7	67 lb <i>(30 kg)</i>
7786-A5	400 lb	1/2" NPTF(f)	75:1	12 lb <i>(5.4 kg)</i>	338912	323847-4	100 psi <i>(6.9 bar)</i>	324170	317882-7	69 lb <i>(31 kg)</i>
7786-C	120 lb	1/2" NPTF(f)	75:1	12 lb <i>(5.4 kg)</i>	338804	323800-4	100 psi <i>(6.9 bar)</i>	324170	317882-7	67 lb <i>(30 kg)</i>
7795-A5	400 lb	1/2" NPTF(f)	80:1	13 lb <i>(5.9 kg)</i>	338912	323847-4	100 psi <i>(6.9 bar)</i>	324170	317882-7	77 lb ( <i>35 kg</i> )
7795-B5	120 lb	1/2" NPTF(f)	80:1	13 lb <i>(5.9 kg)</i>	338804	323800-4	100 psi <i>(6.9 bar)</i>	324170	317882-7	75 lb <i>(34 kg)</i>
7735	Bulk	1/2" NPTF(f)	10:1	73 lb <i>(33 kg)</i>	-	-	100 psi <i>(6.9 bar)</i>	324170	317813-5 +339661	57 lb <i>(26 kg)</i>
7736	Bulk	1¼" NPTF(f)	11:1	86 lb <i>(39 kg)</i>	_	_	100 psi <i>(6.9 bar)</i>	324170	317813-5 +339661	70 lb <i>(32 kg)</i>
7730	Bulk	1/2" NPTF(f)	75:1	12.5 lb <i>(5.6 kg)</i>	-	-	100 psi <i>(6.9 bar)</i>	324170	317876-5	62 lb <i>(28 kg)</i>

Note: Follower, Cover and Muffler sold separately.





# ALEMITE\*

#### **SECTION THREE**



# **GREASE PUMPS**

# **Electric Grease Pump**

Alemite's Electric Grease Pump – "Rockcrusher" – is designed for heavy duty industrial and mining applications, where compressed air or hydraulic service is not available.

FEATURES:

- 115V, 50/60 Hz <sup>3</sup>/<sub>4</sub> HP motor
- 25 ft (7.6 m) 3 wire electric cable
- Recommended for use with 25 ft (7.6 m) of hose or less
- Helix arm assembly provides positive feed for thick lubricants at low pressures
- No follower plate required

#### INCLUDES:

- 10 ft (3 m) Hose
- Z Swivel (B52752)
- Control Valve (6320-3)



Product #	Container Capacity	Maximum Pressure	Delivery (per minute)	Weight
7175-R4	40 lb <i>(18 kg)</i>	5,000 psi <sup>(1)</sup> (344.5 bar)	14 oz ( <i>397 g)</i> NLGI#1 grease, 70 °F ( <i>21 °C</i> )	168 lb <i>(76 kg)</i>

<sup>(1)</sup>Built in switch shuts off motor

# **GREASE PUMPS**

# **Hydraulic**

Hydraulic grease pumps provide cost effective alternative for delivering grease without compressed air. Hydraulic pumps are offered with flow control and centralized lubrication system vent return options.

FEATURES:

- Hydraulic powered
- Compact footprint
- Sturdy, reliable construction
- 600 psi (41 bar) input pressure
- 7500 psi (516 bar) output pressure
- 3500 psi (241 bar) system pressure

Product #	Description/Container Size	Delivery (per minute)	Input Flow (per minute)	Hydraulic Fluid Max Temperature	Weight
8700-A	35 lb, bare pump assemblies	16 oz <i>(453.6 g)</i>	2.5 gallon <i>(9.5 liter)</i>	200 °F (93 °C)	34 lb <i>(15.4 kg)</i>
8700-B	120 lb, bare pump assemblies	16 oz (453.6 g)	2.5 gallon (9.5 liter)	200 °F (93 °C)	36 lb <i>(16.3 kg)</i>
8700-C	400 lb, bare pump assemblies	16 oz <i>(453.6 g)</i>	2.5 gallon <i>(9.5 liter)</i>	200 °F (93 °C)	38 lb <i>(17.2 kg)</i>
8702-A	35 lb, with vent return	16 oz <i>(453.6 g)</i>	2.5 gallon (9.5 liter)	200 °F (93 °C)	34 lb <i>(15.4 kg)</i>
8702-B	120 lb, with vent return	16 oz <i>(453.6 g)</i>	2.5 gallon <i>(9.5 liter)</i>	200 °F (93 °C)	36 lb <i>(16.3 kg)</i>
8702-C	400 lb, with vent return	16 oz (453.6 g)	2.5 gallon <i>(9.5 liter)</i>	200 °F (93 °C)	38 lb <i>(17.2 kg)</i>
8700-A1	35 lb, with cover and follower	16 oz <i>(453.6 g)</i>	2.5 gallon <i>(9.5 liter)</i>	200 °F (93 °C)	37 lb <i>(16.8 kg)</i>
8700-B1	120 lb, with cover and follower	16 oz (453.6 g)	2.5 gallon <i>(9.5 liter)</i>	200 °F (93 °C)	39 lb <i>(17.7 kg)</i>
8700-C1	400 lb, with cover and follower	16 oz (453.6 g)	2.5 gallon <i>(9.5 liter)</i>	200 °F (93 °C)	41 lb <i>(18.6 kg)</i>
8702-A1	35 lb, with vent return, cover and follower	16 oz <i>(453.6 g)</i>	2.5 gallon (9.5 liter)	200 °F (93 °C)	37 lb <i>(16.8 kg)</i>
8702-B1	120 lb, with vent return, cover and follower	16 oz (453.6 g)	2.5 gallon <i>(9.5 liter)</i>	200 °F (93 °C)	39 lb <i>(17.7 kg)</i>
8702-C1	400 lb, with vent return, cover and follower	16 oz <i>(453.6 g)</i>	2.5 gallon <i>(9.5 liter)</i>	200 °F (93 °C)	41 lb <i>(18.6 kg)</i>
340992	35 lb, with control manifold	16 oz <i>(453.6 g)</i>	2.5 gallon <i>(9.5 liter)</i>	200 °F (93 °C)	46 lb <i>(20.8 kg)</i>
340993	120 lb, with control manifold	16 oz (453.6 g)	2.5 gallon (9.5 liter)	200 °F (93 °C)	48 lb <i>(21.7 kg)</i>
340994	400 lb, with control manifold	16 oz (453.6 g)	2.5 gallon <i>(9.5 liter)</i>	200 °F (93 °C)	50 lb (22.7 kg)
340997	35 lb, with vent return and control manifold	16 oz (453.6 g)	2.5 gallon <i>(9.5 liter)</i>	200 °F (93 °C)	46 lb <i>(20.8 kg)</i>
340998	120 lb, with vent return and control manifold	16 oz <i>(453.6 g)</i>	2.5 gallon <i>(9.5 liter)</i>	200 °F (93 °C)	48 lb <i>(21.7 kg)</i>
340999	400 lb, with vent return and control manifold	16 oz (453.6 g)	2.5 gallon <i>(9.5 liter)</i>	200 °F (93 °C)	50 lb <i>(22.7 kg)</i>
340989	Control Manifold	_	-	-	10 lb <i>(4.5 kg)</i>
340558	Vent Valve	-	-	-	5 lb <i>(2.3 kg)</i>

www.alemite.com







#### **SECTION THREE**



# **PUMPS**

# **MANUAL PUMPS**

Alemite Manual Pumps are simple to operate and require no electricity or compressed air. Alemite offers a variety of models fitting 25 lb (11.3 kg) pails up to 400 lb (181.2 kg) drums.

# **Bucket Pumps**

#### 7181 Series

FEATURES:

- Adjustable lever adapts pump to lubricant type and operating conditions
- Includes 2 check valves one at the bottom located on rod, and a second valve mid-way in the tube for increased volume

**RECOMMENDED ACCESSORIES:** 

- Hose Assembly (317854-5F)
- Portable Cart (6777-5)

# 7149 Series

#### FEATURES:

- Multi-Pressure capability
- Adjustable lever with 3 positions to adapt pump to lubricant type and operating conditions

**RECOMMENDED ACCESSORIES:** 

- Hose Assembly Hydraulic Narrow Fitting (322434)
- Hose Assembly Giant Button Head (6615-G)
- Hose Assembly Standard Button Head (6616-G)
- Portable Cart (6777-5)

# 6713-4

FEATURES:

- High Pressure to deliver oil and grease up to NLGI #3
- Manually operated pressure relief valve relieves pressure without removing connection to lubrication point

**RECOMMENDED ACCESSORIES:** 

- Follower Plate (314898)
- Portable Cart (6777-5)
- Hose Assembly
- Button Head Coupler (319702)
- Swivel (B52750)
- Saf-T-Vent Coupling (310428)



7181-4



6713-4



7149-T



# **MANUAL PUMPS**

# 7531 Series

- Delivers greases up to NLGI #3
- For use with standard or tapered pails
- Mounts directly to original 35 lb (15.9 kg). container



Product #	Description	Materials	Outlet	Capacity	Delivery (per stroke)	Pressure	Included Items	Weight
7181-4	High Volume Bucket Pump	Oil, Grease	3/8" NPTF(f)	3.7 gallon <i>(14 liter)</i>	1 oz (28.3 g)	up to 500 psi (34.5 bar)	Check valves, Container	19 lb <i>(8.6 kg)</i>
7181-K	High Volume Bucket Pump Assembly with Hose and Nozzle	Oil, Grease	3/8" NPTF(f)	3.7 gallon <i>(14 liter)</i>	1 oz (28.3 g)	up to 500 psi (34.5 bar)	Low Pressure Hose (317807-5F) & Nozzle Assembly (306610)	20 lb <i>(9 kg)</i>
7149-4	Multi Pressure Bucket Pump	Oil	3/8" NPTF(f)	5 gallon (19 liter)	1/3 oz (9.4 g)	2,500 - 5,000 psi (172 - 345 bar)	Container	18 lb <i>(8.2 kg)</i>
7149-A4	Multi Pressure Bucket Pump Assembly	Oil	3/8" NPTF(f)	5 gallon (19 liter)	1/3 oz (9.4 g)	2,500 - 5,000 psi (172 - 345 bar)	Hose Assembly (322434), Container	21 lb <i>(9.5 kg)</i>
7149-E4	Multi Pressure Bucket Pump Assembly	Oil	3/8" NPTF(f)	5 gallon <i>(19 liter)</i>	1/3 oz (9.4 g)	2,500 - 5,000 psi (172 - 345 bar)	Hose and Coupler Assembly (6616-G), Buttonhead Fitting (A1188), Plug Button, Container	21 lb (9.5 kg)
7149-T	Multi Pressure Bucket Pump Assembly with Porta-Cart	Oil	3/8" NPTF(f)	5 gallon <i>(19 liter)</i>	1/3 oz (9.4 g)	2,500 - 5,000 psi (172 - 345 bar)	Porta-Cart (6777-5), Container (7149-4)	32 lb <i>(14.5 kg)</i>
6713-4	High Pressure Bucket Pump	Oil, Grease (up to NLGI #3)	1/4" NPTF(f)	30 lb <i>(13.6 kg)</i>	0.0625 oz ( <i>1.8 g</i> )	up to 15,000 psi (1,033.5 bar)	Container	30 lb <i>(13.6 kg)</i>
7531-4	Manual Grease Pump (for use with pails)	Grease (up to NLGI #3)	3/8" NPTF(f)	35 lb (15.9 kg)	0.20 oz <i>(5.7 g)</i>	up to 3,500 psi (241.2 bar)	Carrying Handle, 5 ft Hose and Coupler Assembly (322434), Flexible Follower Plate (337665) for use with standard or tapered pails	35 lb ( <i>15.9 kg</i> )
7531-A4	Manual Grease Pump (for use with pails), metric	Grease (up to NLGI #3)	3/8" NPTF(f)	20 Kg.	0.20 oz <i>(5.7 g)</i>	up to 3,500 psi (241.2 bar)	Carrying Handle, 5 ft Hose and Coupler Assembly (322434), Flexible Follower Plate (337665) for use with standard or tapered pails, Cover (337729)	20 Kg.







# **MANUAL PUMPS**

# Loader Pumps - Grease

Alemite Grease Loader Pumps are used to fill loader fitting equipped grease guns quickly and efficiently. Loader Pumps reduce the chance for contaminants to be introduced into the grease container and lubrication points.

- Pumps for 35 lb (15.9 kg), 120 lb (54.4 kg), and 400 lb (181.2 kg) containers
- Available with or without Cover and Follower Plate



Product #	Description	Drum Size	Delivery	Pressure	Included Items	Weight
7537-4	Volume Delivery Loader Pump	35 lb standard or tapered pail	1 lb <i>(0.43 kg)</i> /6 strokes	500 psi <i>(34.5 bar)</i>	Cover (337729), Flexible Follower (338825), Loader Extension (317219), Loader Coupler (306741)	11 lb <i>(5 kg)</i>
7538-4	Volume Delivery Loader Pump	120 lb	1 lb (0.43 kg) /6 strokes	500 psi <i>(34.5 bar)</i>	Cover (328245-4), Flexible Follower (338803), Loader Extension (317219), Loader Coupler (306741)	19 lb (8.6 kg)
7539-4	Volume Delivery Loader Pump	400 lb	1 lb <i>(0.43 kg)</i> /6 strokes	500 psi <i>(34.5 bar)</i>	Recommended Items (Not Included): Drum Cover (318040-4), Follower Plate (338923), Dolly for 400 lb ( <i>181.2 kg</i> ) container (336899)	25 lb <i>(11.3 kg)</i>
7118-1	Standard Duty Loader Pump	25 lb and 35 lb pails	1 oz <i>(28.3 g)</i> per stroke	500 psi <i>(34.5 bar)</i>	Cover, Flexible Follower, Loader Coupler, Loader Fitting	6 lb <i>(2.7 kg)</i>



# **MANUAL PUMPS**



# **Oil Dispensing Pumps**

- Compatible with oils and gear lubrication
- Attach directly to original container
- 2 lever positions to adjust delivery rate










Product #	Description	Drum Size	Outlet	Delivery (per stroke)	Included Items	Weight
7533-4	Dual Leverage Pump	5 gallon	1/2" NPTF(f)	2.6 oz (73.7 g)	5-1/2 ft (1.7 m) Hose (317809-5F), Curved Nozzle (306610), Pail Cover	14 lb <i>(6 kg)</i>
7534-4	Dual Leverage Pump	16 gallon	1/2" NPTF(f)	2.6 oz (73.7 g)	5-1/2 ft (1.7 m) Hose (317809-5F), Curved Nozzle (306610), Drum Cover	17 lb <i>(8 kg)</i>
7535-4	Dual Leverage Pump	55 gallon	1/2" NPTF(f)	2.6 oz (73.7 g)	5-1/2 ft ( <i>1.7 m</i> ) Hose (317809-5F), Curved Nozzle (306610), 2" NPTF(m) Bung Adapter	14 lb <i>(6 kg)</i>
8570-5	Dual Leverage Pump	16 gallon	1/2" NPTF(f)	2.6 oz (73.7 g)	5-1/2 ft ( <i>1.7 m</i> ) Hose (317809-5F), Curved Nozzle (306610), Drum Cover, In-Line Electronic Meter (3679), Dolly (316315-5)	33 lb <i>(15 kg)</i>
8571-5	Dual Leverage Pump	16 gallon	1/2" NPTF(f)	2.6 oz (73.7 g)	5-1/2 ft ( <i>1.7 m</i> ) Hose (317809-5F), Curved Nozzle (306610), Drum Cover, In-Line Electronic Meter (3679), Filter (321203), Dolly (316315-5)	31 lb <i>(14 kg)</i>
7117-1	Standard Duty Pump	25 - 35 lb pails	1/4" NPTF	2.0 oz (56.7 g)	5 ft ( <i>1.5 m</i> ) Hose, Curved Nozzle, Pail Cover Assembly	6 lb <i>(3 kg)</i>
F7117	Oil Pump	25 - 35 lb pails	1/4" NPTF	2.0 oz (56.7 g)	Same as 7117-1 except in Display Package	6 lb <i>(3 kg)</i>
F403	Hand Pump, Piston	5 gallon	0.47" <i>(12 mm)</i>	2.3 oz (65.2 g)	4 ft (1.2 m) x 1/2" (12.7 mm) Hose, Non-Drip Nozzle	2 lb <i>(1 kg)</i>
F404	Plastic Pump, Siphon	55 gallon	-	7 gpm	4 ft5" <i>(1.3 m)</i> x 5/8" <i>(22 mm)</i> Hose	1 lb <i>(0.5 kg)</i>





# **MANUAL PUMPS**

Alemite Manual Pumps are simple to operate and require no electricity or compressed air. Alemite offers a variety of models fitting 25 lb (11.3 kg) pails up to 400 lb (181.2 kg) drums.

# **Other Manual Pumps**

#### 6796 – Telescoping Barrel Pump

FEATURES:

- Telescoping suction tube fits all containers up to 55 gallon drums
- Floating check valve allows liquids to drain back from pump when not in use



### F401 – Rotary Pump

FEATURES:

• Telescoping tube fits 16 and 55 gallon drums

### F406 – Standard Duty Transfer Pump

FEATURES:

• Handles lubricants, solvents, industrial chemicals, additives and non-corrosive liquids

Product #	Description	Drum Size	Delivery (per stroke)	Fluids	Weight
6796	Professional Duty Transfer Pump	Up to 55 gallon	12 oz <i>(340 g)</i>	Lubricants, solvents, thinners, automotive additives, chemicals, non-corrosive liquids	5 lb (2.3 kg)
F401	Rotary Pump	16 and 55 gallon	8.5 oz <i>(241 g)</i>	Variety of petroleum products	15 lb <i>(6.8 kg)</i>
F406	Transfer Pump	15 to 55 gallon	_	Lubricants, solvents, industrial chemicals, additives and non-corrosive liquids	5.4 lb <i>(2.4 kg)</i>

Not for use with water based media, corrosive fluids, acids, or gasoline.



# **CHEMICAL AND MATERIAL HANDLING PUMPS**

Alemite Chemical and Material Handling pumps provide the capabilities and versatility needed for various applications. They are designed to deliver materials from original or bulk storage containers to the point of application.

# **Light Duty**

Alemite Light Duty Class 1 Pumps are designed to handle fluids (<400 cp) such as diesel fuel and light oils, and are recommended for dispensing applications.

- Quick, efficient transfer of large volume fluids
- Aluminum, stainless steel and nylon construction for compatibility with most fluids, including mild corrosives
- ¼" air inlet
- Includes downtube for 55 gallon drums



Product #	Wetted Materials	Drum Size	Material Outlet	Seal Material	Pump Ratio	Free Flow (per minute)	Cycles	Weight
6799	Carbon Steel, Aluminum, Stainless Steel, Nylon	55 gallon	1"	PTFE and Buna	1/3:1	30 gallon <i>(113 liter)</i>	30 per gallon <i>(6.7 per liter)</i>	22 lb <i>(10 kg)</i>





# CHEMICAL AND MATERIAL HANDLING PUMPS

Alemite Class I and 2 Pumps are designed to handle light to medium fluids (5 to 4,000 cp) such as inks and oils. The double ball downtube ensures positive priming for reliable operation. Recommended for dispensing applications.

# **Light - Medium Duty**

FEATURES:

- Stainless steel and carbon steel models suitable for pumping corrosive liquids
- <sup>1</sup>⁄<sub>4</sub>" air inlet
- Stub pumps require downtube (included with 7216-4)

#### **RECOMMENDED ACCESSORIES:**

- Single Post Hoist (2741-4 or 2742-4) for models 7216-S3, 7216-4, 7880-C1
  - Requires Adapter Plate (322593)



Product #	Wetted Materials	Drum Size	Material Inlet	Material Outlet	Seal Material	Pump Ratio	Free Flow (per minute)	Cycles	Weight
7216-4	Carbon Steel	55 gallon	-	1" NPTF(f)	PTFE and Nylon II	1:1	14 gallon <i>(53 liter)</i>	25 per gallon (5.6 per liter)	14 lb <i>(6.3 kg)</i>
7216-A4	Carbon Steel	55 gallon	-	1" NPTF(f)	PTFE and Nylon II	1:1	14 gallon <i>(53 liter)</i>	25 per gallon (5.6 per liter)	18 lb <i>(8.2 kg)</i>
7216-53	Stainless Steel	55 gallon	1" NPTF(f)	1" NPTF(f)	PTFE	1:1	14 gallon <i>(53 liter)</i>	25 per gallon (5.6 per liter)	22 lb <i>(10 kg)</i>
7216-B	Carbon Steel	55 gallon	-	3/8" NPTF(f)	Buna	2:1	7 gallon <i>(26 liter)</i>	32 per gallon (7.2 per liter)	18 lb <i>(8.2 kg)</i>
7222-B4	Carbon Steel	Stub	1-1/2" NPTF(f)	1" NPTF(f)	Flouroelastomer	1:1	14 gallon <i>(53 liter)</i>	25 per gallon (5.6 per liter)	12 lb <i>(5.4 kg)</i>
7880-C1	Stainless Steel	Stub	1" NPTF(f)	3/8" NPTF(f)	PTFE	2.5:1	7 gallon <i>(26 liter)</i>	38 per gallon (8.5 per liter)	14 lb <i>(6.3 kg)</i>





# **CHEMICAL AND MATERIAL HANDLING PUMPS**

# **Light - Heavy Duty**

Alemite Class 1, 2, and 3 Pumps are designed for pumping light to heavy fluids including coatings, oils, sealants and sound deadeners. Recommended for dispensing, extruding and spraying applications.

# **Stainless Steel Pump**

FEATURES:

- Stainless steel construction and PTFE seals will tolerate pumping corrosive fluids
- <sup>1</sup>/<sub>4</sub>" NPSI air inlet
- Versatile, durable pump which will deliver a range of light to heavy fluids

#### **RECOMMENDED ACCESSORIES:**

- Single Post Hoist (2741-4 or 2742-4)
- Adapter Plate (322593) for use with hoist

Product #	Wetted Materials	Drum Size	Material Outlet	Seal Material		Free Flow (per minute)	Cycles (per gallon)	Weight
7835-SDTR1	Stainless Steel	55 gallon <i>(208 liter)</i>	3/4" NPTF(f)	PTFE	5:1	5 gallon <i>(19 liter)</i>	25	44 lb <i>(20 kg)</i>



# CHEMICAL AND MATERIAL HANDLING PUMPS

# Medium - Heavy Duty

Alemite Class 2, 3 and 4 Pumps are designed for medium to heavy fluids and medium semi-fluids, including adhesives, sealants and pastes. Power piston downtube combines the priming advantages of a ball check with the performance of an upper chop check to handle heavier loads. Recommended for dispensing, extruding and spraying applications.

- Stainless steel construction and PTFE seals (model 7886-S5) will tolerate pumping corrosive fluids
- <sup>3</sup>/<sub>4</sub>" NPTF(f) air inlet



Product #	Wetted Materials	Drum Size	Material Outlet	Seal Material	Pump Ratio	Free Flow (per minute)	Cycles	Weight
7886-A5	Carbon Steel	400 lb	1" NPTF(f)	Buna	11:1	13 gallon <i>(49 liter)</i>	30 per gallon <i>(6.7 per liter)</i>	78 lb <i>(35.3 kg)</i>
7886-S5	Stainless Steel	400 lb	1" NPTF(f)	PTFE	11:1	13 gallon <i>(49 liter)</i>	30 per gallon (6.7 per liter)	82 lb <i>(37.2 kg)</i>



# **CHEMICAL AND MATERIAL HANDLING PUMPS**

# **Undercoating Pumps**

Alemite Undercoating Pumps spray materials using air atomizing or airless spray systems. Common applications include spraying adhesives, roof coatings, and similar uses.

- Double toggle air valve trip mechanism prevents binding or stalling
- Corrosion resistant chrome finish on piston rods reduces packing wear
- 2-7/16" (61.9 mm) air motor
- <sup>1</sup>/<sub>4</sub>" NPSI air inlet
- Material outlet 3/8" NPTF(f)



Product #	Description	Drum Size	Pump Ratio	Delivery (per minute)	Included Items	Weight
331571-A5	Stationary H Pump	120 lb	26:1	5.25 lb (2.4 kg)	-	34 lb <i>(15.4 kg)</i>
331571-B5	Stationary H Pump	400 lb	26:1	5.25 lb (2.4 kg)	-	23 lb <i>(10.4 kg)</i>
331571-C5	Stationary H Pump	35 lb	26:1	5.25 lb <i>(2.4 kg)</i>	-	29 lb <i>(13.1 kg)</i>
8553-2	Portable H Pump	35 lb	26:1	5.25 lb (2.4 kg)	Cover (338166), 25 ft ( <i>7.6 m)</i> Hose (317875- 25), Z Swivel (B52752), Control Valve (6320-3)	50 lb (22.7 kg)





# **DIAPHRAGM PUMPS**

# **Air Operated**

Alemite Diaphragm Pumps are designed for both high volume transfer and dispensing a variety of low viscosity fluids including new oil, used oil, windshield washer fluid, antifreeze, and other materials. Refer to table below for specific pump compatibility.



8301



8324

	Materia						
Prod. #	Inlet/ Outlet	Delivery Rate (per minute)	Pressure	Body Material	Diaphragm Material	Air Inlet	Recommended Fluids
≤1/2" Pເ	umps						
8301	1/4"	4 gallon (15 liter)	125 psi <i>(8.6 bar)</i>	Poly	PTFE	1/4"	Windshield Washer Fluid, Antifreeze
8322	1/2"	14 gallon <i>(53 liter)</i>	100 psi <i>(6.9 bar)</i>	Poly	Buna	1/4"	Windshield Washer Fluid, Antifreeze, New/Used Oil, Most Water Based Chemicals
8322-A	1/2"	15 gallon <i>(56 liter)</i>	100 psi <i>(6.9 bar)</i>	Alum.	Buna	1/4"	New/Used Oil
8322-B	1/2"	14 gallon <i>(53 liter)</i>	125 psi <i>(8.6 bar)</i>	Poly	Santoprene	1/4"	Windshield Washer Fluid, Antifreeze, Soaps, Cleaning Fluid, Non-petroleum Cleaning Chemicals
8322-C	1/2"	14 gallon <i>(53 liter)</i>	125 psi <i>(8.6 bar)</i>	Poly	PTFE	1/4"	Concentrates, Corrosives, Water Based Solvents, DEF
8322-D	1/2"	15 gallon <i>(56 liter)</i>	125 psi <i>(8.6 bar)</i>	Alum.	PTFE	1/4"	More universally compatible with solvents, volatiles
1" Pump	os						
8323	1"	45 gallon (170 liter)	125 psi <i>(8.6 bar)</i>	Alum.	Buna	1/2"	New/Used Oil
8323-A	1"	45 gallon (170 liter)	125 psi <i>(8.6 bar)</i>	Alum.	PTFE	1/2"	New/Used Oil
8325 <sup>(1)</sup>	1"	45 gallon (170 liter)	125 psi <i>(8.6 bar)</i>	Alum.	Buna	1/2"	Antifreeze, New/Used Oil
8327 <sup>(1)</sup>	1"	45 gallon (170 liter)	125 psi <i>(8.6 bar)</i>	Alum.	PTFE	1/2"	Antifreeze, New/Used Oil
>1" Pum	nps						
8324	1-1/2"	106 gallon <i>(400 liter)</i>	125 psi <i>(8.6 bar)</i>	Alum.	Buna	3/4"	Antifreeze, New/Used Oil
8329	2	150 gallon <i>(567 liter)</i>	125 psi <i>(8.6 bar)</i>	Alum.	Buna	3/4"	Antifreeze, New/Used Oil
8340	3"	235 gallon <i>(888 liter)</i>	125 psi <i>(8.6 bar)</i>	Alum.	Buna	3/4"	Antifreeze, New/Used Oil

<sup>(1)</sup> UL Listed

#### RECOMMENDED ACCESSORIES

- <sup>1</sup>/<sub>2</sub>" Diaphragm Pump Pressure Relief Kit (343200)
- 1" Diaphragm Pump Pressure Relief Kit (343201)



# **ELECTRIC PUMPS**

# **Electric Transfer Pumps**

Alemite Electric Transfer Pumps transfer chemicals and other fluids from drums, tanks and totes.

FEATURES:

- Designed to transfer a wide range of liquids
- Eliminates direct contact with aggressive chemicals, reduces risk for splashing
- No seals to wear out or replace
- Fast empty a 55 gallon drum in 90 seconds, a 35 gallon (132 liter) per minute delivery
- Light weight and portable
- Maximum viscosity is 1500 cps
- Pumps can "dry run" against a closed valve without damage

Product #	Description	Voltage	Weight
340011	Electric Pump Package, PP Nozzle and Downtube	115V	19 lb <i>(8.6 kg)</i>
340012	Electric Pump Package, PP Nozzle and Downtube	230V	19 lb <i>(8.6 kg)</i>



340011







# **PUMP/REEL/METER PACKAGE**

# 343076 – Bulk Fluid Tank Package

INCLUDES:

- RAM 5:1 Pump (9968)
- 1/2" x 50 ft (15.2 m) Oil Reel (8078-D)
- Electronic Meter (3670)
  with Rigid Extension and Automatic Tip
- <sup>1</sup>/<sub>4</sub>" Filter/Regulator (7936)



# NOTE

Tank, air connecting hose and downtube must be purchased separately.

# 343077 – Bulk Fluid Tank Package

#### INCLUDES:

- RAM 5:1 Pump (9968)
- 1/2" x 50 ft (15.2 m) Oil Reel (8078-D)
- Electronic Meter (3671)
- with Flexible Extension and Automatic Tip
- <sup>1</sup>/<sub>4</sub>" Filter/Regulator (7936)



# NOTE

Tank, air connecting hose and downtube must be purchased separately.





# **Bearing Packers**







6598-B



**B-412** 

Product #	Product # Bearing Size		Follower	Drum Cover	Weight
6709-A4	19/32" - 8" (15.1 mm - 203.2 mm)	120 lb	338803	328245-4	19 lb <i>(8.6 kg)</i>
6709-B4	19/32" - 8" (15.1 mm - 203.2 mm)	35 lb	338825	337729	15 lb <i>(6.8 kg)</i>
6598-B	3/4" - 6" (19 mm - 152.4 mm)	_	_	_	4 lb (1.8 kg)
B412	3/4" - 6" (19 mm - 152.4 mm)	_	_	_	2 lb <i>(0.9 kg)</i>

# Drum Covers

FEATURES:

- Durable made with heavy gauge steel
- Drum cover flange provides rigidity and maintains solid position on drum
- Pump mounts in center of cover, and 3 thumb screws clamp over drum rim
- 324792-4 model allows side mounting, for use in lube trucks.

Product #	Drum Size	Use with Pump	Use	Height	Outer Diameter	Weight
338166	35 lb	RAM, Standard Duty	Grease	2.04" <i>(51.8 mm)</i>	12" <i>(30.5 cm)</i>	4.1 lb <i>(1.9 kg)</i>
338371	120 lb	RAM, Standard Duty	Grease	3.19" <i>(81 mm)</i>	14.88" <i>(37.8 cm)</i>	5.6 lb <i>(2.5 kg)</i>
338163	400 lb	RAM	Grease	1.5" <i>(38.1 mm)</i>	23.91" (60.5 cm)	5.6 lb (2.5 kg)
323800-4	120 lb	Industrial	Oil/Grease/Fluids	1.19" <i>(30.2 mm)</i>	14.88" <i>(37.8 cm)</i>	5.5 lb (2.5 kg)
323847-4	400 lb / 55 gallon	Industrial	Oil/Grease/Fluids	3.5" <i>(88.9 mm)</i>	24.25" (61.5 cm)	19.4 lb <i>(8.8 kg)</i>
338145	16 gallon	RAM 9960, 9968	Oil/Fluids	3.19" <i>(81 mm)</i>	14.88" <i>(37.8 cm)</i>	5.8 lb (2.6 kg)
324792-4	55 gallon	Pumps with tie down kits	Oil/Fluids	1.81" <i>(46 mm)</i>	25.63" (65.1 cm)	18.4 lb <i>(8.3 kg)</i>
338981	12.5 kg <i>(276 mm)</i>	Metric Pumps	Grease	1.45" <i>(36.8 mm)</i>	10.87" <i>(27.5 cm)</i>	2.8 lb (1.3 kg)
338982	20 kg <i>(315 mm)</i>	Metric Pumps	Grease	1.71" <i>(43.4 mm)</i>	12.41" <i>(31.5 cm)</i>	3.2 lb (1.4 kg)
338983	50 kg <i>(409 mm)</i>	Metric Pumps	Grease	2.05" <i>(52 mm)</i>	16.09" <i>(40.8 cm)</i>	7.4 lb <i>(3.4 kg)</i>
338984	180 kg <i>(619 mm)</i>	Metric Pumps	Grease	1.57" <i>(39.9 mm)</i>	24.36" (61.8 cm)	13 lb <i>(5.9 kg)</i>

# **Drum Covers - Bung Mount**

Product #	Drum Size	Use	Height	Outer Diameter	Bung Opening	Weight
338977	120 lb / 16 gallon	0il/Grease/Material	3.19" <i>(81 mm)</i>	14.88" <i>(378 mm)</i>	2" NPTF	6.2 lb <i>(2.8 kg)</i>
318040-4	400 lb / 55 gallon	0il/Grease/Material	1.57" <i>(40 mm)</i>	23.91" <i>(607 mm)</i>	2" NPTF	12.5 lb <i>(5.7 kg)</i>





338981

**SECTION THREE** 







Follower P	Follower Plates									
	337665	3	38802		338803					
Product #	Drum Size	Use with Pump	Tube Diameter	Outer Diameter	Weight					
314898	30 lb	6713-4 (Manual)	7/8" (22.2 mm)	8.44" <i>(21.4 cm)</i>	1.6 lb (0.72 kg)					
338801	120 lb	9950 Series	1-1/8" (28.6 mm)	14.14" <i>(35.9 cm)</i>	4.2 lb (1.90 kg)					
338802	120 lb	RAM, Standard Duty	1-3/8" <i>(35 mm)</i>	14.14" <i>(35.9 cm)</i>	3.6 lb (1.63 kg)					
338803	120 lb	Manual	1-5/8" <i>(41.3 mm)</i>	14.14" <i>(35.9 cm)</i>	3.6 lb (1.63 kg)					
338804	120 lb	Industrial	2" <i>(50.8 mm)</i>	14.14" <i>(35.9 cm)</i>	3.6 lb (1.63 kg)					
338911	400 lb	RAM, Standard Duty	1-3/8" <i>(35 mm)</i>	23.53" (59.8 cm)	11 lb <i>(4.98 kg)</i>					
338912	400 lb	Industrial	2" <i>(50.8 mm)</i>	23.53" <i>(59.8 cm)</i>	11 lb <i>(4.98 kg)</i>					
338923	400 lb	7539-4 (Manual)	1-5/8" <i>(41.3 mm)</i>	23.53" <i>(59.8 cm)</i>	11 lb <i>(4.98 kg)</i>					
337665	35 lb	RAM (9911 Series)	1-1/8" <i>(28.6 mm)</i>	11.27" (28.6 cm)	1.7 lb (0.77 kg)					
338825	35 lb	7537-4, 6709-B4 (Manual)	1-5/8" <i>(41.3 mm)</i>	11.27" (28.6 cm)	1.9 lb <i>(0.86 kg)</i>					
338991	12.5 kg <i>(270 mm)</i>	Metric RAM, H and Super H	29 mm	10.63" <i>(27.0 cm)</i>	2 lb (0.90 kg)					
338992	20 kg <i>(330 mm)</i>	Metric RAM, H and Super H	29 mm	12.99" <i>(33.0 cm)</i>	2.4 lb (1.08 kg)					
338993	50 kg <i>(390 mm)</i>	Metric RAM, H and Super H	35 mm	15.35" <i>(39.0 cm)</i>	4 lb (1.81 kg)					

35 mm


15.35" (39.0 cm)

338911

180 kg (597 mm)

Metric RAM, H and Super H

10.7 lb (4.85 kg)





# PUMP ACCESSORIES

# **Strainers - Lubricant**

Product #	Description	Inlet	Outlet	Element Product #	Element Porosity	Weight
380372-B1	Grease, Y Type	1/2" NPTF(f)	1/2" NPTF(f)	328628	138 micron	2.3 lb (1.04 kg)
380372-A1	Oil, Y Type	1/2" NPTF(f)	1/2" NPTF(f)	384847	40 micron	2.3 lb (1.04 kg)
339683	Waste Oil, T Type	1" NPTF(f)	1" NPTF(f)	-	16 mesh	1 lb <i>(0.45 kg)</i>



# **Strainers - Pump Tube**

Product #	Use with Pump	Weight
326432	Industrial Heavy Duty	0.7 lb <i>(0.32 kg)</i>
326463-B1	RAM 9911, 9950, 9979 and 9940 Series, Standard Duty	0.3 lb <i>(0.13 kg)</i>



### 326463-B1

# **Bung Adapters**

- Cast iron construction
- 2" NPTF male to fit standard container openings

Product #	Use with Pump	Tube Size	Weight
326750	RAM and Standard Duty	1-3/8"	1.6 lb <i>(0.72 kg)</i>
326750-B1	Industrial, Material	2"	1.6 lb <i>(0.72 kg)</i>
326750-E1	7537 Series	1-5/8"	1.6 lb <i>(0.72 kg)</i>





# **Pump Hoists**



7818-F5



2741-4



2742-4

Product #	Description	Included Items	Comments	Additional Comments		Weight	Used With Pump #
7818-F5	Bridge Hoist	Guide rods, drum retaining mechanisms, vacuum break, pump air hose assemblies and follower (327690)	Height: 69-1/4" (1.76 m) (lowered), 107" (2.72 m) (raised) Width: 42-1/2" (1.08 m) Depth: 27-3/16" (691 mm) Air inlet: 3/4" NPTF(f) Maximum pressure: 200 psi (13.8 bar)	Pump Model 7785-A5 7786-A5 7886-A5	Adapter required 327247 327247 330976	370 lb (167.6 kg)	7785-A5 7786-A5 7889-C
2741-4	Single Post Pump Hoist	Hoist, Cover assembly	Height: 62-1/8" (1.6 m) (lowered), 98-5/8" (2.5 m) (raised) Air inlet: 1/4" NPTF (f) Maximum pressure: 150 psi (10.3 bar) Recommended Accessory: Adapter plate (322593) adapts cover assembly to bung mounted pumps	Alemite Indu mount direct cover assemb	ly to the	75 lb <i>(34 kg)</i>	7784-A4 7785-A5 7786-A5 7795-A5
2742-4	Single Post Pump Hoist	Hoist, Bracket assembly	Height: 62-1/8" (1.6 m) (lowered), 98-5/8" (2.5 m) (raised) Air inlet: 1/4" NPTF (f) Maximum pressure: 150 psi (10.3 bar) Recommended Accessory: Follower plate (327242) for Class III, IV, and V materials, 400 lb	Alemite Indu mount direct bracket asser	ly to the	75 lb (34 kg)	7784-A4 7785-A5 7785-B5 7786-A5 7786-C 7795-A5 7795-B5







# Pump Hose Assemblies - Manual High Volume and Multi-Pressure

FEATURES:

- Single wire braid construction
- Use with manual grease pump, high volume and multi-pressure bucket pumps

Product #	Use with Pump	Coupling Thread Size	Hose ID	Working Pressure (Maximum)	Hose Length	Weight
317853-5	Manual grease pump, high volume bucket pump, multi-pressure bucket pump	1/8" NPTF(m) x 3/8" NPTF(m)	1/4" (6.35 mm)	4,400 psi ( <i>303 bar)</i>	5 ft (1.5 m)	0.9 lb <i>(0.4 kg)</i>
317854-5F	Manual grease pump, high volume bucket pump, multi-pressure bucket pump	3/8" NPTF(m) x 3/8" NPTF(f)	3/8" <i>(9.53 mm)</i>	3,200 psi <i>(220 bar)</i>	5-1/2 ft (1.7 m)	1.7 lb (0.8 kg)

# **Pump Hose Assemblies - All Manual and High Pressure**

FEATURES:

• Use with all manual pumps, including high pressure manual bucket pumps, except for 6713-4

Product #	Use	Coupler	Hose	Hose Length	Swivel	Check Valve	Adapter	Weight
6615-G	Giant Button Head Fittings	304300	317854-5F	5-1/2 ft (1.7 m)	51219	46405	-	0.5 lb <i>(0.23 kg)</i>
6616-G	Standard Button Head Fittings	42030	317854-5F	5-1/2 ft (1.7 m)	51219	46405	-	2.5 lb (1.13 kg)
6617-K	Hydraulic Fittings	6304-C	317854-10	10 ft <i>(3.0 m)</i>	_	-	-	3.4 lb <i>(1.54 kg)</i>
322434	Hydraulic Fittings	308730-A	317853-5	5 ft (1.5 m)	-	-	-	1 lb <i>(0.45 kg)</i>






# Wall Brackets

Product #	Use with Pump	Weight
325749	RAM 9916-A1, 9918-A, 9968, 9970, 8568-A4	3.7 lb (1.7 kg)
328190-B4	7783 Series, 7793 Series	10.1 lb <i>(4.6 kg)</i>
343283	Diaphragm Evacuation Pump	10.5 lb <i>(4.8 kg)</i>
343172	Small Wall Mount Bracket Kit for Universal Diaphragm Pump	-
343173	Large Wall Mount Bracket Kit for Universal Diaphragm Pump	-







# **Downtubes**

Alemite Downtubes are for use with stub pumps in tank or drum applications. They are produced using PVC, and versions are available for use with or without the low-level cut off (321206).

Used	16-Gallon V-Cut		55-Gallon \	/-Cut	250-Gallon	V-Cut	275-Gallor	NV-Cut
with Pump	Product #	Length	Product #	Length	Product #	Length	Product #	Length
7222-B4	338147-10	17.25" <i>(43.8 cm)</i>	338147-3	25.67" <i>(65.2 cm)</i>	338147-1	21.75" <i>(55.2 cm)</i>	338147-4	33.50" <i>(85.1 cm)</i>
7880-C1	338370-1	22.25" (56.5 cm)	338370-2	28.75" (73.0 cm)	338370-2	28.75" (73.0 cm)	-	_
7783-C4	-	_	338147-1	21.75" <i>(55.2 cm)</i>	338147-1	21.75" <i>(55.2 cm)</i>	338147-8	30.25" (76.8 cm)
7793-C	-	-	338147-1	21.75" <i>(55.2 cm)</i>	338147-1	21.75" <i>(55.2 cm)</i>	338147-8	30.25" (76.8 cm)
8568-A4	338147-10	17.25" <i>(43.8 cm)</i>	338147-3	25.67" <i>(65.2 cm)</i>	338147-1	21.75" <i>(55.2 cm)</i>	338147-4	33.50" <i>(85.1 cm)</i>
9916-A1	338147-3	25.67" (65.2 cm)	338147-4	33.50" <i>(85.1 cm)</i>	338147-8	30.25" (76.8 cm)	338147-9	41.75" <i>(106.0 cm)</i>
9918-A	338147-3	25.67" (65.2 cm)	338147-4	33.50" <i>(85.1 cm)</i>	338147-8	30.25" (76.8 cm)	338147-9	41.75" <i>(106.0 cm)</i>
9968	338147-1	21.75" <i>(55.2 cm)</i>	338147-2	28.25" (71.8 cm)	338147-3	25.67" (65.2 cm)	338147-7	35.56" <i>(90.3 cm)</i>
9970	338370-1	22.25" (56.5 cm)	338370-2	28.75" (73.0 cm)	338370-2	28.75" (73.0 cm)	_	_

These downtubes can be added to stub pumps in tanks and drums using low-level cut off (321206).

Used	16-Gallon Ext.		55-Gallon Ext.		250-Gallon	Ext.	275-Gallon Ext.	
with Pump	Product #	Length	Product #	Length	Product #	Length	Product #	Length
7222-B4	-	_	338246-3	21.75" <i>(55.2 cm)</i>	-	_	-	-
7880-C1	-	-	338362-4 <sup>(1)</sup>	24.50" <i>(62.2 cm)</i>	<b>338362-4</b> <sup>(1)</sup>	24.50" <i>(62.2 cm)</i>	-	-
8568-A4	-	-	338246-3	21.75" <i>(55.2 cm)</i>	_	_	-	-
9916-A1	338246-3	21.75" <i>(55.2 cm)</i>	-	-	-	-	338246-5	36.78" <i>(93.4 cm)</i>
9918-A	338246-3	21.75" <i>(55.2 cm)</i>	-	_	-	-	338246-5	36.78" <i>(93.4 cm)</i>
9968	_	-	_	_	338246-3	21.75" <i>(55.2 cm)</i>	_	_
9970	-	-	338362-4 <sup>(1)</sup>	24.50" <i>(62.2 cm)</i>	338362-4 <sup>(1)</sup>	24.50" <i>(62.2 cm)</i>	_	_

<sup>(1)</sup> Tube made of 1" wrought steel pipe.









- Heavy Duty Reels
- Severe Duty Reels
- ▶ Narrow Double Post Reels
- ▶ High Capacity Reels
- Shielded Reels
- Specialty Reels
- Hose Reel Accessories

Alemite reels are the standard for quality and durability in the lubrication industry. High attention to detail in material selection, construction and testing ensure that Alemite reels perform well – every time – providing a key component in a safe and efficient operation.

# REELS



# **HEAVY DUTY REELS**

Alemite Heavy Duty Reels set the industry standard for reliable, rugged performance in tough work environments. Engineered for optimum performance and safety, these reels are suitable for a wide range of demanding applications.

#### FEATURES:

- Superior Performance Swivel and reel ball bearings reduce torque load on power spring for smooth retraction every time
- Anti-Lockout Design Ratchet prevents lockup when hose is fully extended, eliminating the need to manually release the pawl at the reel
- Corrosion Resistant Sealed bearings prevent contamination and minimize maintenance, a critical performance factor in dirty environments
- Easy Installation and Maintenance Factory lubricated one piece power spring cassette makes installation and maintenance safe and easy
- Durable Heavy metal arbor design withstands extreme stress and eliminates breakage associated with non-metal and light weight metal arbors
- Adjustable and Versatile 5 position guide arm allows hose to release at an optimum position. Narrow design allows for efficient use of available space
- Compatibility Oil, grease, air, water

#### INCLUDED ITEMS:

- Hose Reel
- Hose
- Hose Stop
- Union
- 24" (61 cm) Connecting Hose

#### Oil

			<b>Delivery Hose</b>	Delivery Hose			Connecting Hose <sup>(1)</sup>		
Product #	Color	Max Pressure	Specification	Part #	Outlet	Inlet	Part #	Weight	
8078-C	Maroon	1500 psi <i>(103 bar)</i>	1/2" ID x 30 ft	317813-30	1/2" NPTF(m)	1/2" NPTF(m)	317813-2	58 lb <i>(26 kg)</i>	
8078-D	Maroon	1500 psi <i>(103 bar)</i>	1/2" ID x 50 ft	317813-50	1/2" NPTF(m)	1/2" NPTF(m)	317813-2	58 lb <i>(26 kg)</i>	
8078-DBL	Blue	1500 psi <i>(103 bar)</i>	1/2" ID x 50 ft	317813-50	1/2" NPTF(m)	1/2" NPTF(m)	317813-2	58 lb (26 kg)	
8078-DBK	Black	1500 psi <i>(103 bar)</i>	1/2" ID x 50 ft	317813-50	1/2" NPTF(m)	1/2" NPTF(m)	317813-2	58 lb <i>(26 kg)</i>	
8078-DW	White	1500 psi <i>(103 bar)</i>	1/2" ID x 50 ft	317813-50	1/2" NPTF(m)	1/2" NPTF(m)	317813-2	58 lb (26 kg)	

<sup>(1)</sup>Connecting Hose length is 24" *(61 cm)* 

#### Grease

			Delivery Hose			Connecting H		
Product #	Color	Max Pressure	Specification	Part #	Outlet	Inlet	Part #	Weight
8078-A	Maroon	6400 psi <i>(440 bar)</i>	1/4" ID x 30 ft	317874-30	1/4" NPTF(f)	3/8" NPTF(m)	317876-2	56 lb <i>(25 kg)</i>
8078-B	Maroon	6000 psi <i>(413 bar)</i>	1/4" ID x 50 ft	317874-50	1/4" NPTF(f)	3/8" NPTF(m)	317876-2	59 lb <i>(27 kg)</i>
8078-T	Maroon	6400 psi <i>(440 bar)</i>	3/8" ID x 50 ft	317870-50	1/4" NPTF(f)	3/8" NPTF(m)	317882-2	63 lb <i>(29 kg)</i>
8078-BBL	Blue	6000 psi <i>(413 bar)</i>	1/4" ID x 50 ft	317874-50	1/4" NPTF(f)	3/8" NPTF(m)	317876-2	59 lb <i>(27 kg)</i>
8078-BBK	Black	6000 psi <i>(413 bar)</i>	1/4" ID x 50 ft	317874-50	1/4" NPTF(f)	3/8" NPTF(m)	317876-2	59 lb <i>(27 kg)</i>
8078-BW	White	6000 psi <i>(413 bar)</i>	1/4" ID x 50 ft	317874-50	1/4" NPTF(f)	3/8" NPTF(m)	317876-2	59 lb <i>(27 kg)</i>

<sup>(1)</sup>Connecting Hose length is 24" (61 cm)



**8078** Series





# HEAVY DUTY REELS

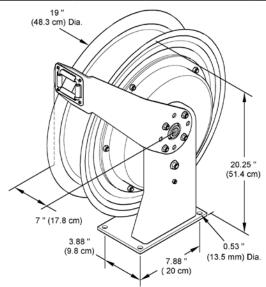
# **Air/Water**

			Delivery Hose			Connecting H	ose <sup>(1)</sup>	
Product #	Color	Max Pressure	Specification	Part #	Outlet	Inlet	Part #	Weight
8078-E	Maroon	300 psi <i>(20 bar)</i>	3/8" ID x 30 ft	317803-30	1/4" NPTF(m)	1/2" NPTF(m)	317811-2	51 lb <i>(23 kg)</i>
8078-F	Maroon	300 psi <i>(20 bar)</i>	3/8" ID x 50 ft	317803-50	1/4" NPTF(m)	1/2" NPTF(m)	317811-2	53 lb <i>(24 kg)</i>
8078-M	Maroon	300 psi <i>(20 bar)</i>	1/2" ID x 50 ft	317811-50	1/2" NPTF(m)	1/2" NPTF(m)	317811-2	61 lb <i>(28 kg)</i>
8078-FBL	Blue	300 psi <i>(20 bar)</i>	3/8" ID x 50 ft	317803-50	1/4" NPTF(m)	1/2" NPTF(m)	317811-2	53 lb <i>(24 kg)</i>
8078-FBK	Black	300 psi <i>(20 bar)</i>	3/8" ID x 50 ft	317803-50	1/4" NPTF(m)	1/2" NPTF(m)	317811-2	53 lb <i>(24 kg)</i>
8078-FW	White	300 psi <i>(20 bar)</i>	3/8" ID x 50 ft	317803-50	1/4" NPTF(m)	1/2" NPTF(m)	317811-2	53 lb <i>(24 kg)</i>

<sup>(1)</sup>Connecting Hose length is 24" *(61 cm)* 

# **Bare Reels**

Product #	Color	Usage	Max Pressure	Reel Inlet	Reel Outlet	Weight
7135-A	Blue	Oil	1500 psi <i>(103 bar)</i>	1/2" NPTF(f)	1/2" NPTF(f) Swivel	50 lb <i>(23 kg)</i>
7135-B	Black	0il	1500 psi <i>(103 bar)</i>	1/2" NPTF(f)	1/2" NPTF(f) Swivel	50 lb <i>(23 kg)</i>
7135-C	White	Oil	1500 psi <i>(103 bar)</i>	1/2" NPTF(f)	1/2" NPTF(f) Swivel	50 lb <i>(23 kg)</i>
7335-B	Maroon	Oil	1500 psi <i>(103 bar)</i>	1/2" NPTF(f)	1/2" NPTF(f) Swivel	50 lb <i>(23 kg)</i>
7134-A	Blue	Grease	6000 psi <i>(413 bar)</i>	1/2" NPTF(f)	3/8" NPTF(f) Swivel	50 lb <i>(23 kg)</i>
7134-B	Black	Grease	6000 psi <i>(413 bar)</i>	1/2" NPTF(f)	3/8" NPTF(f) Swivel	50 lb <i>(23 kg)</i>
7134-C	White	Grease	6000 psi <i>(413 bar)</i>	1/2" NPTF(f)	3/8" NPTF(f) Swivel	50 lb <i>(23 kg)</i>
7334-B	Maroon	Grease	6400 psi <i>(440 bar)</i>	1/2" NPTF(f)	3/8" NPTF(f) Swivel	50 lb <i>(23 kg)</i>
7136-A	Blue	Air/Water	300 psi <i>(20 bar)</i>	1/2" NPTF(f)	3/8" NPTF(f)	50 lb <i>(23 kg)</i>
7136-B	Black	Air/Water	300 psi <i>(20 bar)</i>	1/2" NPTF(f)	3/8" NPTF(f)	50 lb <i>(23 kg)</i>
7136-C	White	Air/Water	300 psi <i>(20 bar)</i>	1/2" NPTF(f)	3/8" NPTF(f)	50 lb <i>(23 kg)</i>
7336-B	Maroon	Air/Water	300 psi <i>(20 bar)</i>	1/2" NPTF(f)	3/8" NPTF(f)	50 lb <i>(23 kg)</i>



# REELS



Tough jobs require tough equipment. Alemite Severe Duty Reels are designed to deliver maximum strength and durability in harsh working conditions. The thicker, fully welded base plate provides solid stability for mobile applications, and weather resistant gaskets and O-rings protect internal components from corrosion.

#### FEATURES:

- Superior Performance Swivel and reel ball bearings reduce torque load on power spring for smooth retraction every time
- Anti-Lockout Design Ratchet prevents lockup when hose is fully extended, eliminating the need to manually release the pawl at the reel
- Corrosion Resistant Sealed bearings and weather resistant sealing components prevent contamination and minimize maintenance, a critical performance factor in dirty environments
- Easy Installation and Maintenance Factory lubricated one piece power spring cassette makes installation and maintenance safe and easy
- Durable Heavy metal arbor design withstands extreme stress and eliminates breakage associated with non-metal and light weight metal arbors. Thicker, fully welded base plate ensures off road stability
- Adjustable and Versatile 5 position guide arm allows hose to release at an optimum position. Narrow design allows for efficient use of available space
- Compatibility Oil, grease, air, water, fuel



8078 Series

### INCLUDED ITEMS:

- Hose Reel
- Hose
- Hose Stop
- Union
- 24" (61 cm) Connecting Hose

# Oil

		Delivery Hose			Connecting H		
Product #	Max Pressure	Specification	Part #	Outlet	Inlet	Part #	Weight
8078-P	1500 psi <i>(103 bar)</i>	1/2" ID x 30 ft	317813-30	1/2" NPTF(m)	1/2" NPTF(m)	317813-2	58 lb <i>(26 kg)</i>
8078-H	1500 psi <i>(103 bar)</i>	1/2" ID x 50 ft	317813-50	1/2" NPTF(m)	1/2" NPTF(m)	317813-2	60 lb <i>(27 kg)</i>

<sup>(1)</sup>Connecting Hose length is 24" *(61 cm)* 

# Grease

		Delivery Hose			Connecting H		
Product #	Max Pressure	Specification	Part #	Outlet	inlet	Part #	Weight
8078-N	6000 psi <i>(413 bar)</i>	1/4" ID x 30 ft	317874-30	1/4" NPTF(f)	3/8" NPTF(m)	317876-2	58 lb <i>(26 kg)</i>
8078-G	6000 psi <i>(413 bar)</i>	1/4" ID x 50 ft	317874-50	1/4" NPTF(f)	3/8" NPTF(m)	317876-2	60 lb <i>(28 kg)</i>

<sup>(1)</sup>Connecting Hose length is 24" (61 cm)







# **SEVERE DUTY REELS**

### **Air/Water**

		Delivery Hose			<b>Connecting H</b>		
Product #	Max Pressure	Specification	Part #	Outlet	Inlet	Part #	Weight
8078-R <sup>(2)</sup>	300 psi <i>(20 bar)</i>	3/8" ID x 30 ft	317803-30	1/4" NPTF(m)	1/2" NPTF(m)	317811-2	53 lb <i>(24 kg)</i>
8078-J <sup>(2)</sup>	300 psi <i>(20 bar)</i>	3/8" ID x 50 ft	317803-50	1/4" NPTF(m)	1/2" NPTF(m)	317811-2	53 lb <i>(24 kg)</i>

<sup>(1)</sup>Connecting Hose length is 24" (61 cm)

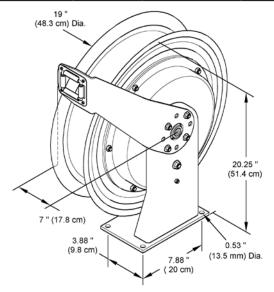
<sup>(2)</sup>Includes Air Coupler (328030) and Air Adapter (328034).

#### Fuel

		Delivery Hose			<b>Connecting H</b>		
Product #	Max Pressure	Specification	Part #	Outlet	Inlet	Part #	Weight
8078-K	300 psi <i>(20 bar)</i>	3/4" ID x 30 ft	317868-30	3/4" MPTF(m)	3/4" NPTF(m)	317868-2	71 lb <i>(32 kg)</i>

# **Bare Reels**

Product #	Color	Usage	Max Pressure	Reel Inlet	Reel Outlet	Weight
7335-C	Maroon	0il	1500 psi <i>(103 bar)</i>	1/2" NPTF(f)	1/2" NPTF(f) Swivel	50 lb <i>(23 kg)</i>
7334-C	Maroon	Grease	6000 psi <i>(413 bar)</i>	1/2" NPTF(f)	3/8" NPTF(f) Swivel	50 lb <i>(23 kg)</i>
7336-C	Maroon	Air/Water	300 psi <i>(20 bar)</i>	1/2" NPTF(f)	3/8" NPTF(f)	44 lb <i>(20 kg)</i>
7337-C	Maroon	Fuel	300 psi <i>(20 bar)</i>	3/4" NPTF(f)	3/4" NPTF(f) Swivel	53 lb <i>(24 kg)</i>



### REELS



#### NARROW DOUBLE POST REELS

Alemite Narrow Double Post Reels provide the rugged, reliable performance of an Alemite Reel, with a narrower design to fully optimize space efficiency. The dual arm design provides increased strength and stability in demanding off road applications.

#### FEATURES:

- Narrow Design 8.5" (22 cm) wide, for better space utilization
- Superior Performance Swivel and reel ball bearings reduce torque load on power spring for smooth retraction every time
- Anti-Lockout Design Ratchet prevents lockup when hose is fully extended, eliminating the need to manually release the pawl at the reel
- Corrosion Resistant Sealed bearings prevent contamination and minimize maintenance, a critical performance factor in dirty environments
- Easy Installation and Maintenance Factory lubricated one piece power spring cassette makes installation and maintenance safe and easy
- Durable Heavy metal arbor and dual arm design withstand extreme stress and eliminate breakage associated with non-metal and light weight metal arbors
- Adjustable and Versatile 5 position guide arm allows hose to release at an optimum position. Narrow design allows for efficient use of available space
- Compatibility Oil, grease, air, water, fuel, hydraulic fluid

#### INCLUDED ITEMS:

- Hose Reel
- Hose
- Hose Stop
- Swivel Inlet Union

#### Oil

		Delivery Hose				
Product #	Max Pressure	Specification	Part #	Outlet	Reel Inlet	Weight
8081-C	1800 psi <i>(124 bar)</i>	1/2" ID x 40 ft	317813-40	1/2" NPTF(m)	1/2" NPSM(m)	71 lb <i>(32 kg)</i>
8081-D	1800 psi <i>(124 bar)</i>	1/2" ID x 50 ft	317813-50	1/2" NPTF(m)	1/2" NPSM(m)	74 lb <i>(34 kg)</i>

#### Grease

		Delivery Hose				
Product #	Max Pressure	Specification	Part #	Outlet	Reel Inlet	Weight
8081-A	6500 psi <i>(448 bar)</i>	1/4" ID x 30 ft	317874-30	1/4" NPTF(f)	3/8" NPSM(m)	71 lb <i>(32 kg)</i>
8081-B	6500 psi <i>(448 bar)</i>	1/4" ID x 50 ft	317874-50	1/4" NPTF(f)	3/8" NPSM(m)	72 lb <i>(33 kg)</i>
8081-J	4000 psi <i>(275 bar)</i>	3/8" ID x 50 ft	317870-50	1/4" NPTF(f)	3/8" NPTF(m)	72 lb (3 <i>3 kg</i> )







#### NARROW DOUBLE POST REELS

#### **Air/Water**

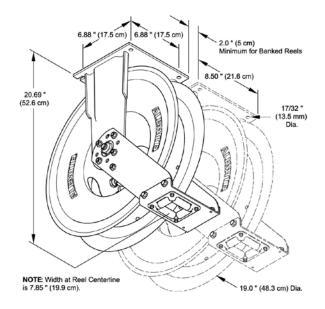
		Delivery Hose				
Product #	Max Pressure	Specification	Part #	Outlet	Reel Inlet	Weight
8081-E	300 psi <i>(20 bar)</i>	3/8" ID x 40 ft	317803-40	1/4" NPTF(m)	1/2" NPSM(m)	62 lb <i>(28 kg)</i>
8081-F	300 psi <i>(20 bar)</i>	3/8" ID x 50 ft	317803-50	1/4" NPTF(m)	1/2" NPSM(m)	64 lb <i>(29 kg)</i>
8081-G	300 psi <i>(20 bar)</i>	1/2" ID x 50 ft	317811-50	1/2" NPTF(m)	1/2" NPSM(m)	69 lb <i>(31 kg)</i>

#### Fuel

		Delivery Hose				
Product #	Max Pressure	Specification	Part #	Outlet	Reel Inlet	Weight
8081-K	300 psi <i>(20 bar)</i>	3/4" ID x 30 ft	317868-30	3/4" NPTF(m)	3/4" NPSM(m)	75 lb <i>(34 kg)</i>

#### **Bare Reels**

Product #	Usage	Max Pressure	Union Inlet	Union Part #	Reel Outlet	Weight
7371	Oil	1800 psi <i>(124 bar)</i>	1/2" NPSM(m)	340528-3	1/2" NPSM(f) Swivel	57 lb <i>(26 kg)</i>
7370	Grease	6500 psi <i>(448 bar)</i>	1/2" NPSM(m)	340528-2	3/8" NPSM(f) Swivel	58 lb <i>(27 kg)</i>
7372	Air/Water	300 psi <i>(20 bar)</i>	1/2" NPSM(m)	340528-3	1/4" NPTF(f) Swivel	55 lb <i>(25 kg)</i>
7373	Fuel	300 psi <i>(20 bar)</i>	3/4" NPSM(m)	340528-4	3/4" NPSM(f) Swivel	61 lb <i>(28 kg)</i>



### REELS



#### HIGH CAPACITY REELS

Alemite High Capacity Reels offer high volume delivery in the most extreme outdoor conditions. The high capacity flow passage reduces fill rate time, improving efficiency and helping reduce cost.

#### FEATURES:

- Superior Performance Swivel and reel ball bearings reduce torque load on power spring for smooth retraction every time
- Anti-Lockout Design Ratchet prevents lockup when hose is fully extended, eliminating the need to manually release the pawl at the reel
- Corrosion Resistant Sealed bearings prevent contamination and minimize maintenance, a critical performance factor in dirty environments. Sealed rollers eliminate contamination which can bind hose guide rollers
- Easy Installation and Maintenance Factory lubricated one piece power spring cassette makes installation and maintenance safe and easy. Outlet port swivel nut makes installing delivery hose quick and easy
- Strong and Stable Double arm design provides extra support for a larger hose during use. Four corner bolt hole pattern on outside of base provides extra stability
- Compatibility Oil, air, water, fuel

INCLUDED ITEMS:

- Hose Reel
- Delivery Hose
- Hose Stop

8080 Series

#### Oil

		Delivery Hose				
Product #	Max Pressure	Specification	Part #	Outlet	Reel Inlet	Weight
8080-B	1500 psi <i>(103 bar)</i>	1/2" ID x 80 ft	317813-80	1/2" NPTF(m)	1/2" NPTF(f)	146 lb <i>(66 kg)</i>
8080-H	1500 psi <i>(103 bar)</i>	1/2" ID x 100 ft	317813-100	1/2" NPTF(m)	1/2" NPTF(f)	150 lb <i>(68 kg)</i>

#### Grease

		Delivery Hose				
Product #	Max Pressure	Specification	Part #	Outlet	Reel Inlet	Weight
8080-A	6000 psi <i>(413 bar)</i>	3/8" ID x 80 ft	317870-80	1/4" NPTF(f)	3/8" NPTF(m)	150 lb <i>(68 kg)</i>





#### **HIGH CAPACITY REELS**

#### **Air/Water**

		Delivery Hose				
Product #	Max Pressure	Specification	Part #	Outlet	Reel Inlet	Weight
8080-C	300 psi <i>(20 bar)</i>	1/2" ID x 80 ft	317811-80	1/2" NPTF(m)	1/2" NPTF(f)	115 lb <i>(52 kg)</i>
8080-D	300 psi <i>(20 bar)</i>	1/2" ID x 100 ft	317811-100	1/2" NPTF(m)	1/2" NPTF(f)	125 lb <i>(57 kg)</i>

#### Fuel

		<b>Delivery Hose</b>					
Product #	Max Pressure	Specification	Part #	Outlet	Reel Inlet	Weight	
8080-E	1000 psi <i>(69 bar)</i>	3/4" ID x 50 ft	317868-50	3/4" NPTF(f)	1" NPTF(f)	145 lb <i>(65 kg)</i>	
8080-F	1000 psi <i>(69 bar)</i>	3/4" ID x 70 ft	317868-70	3/4" NPTF(f)	1" NPTF(f)	155 lb <i>(70 kg)</i>	
8080-G	1000 psi <i>(69 bar)</i>	1" ID x 50 ft	317869-50	1" NPTF(f)	1" NPTF(f)	165 lb ( <i>75 kg</i> )	
8080-J	150 psi <i>(10 bar)</i>	1" ID x 50 ft	339634-50	1" NPTF(f)	1" NPTF(f)	165 lb ( <i>75 kg</i> )	

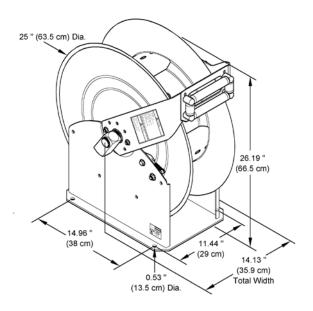
#### **Bare Reels**

Product #	Usage	Usage Max Pressure		Reel Outlet	Weight
7341	Oil/Air/Water	1500 psi <i>(103 bar)</i>	1/2" NPTF(f)	1/2" NPSM(f) Swivel	124 lb <i>(56 kg)</i>
7340	Grease	6000 psi <i>(413 bar)</i>	3/8" NPTF(f)	3/8" NPSM(f) Swivel	123 lb <i>(55 kg)</i>
7342	Fuel	1000 psi <i>(69 bar)</i>	1" NPTF(f)	1" NPSM(f) Swivel	119 lb <i>(54 kg)</i>
<b>7345</b> <sup>(1)(3)</sup>	Oil/Air/Water/Fuel	300 psi <i>(20 bar)</i>	1-1/2" NPTF(f)	1-1/4" NPTF(f)	125 lb <i>(57 kg)</i>
<b>7346</b> <sup>(2)(3)</sup>	Oil/Air/Water/Fuel	300 psi <i>(20 bar)</i>	1-1/2" NPTF(f)	1-1/2" NPTF(f)	125 lb <i>(57 kg)</i>

<sup>(1)</sup>Max hose size 1-1/4" ID x 1-1/2" OD x 50 ft

<sup>(2)</sup>Max hose size 1-1/2" ID x 2" OD x 50 ft

<sup>(3)</sup>Includes Ball Stop



### REELS



#### SHIELDED REELS

Alemite Shielded Reels are ideal for when your workplace is in view of customers and a clean appearance is expected. These reels offer looks and performance to meet the needs of your shop. Placed together in a bank, Alemite Shielded Reels feature a track system for easy installation.

#### FEATURES:

- Stain and impact resistant ABS polymer side panels
- Attractive casing for enhanced professional look
- Track system for quick and easy installation ٠
- Roller guides attached to the hose reel for convenient servicing
- Compatibility Oil, grease, air, water

#### **INCLUDED ITEMS:**

- Hose Reel
- **Delivery Hose** ٠
- Hose Stop
- Union
- 24" (61 cm) Connecting Hose •

ITEMS TO PURCHASE SEPARATELY:

Cabinet

• End P	anels					of cabinets wit end panels)	
		<b>Delivery Hose</b>			Connecting	Connecting Hose <sup>(1)</sup>	
Product #	Max Pressure	Specification	Part #	Outlet	Inlet	Part #	Weight
8079-C	1500 psi <i>(103 bar)</i>	1/2" ID x 30 ft	317813-30	1/2"(m)	1/2"(m)	317813-2	73 lb <i>(33 kg)</i>
8079-D	1500 psi (103 bar)	1/2" ID x 50 ft	317813-50	1/2"(m)	1/2"(m)	317813-2	75 lb (34 kg)

<sup>(1)</sup>Connecting Hose length is 24" *(61 cm)* 

#### Grease

		Delivery Hose			<b>Connecting Ho</b>		
Product #	Max Pressure	Specification	Part #	Outlet	Inlet	Part #	Weight
8079-A	6000 psi <i>(413 bar)</i>	1/4" ID x 30 ft	317874-30	1/4"(f)	3/8"(m)	317876-2	73 lb <i>(33 kg)</i>
8079-B	6000 psi <i>(413 bar)</i>	1/4" ID x 50 ft	317874-50	1/4"(f)	3/8"(m)	317876-2	76 lb <i>(35 kg)</i>

<sup>(1)</sup>Connecting Hose length is 24" (61 cm)

#### Air/Water

		Delivery Hose			<b>Connecting Ho</b>		
Product #	Max Pressure	Specification	Part #	Outlet	Inlet	Part #	Weight
8079-E	300 psi <i>(20 bar)</i>	3/8" ID x 30 ft	317803-30	1/4"(f)	3/8"(m)	317811-2	68 lb <i>(30 kg)</i>
8079-F	300 psi <i>(20 bar)</i>	3/8" ID x 50 ft	317803-50	1/4"(f)	3/8"(m)	317811-2	70 lb <i>(32 kg)</i>

<sup>(1)</sup>Connecting Hose length is 24" (61 cm)





(shown as a single cabinet with end panels)

(shown as a bank







8.38" (21.3 cm)

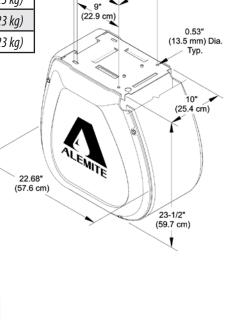
#### **SHIELDED REELS**

#### Bare Reels

Product #	Usage	Max Pressure	Reel Inlet	Reel Outlet	Weight
7335-D	Oil	1500 psi <i>(103 bar)</i>	1/2" NPTF(f)	1/2" NPTF(f) Swivel	50 lb (23 kg)
7334-D	Grease	6000 psi <i>(413 bar)</i>	1/2" NPTF(f)	3/8" NPTF(f) Swivel	50 lb (23 kg)
7336-D	Air/Water	300 psi <i>(20 bar)</i>	1/2" NPTF(f)	3/8" NPTF(f)	50 lb (23 kg)

#### **Cabinets**

Product #	Description	Weight
7331	Cabinet Kit for 1 cabinet hose reel	10.5 lb <i>(4.75 kg)</i>
339371	End panels for 1 bank of cabinet hose reels	5.4 lb (2.45 kg)
339368	Strut for single reel installation	0.5 lb <i>(0.23 kg)</i>



9.69"
 (24.6 cm)

# 

#### IMPORTANT

When ordering shielded reels, the cabinets and panels must be ordered separately as shown in the Cabinets table above. Order a separate cabinet for each reel. The reel product number only includes the reel and hose specified. It does not include the cabinets or panels.

339371





Alemite offers a selection of specialty reels to deliver expected high quality Alemite performance into your specific application.

#### Oxygen/Acetylene

Alemite Oxygen/Acetylene Reels are designed to safely handle volatile elements and to improve the safety of your welding or cutting operation with efficient, neat handling and storage of loose hose.

FEATURES:

- Superior Performance Swivel and reel ball bearings reduce torque load on power spring for smooth retraction every time
- Anti-Lockout Design Ratchet prevents lockup when hose is fully extended, eliminating the need to manually release the pawl at the reel
- Corrosion Resistant Sealed bearings prevent contamination and minimize maintenance, a critical performance factor in dirty environments
- Easy Installation and Maintenance Factory lubricated one piece power spring cassette makes installation and maintenance safe and easy
- Durable Heavy metal arbor design withstands extreme stress and eliminates breakage associated with non-metal and light weight metal arbors
- Adjustable and Versatile 5 position guide arm allows hose to release at an optimum position, narrow design allows for efficient use of available space
- Compatibility Oxygen/Acetylene only
- UL listed

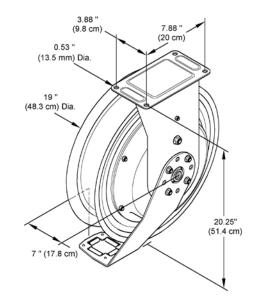
**Oxygen/Acetylene** 



	Delivery Hose				
Product #	Specification	Part #	Connections	Oxy and Ace Inlets	Weight
8071-A	1/4" ID x 30 ft	339539-30	9/16-18"(f)	1/4" NPTF(f)	54 lb <i>(24 kg)</i>
8071-B	1/4" ID x 50 ft	339539-50	9/16-18"(f)	1/4" NPTF(f)	56 lb <i>(25 kg)</i>
8071-D	1/4" ID x 50 ft	339539-50	9/16-18"(f)	1/4" NPTF(f)	57 lb <i>(26 kg)</i>

#### **Bare Reels**

Product #	Reel Inlets	Hose Connections	Weight
7338-B	1/4" NPTF(f)	9/16-18"(f)	44 lb <i>(20 kg)</i>
7338-C	1/4" NPTF(f)	9/16-18"(f)	50 lb <i>(23 kg)</i>



ALEMITE

#### **DEF (Diesel Exhaust Fluid) Hose Reels**

Alemite's heavy duty DEF hose reels are designed and engineered specifically for DEF systems. Reels can be mounted overhead, on the wall, floor or a tank.

#### FEATURES:

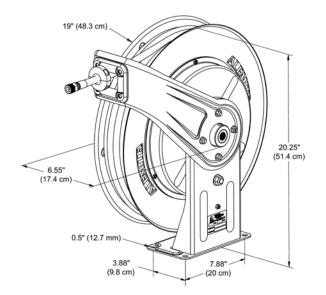
- Easily adjustable guide arm
- Spring powered and self-retracting
- Ratchet type latch •
- Gasket-sealed spring case
- Durable powder coat finish
- Balanced-pressure swivel
- Stainless steel shaft and swivel sealed with Viton<sup>®</sup> o-rings
- Heavy-gauge steel construction
- Adjustable hose stop

#### INCLUDED ITEMS

- **Delivery Hose**
- Hose Stop

#### **DEF Hose Reels**

		Delivery Hose				
Product #	Max Pressure	Specification	Part #	Outlet	Reel Inlet	Weight
8072-A	300 psi <i>(20 bar)</i>	1/2" ID x 30 ft	393539-159	1/2" BSPP	1/2" BSPP	47 lb <i>(21 kg)</i>
8072-B	300 psi <i>(20 bar)</i>	1/2" ID x 50 ft	393539-158	1/2" BSPP	1/2" BSPP	50 lb <i>(23 kg)</i>





SECTION FOUR



#### **COB LED Light Reels**

Alemite COB LED Light Reels for automotive workspaces combine nextgeneration COB (Chip on Board) technology with several robust design features. These reels are built to illuminate the tightest automotive workspaces and withstand the toughest shop conditions.



Product #	Cord Size	Connection Cord Length	Reel Length	Input Volts	Output Light	Weight
8082-A	18 gauge	4 ft (1.2 m)	50 ft <i>(15 m)</i>	125 V	600 Lumens	33 lb <i>(15 kg)</i>

#### **Power Cord Reels**

Alemite Light and Electric Cord reels keep your cords within reach, but safely out of the way, to improve safety, convenience and productivity. NOTE: Power cord reels are not weatherproof.



Product #	Cord Size	Connection Cord Length		Volts	Amperes	Outlet	Weight
7260	12 gauge	5 ft (1.5 m)	45 ft (13.7 m)	115 V	20 amp	Duplex with GFCI	30 lb <i>(14 kg)</i>
7261	10 gauge	5 ft (1.5 m)	50 ft <i>(15 m)</i>	115 V	35 amp	RV Plug	47 lb <i>(21 kg)</i>
7262-A	12 gauge	5 ft (1.5 m)	40 ft <i>(12 m)</i>	115 V	15 amp	Triple	15 lb (7 kg)

#### **Air/Water - Compact Reels**

FEATURES:

ALEMITE

- Polyurethane delivery hose
- Spring-driven retractable hose
- Mounting bracket pivots for ease of use
- Includes hose stop, inlet and outlet hose, and low pressure swivel assembly
- Compatibility Water, washer fluids, antifreeze

	Inside			Thread Size	•	Reel Port		Temperature
Product #	Diameter	Max Pressure	Length	Inlet	Outlet	Inlet Swivel	Outlet	Range
8051-1	5/16"	218 psi <i>(15 bar)</i>	52 ft (16 m)	1/4" NPT(f)	1/4" NPT(m)	3/8" NPT(f)	1/4" NPT(m)	23 to 104 °F
								(-5 to 40 ℃)

**Reel Inlet** 

1/2" NPT(f)

**Reel Outlet** 

1/2" NPT(f)

#### **Hand Crank Reels**

Alemite Hand Crank Reels are designed for heavy duty industrial or outdoor use, where long hose lengths are important.

FEATURES:

Product #

7350

- Adjustable spool rotation drag eliminates hose backlash
- Permanently lubricated dual main bearings
- Full flow shaft and ball bearing swivel
- Lock pin to prevent spool rotation when not in use
- Nickel plated swivel with flouroelastomer O-ring seals

Max Hose

Capacity

1/2" x 100 ft

• Unitized spool construction, with steel drum

Max Pressure

1000 psi (69 bar)



Weight

12 lb (5 kg)



### REELS

SECTION FOUR



#### **HOSE REEL ACCESSORIES**

#### **Hose Reel Hose Stops**

Product #	Hose ID	Weight
337437	.318" to .846" (8 mm to 21.5 mm)	0.2 lb <i>(90 g)</i>
339538	.530" <i>(13.5 mm)</i> (twin line)	0.3 lb <i>(136 g)</i>
339389	<b>39389</b> 1.06" to 1.30" (27 mm to 33mm)	
339389-1	1.39" to 1.55" (35.3 mm to 39.4 mm)	0.8 lb <i>(362 g)</i>
339389-2	1.06" to 1.38" (27 mm to 35 mm) (fuel hose)	0.8 lb <i>(362 g)</i>

337437



#### Swivels Product t

Product #	Usage	Thread	Туре	PSI Rating	Weight
B52750	Grease	1/4" NPTF x 1/2"-27	Straight	10,000 psi <i>(690 bar)</i>	0.3 lbs <i>(136 g)</i>
B52751	Grease	1/4" NPTF x 1/2"-27	90°	10,000 psi <i>(690 bar)</i>	0.6 lbs <i>(272 g)</i>
B52752	Grease	1/4" NPTF x 1/2"-27	Z-Type	10,000 psi <i>(690 bar)</i>	1 lbs <i>(453 g)</i>
54730	Grease	1/8" NPTF x 1/8" NPTF	Straight	10,000 psi <i>(690 bar)</i>	0.3 lbs <i>(136 g)</i>
54732	Grease	1/8" NPTF x 1/8" NPTF	Z-Type	10,000 psi <i>(690 bar)</i>	0.9 lbs <i>(408 g)</i>
B321320	Grease	1/4" NPTF x 1/4" NPTF	Straight	10,000 psi <i>(690 bar)</i>	0.3 lbs <i>(136 g)</i>
B331107	Grease	1/4" NPTF x 1/4" NPTF	Z-Type	10,000 psi <i>(690 bar)</i>	1 lbs <i>(453 g)</i>
51543	Grease	1/2" NPTF x 3/8" NPTF	Z-Type	10,000 psi <i>(690 bar)</i>	1.4 lbs <i>(634 g)</i>
332912	Oil	1/2" NPTF x 1/2" NPTF	Straight	7,000 psi <i>(480 bar)</i>	0.6 lbs <i>(272 g)</i>

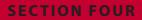
#### **Additional Accessories**

Product #	Description
301980	Swivel
306586	Tire Gauge
51219	Swivel











REELS

#### **HOSE REEL ACCESSORIES**

#### **Oil Hoses**

Product #	Length	Coupling Specification	Hose ID	Working Pressure	Burst Pressure	Weight
317813-2	2 ft (0.61 m)	1/2" NPTF(m) x 1/2" NPTF(m)	1/2"	2000 psi <i>(138 bar)</i>	8000 psi <i>(550 bar)</i>	1 lb <i>(0.5 kg)</i>
317813-5	5 ft (1.5 m)	1/2" NPTF(m) x 1/2" NPTF(m)	1/2"	2000 psi <i>(138 bar)</i>	8000 psi <i>(550 bar)</i>	1.9 lb <i>(0.9 kg)</i>
317813-5F	5.5 ft (1.7 m)	1/2" NPTF(m) x 1/2" NPTF(m)	1/2"	2000 psi <i>(138 bar)</i>	8000 psi <i>(550 bar)</i>	1.9 lb <i>(0.9 kg)</i>
317813-7	7 ft (2.1 m)	1/2" NPTF(m) x 1/2" NPTF(m)	1/2"	2000 psi (138 bar)	8000 psi <i>(550 bar)</i>	2.4 lb (1.1 kg)
317813-15	15 ft <i>(4.6 m)</i>	1/2" NPTF(m) x 1/2" NPTF(m)	1/2"	2000 psi <i>(138 bar)</i>	8000 psi <i>(550 bar)</i>	4.7 lb (2.1 kg)
317813-25	25 ft (7.6 m)	1/2" NPTF(m) x 1/2" NPTF(m)	1/2"	2000 psi <i>(138 bar)</i>	8000 psi <i>(550 bar)</i>	7.4 lb <i>(3.4 kg)</i>
317813-30	30 ft <i>(9.1 m)</i>	1/2" NPTF(m) x 1/2" NPTF(m)	1/2"	2000 psi <i>(138 bar)</i>	8000 psi <i>(550 bar)</i>	8.6 lb <i>(3.9 kg)</i>
317813-50	50 ft <i>(15.2 m)</i>	1/2" NPTF(m) x 1/2" NPTF(m)	1/2"	2000 psi (138 bar)	8000 psi <i>(550 bar)</i>	14.4 lb <i>(6.5 kg)</i>
339684-18	18 ft <i>(5.5 m)</i>	1/2" NPTF(m) x 1/2" NPTF(m)	1/2"	2000 psi <i>(138 bar)</i>	8000 psi <i>(550 bar)</i>	5.2 lb (2.4 kg)

#### **Grease Hoses**

			Hose	Working		
Product #	Length	Coupling Specification	ID	Pressure	Burst Pressure	Weight
317870-50	50 ft <i>(15.2 m)</i>	3/8" NPTF(m) x 1/4" NPTF(f)	3/8"	6400 psi <i>(440 bar)</i>	16,000 psi <i>(1100 bar)</i>	9.3 lb <i>(4.3 kg)</i>
317870-70	70 ft <i>(21.3 m)</i>	3/8" NPTF(m) x 1/4" NPTF(f)	3/8"	6400 psi <i>(440 bar)</i>	16,000 psi <i>(1100 bar)</i>	13 lb <i>(5.9 kg)</i>
317870-80	80 ft <i>(24.4 m)</i>	3/8" NPTF(m) x 1/4" NPTF(f)	3/8"	6400 psi <i>(440 bar)</i>	16,000 psi <i>(1100 bar)</i>	26.3 lb <i>(12 kg)</i>
317874-30	30 ft <i>(9.1 m)</i>	3/8" NPTF(m) x 1/4" NPTF(f)	1/4"	8000 psi <i>(550 bar)</i>	20,000 psi <i>(1375 bar)</i>	7 lb (3.2 kg)
317874-50	50 ft <i>(15.2 m)</i>	3/8" NPTF(m) x 1/4" NPTF(f)	1/4"	8000 psi <i>(550 bar)</i>	20,000 psi <i>(1375 bar)</i>	12 lb (5.5 kg)
317875-1F	1.5 ft <i>(0.5 m)</i>	1/2"-27 NS Taper(f) x 1/2"-27 NS Taper(f)	1/4"	8000 psi <i>(550 bar)</i>	20,000 psi <i>(1375 bar)</i>	0.6 lb <i>(0.3 kg)</i>
317875-7	7 ft (2.1 m)	1/2"-27 NS Taper(f) x 1/2"-27 NS Taper(f)	1/4"	8000 psi <i>(550 bar)</i>	20,000 psi <i>(1375 bar)</i>	2 lb ( <i>1 kg</i> )
317875-10	10 ft <i>(3 m)</i>	1/2"-27 NS Taper(f) x 1/2"-27 NS Taper(f)	1/4"	8000 psi <i>(550 bar)</i>	20,000 psi <i>(1375 bar)</i>	2.6 lb ( <i>1.2 kg</i> )
317875-14	14 ft <i>(4.3 m)</i>	1/2"-27 NS Taper(f) x 1/2"-27 NS Taper(f)	1/4"	8000 psi <i>(550 bar)</i>	20,000 psi <i>(1375 bar)</i>	3.8 lb <i>(1.8 kg)</i>
317875-20	20 ft <i>(6.1 m)</i>	1/2"-27 NS Taper(f) x 1/2"-27 NS Taper(f)	1/4"	8000 psi <i>(550 bar)</i>	20,000 psi <i>(1375 bar)</i>	5.4 lb (2.5 kg)
317875-25	25 ft (7.6 m)	1/2"-27 NS Taper(f) x 1/2"-27 NS Taper(f)	1/4"	8000 psi <i>(550 bar)</i>	20,000 psi <i>(1375 bar)</i>	6.5 lb <i>(3 kg)</i>
317875-30	30 ft <i>(9.1 m)</i>	1/2"-27 NS Taper(f) x 1/2"-27 NS Taper(f)	1/4"	8000 psi <i>(550 bar)</i>	2,0000 psi <i>(1375 bar)</i>	8 lb (3.7 <i>kg</i> )
317875-40	40 ft <i>(12.2 m)</i>	1/2"-27 NS Taper(f) x 1/2"-27 NS Taper(f)	1/4"	8000 psi <i>(550 bar)</i>	20,000 psi <i>(1375 bar)</i>	9.8 lb <i>(4.5 kg)</i>
317875-50	50 ft <i>(15.2 m)</i>	1/2"-27 NS Taper(f) x 1/2"-27 NS Taper(f)	1/4"	8000 psi <i>(550 bar)</i>	20,000 psi <i>(1375 bar)</i>	13.2 lb <i>(6 kg)</i>
317875-70	70 ft <i>(21.3 m)</i>	1/2"-27 NS Taper(f) x 1/2"-27 NS Taper(f)	1/4"	8000 psi <i>(550 bar)</i>	20,000 psi <i>(1375 bar)</i>	17.7 lb (8. <i>1 kg)</i>
317876-5	5 ft (1.5 m)	3/8" NPTF(m) x 3/8" NPTF(m)	1/4"	8000 psi <i>(550 bar)</i>	20,000 psi <i>(1375 bar)</i>	3 lb (1.4 kg)
317878-10	10 ft <i>(3 m)</i>	1/2"-27 NS Taper(f) x 1/2"-27 NS Taper(f)	3/8"	8000 psi <i>(550 bar)</i>	20,000 psi <i>(1375 bar)</i>	3.8 lb <i>(1.8 kg)</i>
317878-50	50 ft <i>(15.2 m)</i>	1/2"-27 NS Taper(f) x 1/2"-27 NS Taper(f)	3/8"	6400 psi <i>(440 bar)</i>	16,000 psi <i>(1100 bar)</i>	18 lb <i>(8.2 kg)</i>
317882-7	7 ft (2.1 m)	3/8" NPTF(m) x 3/8" NPTF(m)	3/8"	6400 psi <i>(440 bar)</i>	16,000 psi <i>(1100 bar)</i>	2.9 lb <i>(1.4 kg)</i>





### **HOSE REEL ACCESSORIES**

#### **Air/Water Hoses**

Product #	Length	Coupling Specification	Hose ID	Working Pressure	Burst Pressure	Weight
317803-3	3 ft <i>(0.9 m)</i>	1/4" NPTF(m) x 1/4" NPTF(m)	3/8"	300 psi <i>(20 bar)</i>	800 psi <i>(55 bar)</i>	0.7 lb <i>(0.4 kg)</i>
317803-7	7 ft (2.1 m)	1/4" NPTF(m) x 1/4" NPTF(m)	3/8"	300 psi <i>(20 bar)</i>	800 psi <i>(55 bar)</i>	1 lb <i>(0.5 kg)</i>
317803-25	25 ft (7.6 m)	1/4" NPTF(m) x 1/4" NPTF(m)	3/8"	300 psi <i>(20 bar)</i>	800 psi <i>(55 bar)</i>	3.2 lb (1.5 kg)
317803-30	30 ft <i>(9.1 m)</i>	1/4" NPTF(m) x 1/4" NPTF(m)	3/8"	300 psi <i>(20 bar)</i>	800 psi <i>(55 bar)</i>	4.1 lb <i>(1.9 kg)</i>
317803-40	40 ft <i>(12.2 m)</i>	1/4" NPTF(m) x 1/4" NPTF(m)	3/8"	300 psi <i>(20 bar)</i>	800 psi <i>(55 bar)</i>	5.4 lb (2.5 kg)
317803-50	50 ft (15.2 m)	1/4" NPTF(m) x 1/4" NPTF(m)	3/8"	300 psi <i>(20 bar)</i>	800 psi <i>(55 bar)</i>	8.9 lb <i>(4.1 kg)</i>
317807-5F	5.5 ft (1.7 m)	3/8" NPTF(m) x 1/4" NPTF(m)	1/2"	300 psi <i>(20 bar)</i>	800 psi <i>(55 bar)</i>	1.6 lb <i>(0.8 kg)</i>
317809-5F	5.5 ft (1.7 m)	1/2" NPTF(m) x 1/4" NPTF(f)	1/2"	300 psi <i>(20 bar)</i>	800 psi <i>(55 bar)</i>	1.6 lb <i>(0.8 kg)</i>
317811-5	5 ft (1.5 m)	1/2" NPTF(m) x 1/2" NPTF(m)	1/2"	300 psi <i>(20 bar)</i>	800 psi <i>(55 bar)</i>	1.3 lb <i>(0.6 kg)</i>
317811-15	15 ft <i>(4.6 m)</i>	1/2" NPTF(m) x 1/2" NPTF(m)	1/2"	300 psi <i>(20 bar)</i>	800 psi <i>(55 bar)</i>	4.3 lb (2 kg)
317811-50	50 ft (15.2 m)	1/2" NPTF(m) x 1/2" NPTF(m)	1/2"	300 psi <i>(20 bar)</i>	800 psi <i>(55 bar)</i>	10 lb <i>(4.6 kg)</i>
317811-80	80 ft <i>(24.4 m)</i>	1/2" NPTF(m) x 1/2" NPTF(m)	1/2"	300 psi <i>(20 bar)</i>	800 psi <i>(55 bar)</i>	20.4 lb <i>(9.3 kg)</i>

#### **Fuel Hoses**

Product #	Length	Coupling Specification	Hose ID	Working Pressure	Burst Pressure	Weight
317868-30	30 ft <i>(9.1 m)</i>	3/4" NPTF(m) x 3/4" NPTF(m)	3/4"	1500 psi <i>(103 bar)</i>	5000 psi <i>(345 bar)</i>	14 lb <i>(6.3 kg)</i>
317869-50	50 ft <i>(15.2 m)</i>	1" NPTF(m) x 1" NPTF(m)	1"	1000 psi <i>(69 bar)</i>	4000 psi <i>(276 bar)</i>	32.6 lb <i>(14.8 kg)</i>

#### **Welding Hoses**

Product #	Length	<b>Coupling Specification</b>	Hose ID	Working Pressure
339539-50	50 ft (15.2 m)	9/16"-18(f)	1/4" Twin	200 psi <i>(14 bar)</i>

**SECTION FIVE** 



### **CONTROL VALVES AND METERS**



- Meters
- ▶ High Volume
- Control Valves
- Miscellaneous
- Lube Dispensing Stations
- Accessories

Alemite Control Valves and Meters offer consistent, reliable and accurate dispensing of fluids. Each item offers a proven, ergonomic design for simple and comfortable use. They can be used to dispense oil, grease, automatic transmission fluid, and other petroleum based products.



#### **METERS**

Alemite Electronic and Mechanical Meters provide consistent, reliable performance for dispensing applications.

#### Electronic

The versatile Alemite Electronic Meter is designed for accurate, high volume dispensing of a wide range of fluids.

FEATURES:

- Electronic digital readout
- Ergonomic trigger design for easy dispensing
- Rubber guard to protect meter from damage
- Programmable to measure in pints, quarts, gallons or liters
- Displays current fluid delivery, and registers total amount of fluid used
- Easy to calibrate no disassembly required
- Uses 2 standard AAA batteries, replaceable with a coin screw on back of meter
- Low battery indicator
- 1/2" NPT(f) Inlet
- Fluid compatibility: oil, gear oil, transmission fluid, antifreeze antifreeze concentrate only, not compatible with water/antifreeze mixture

Product #	Description	Measures	Totalizes	Extension	Non-drip tip	Weight
3670	Electronic meter	Quart	Gallon	Rigid	Automatic	3 lb <i>(1.4 kg)</i>
3670-B	Electronic meter	Quart	Gallon	Rigid	Manual	3 lb <i>(1.4 kg)</i>
3671	Electronic meter	Quart	Gallon	Flexible	Automatic	3 lb <i>(1.4 kg)</i>
3671-B	Electronic meter	Quart	Gallon	Flexible	Manual	3 lb <i>(1.4 kg)</i>
3673	Electronic meter	Pint	Gallon	Rigid	Automatic	3 lb <i>(1.4 kg)</i>
3674-C	Electronic meter	Gallon	Gallon	Rigid	High-volume manual	3 lb <i>(1.4 kg)</i>
3679	In-line electronic meter	Quart	Gallon	-	_	0.83 lb <i>(0.4 kg)</i>





#### **METERS**

#### **Electronic Preset**

Alemite's Electronic Preset Meter provides for fluid dispensing with the accuracy of electronic sensing.

#### FEATURES:

- Oval gear meter design for high count precision and low flow resistance
- Automatically shuts off when the preset fluid amount has been dispensed
- Emergency manual shut off and manual mode for "topping off"
- Customizable features include automatic reset of batch total, calibration, and precision stopping calibration
- Stores up to 6 preset quantities, plus last quantity
- 7 digit accumulative totalizer provides total for life of the meter
- Extension has 5 pre-set positions within a 75 degree range for easy dispensing. Locking extension can only be moved by pushing the safety release button
- 1/2" NPT(f) Inlet
- Uses 4 standard AA batteries
- Low battery indicator
- Fluid compatibility: oil, gear oil, transmission fluid, antifreeze antifreeze concentrate only, not compatible with water/antifreeze mixture

Product #	Description	Measures	Totalizes Extension		Non-drip tip	Weight
3640-3	Electronic preset meter	Quart, Pint, Gallon, Liter	Gallon, Liter	Rigid	Automatic	3 lb (1.4 kg)
3641-3	Electronic preset meter	Quart, Pint, Gallon, Liter	Gallon, Liter	Flexible Automatic		3 lb (1.4 kg)
3643-3	Electronic preset meter	Quart, Pint, Gallon, Liter	Gallon, Liter	Rigid	Automatic/Manual lock	3 lb (1.4 kg)
3644-C3	Electronic preset meter	Quart, Pint, Gallon, Liter	Gallon, Liter	Rigid	Manual high volume	3 lb (1.4 kg)
3645-C3 Electronic preset meter		Quart, Pint, Gallon, Liter	Gallon, Liter	Flexible	Manual high volume	3 lb (1.4 kg)



#### METERS

#### **Electronic Grease**

The Alemite Electronic Grease Meter works with virtually any type of grease dispensing valve or grease gun. This in-line meter provides accurate and reliable grease delivery, optimizing lubrication consumption while ensuring components receive appropriate lubrication.

#### FEATURES:

- Resettable, easy to read LCD indicates batch and cumulative totals
- Oval gear technology
- Accurately displays amount of grease dispensed, allowing user to deliver required lubrication
- Decreases lubricant waste
- Accuracy: +/- 3%

#### REQUIRES ADAPTER KIT

- Battery Powered Gun Kit: 340062
- 500 Series Manual Gun Kit: 41531
- 6320-3 Control Valve Kit: 327899-3
- 6243-J3 and 6679-J3 Gun Kit: 306722

Product #		Flow Rate (per minute)	Thread Sizes	Battery	Unit of Measure	Weight
3530	10,000 psi <i>(700 bar)</i>	0.2 - 5.5 lb <i>(0.09 - 2.5 kg)</i>	1/8" NPTF(f) in and out	2 x 1.5V Size N	Ounce, Pound	1.2 lb <i>(0.5 kg)</i>
3530-A	10,000 psi <i>(700 bar)</i>	0.2 - 5.5 lb <i>(0.09 - 2.5 kg)</i>	1/8" NPTF(f) in and out	2 x 1.5V Size N	Gram, Kilogram	1.2 lb <i>(0.5 kg)</i>
3530-B	10,000 psi <i>(700 bar)</i>	0.4 - 11 lb <i>(0.18 - 5 kg)</i>	1/4" NPTF(f) in and out	2 x 1.5V Size N	Ounce, Pound	1.2 lb <i>(0.5 kg)</i>
3530-C	10,000 psi <i>(700 bar)</i>	0.4 - 11 lb <i>(0.18 - 5 kg)</i>	1/4" NPTF(f) in and out	2 x 1.5V Size N	Gram, Kilogram	1.2 lb <i>(0.5 kg)</i>





AI FMITE



#### **METERS**

#### Mechanical

Alemite Mechanical Meters feature a classic dial design to accurately measure and totalize fluids dispensed.

FEATURES:

- Large, easy to read dial face
- Totalizer keeps lifetime record of fluid dispensed
- Includes internal filter screen to prevent contaminants from entering the meter
- 1,000 psi (69 bar) maximum operating pressure
- Fluid compatibility Oil, gear oil, ATF
- <sup>1</sup>/<sub>2</sub>" NPT(f) Inlet



Э	6	ο	E		С.
2	Ο	O		-	Г.

Product #	Dial Registers	Fluids	Odometer Registers	Dial Range	Extension	Non-Drip Tip	Weight
3685-A	Liter	Oil	Liter	Liter (0-10)	Flexible	Automatic	5 lb (2.3 kg)
3685-B	Quart	Oil	Gallon	Quart (0-16)	Rigid	Automatic	5 lb (2.3 kg)
3685-F	Quart	Oil	Gallon	Quart (0-16)	Flexible	Manual	5 lb (2.3 kg)
3685-G	Quart	Oil	Quart	Quart (0-16)	Flexible	Manual	5 lb (2.3 kg)
3685-M	Quart	Oil	Liter	Liter (0-10)	Rigid	Automatic	5 lb (2.3 kg)
3686-B	Quart	ATF	Gallon	Quart (0-16)	Flexible	Automatic	5 lb (2.3 kg)

#### **METERS**

#### **Mechanical Preset**

Alemite Mechanical Preset Meters feature a classic dial design to accurately measure and totalize fluid dispensed, where automatic fill capability is important.

#### FEATURES:

- Large, easy to read dial face
- Meter automatically shuts off when preset amount has been dispensed
- Latch control permits shut off during operation
- 1000 psi (69 bar) maximum operating pressure
- Non-drip nozzle included
- Fluid compatibility Oil, gear oil, ATF
- Valve inlet: 1/2" NPTF(f) with swivel



#### 3690-C

Product #	Dial Registers	Fluids	Odometer Registers	Dial Range	Extension	Non-Drip Tip	Weight
3690-C	Quart	Gear oil, motor oil, ATF	Gallon	Quart (0-60)	Rigid	Manual high volume	5.1 lb <i>(2.3 kg)</i>
3691-C	Gallon	Gear oil, motor oil, ATF	Gallon	Gallon (0-15)	Rigid	Manual high volume	5.1 lb <i>(2.3 kg)</i>
3692-C	Quart	Antifreeze	Quart	Quart (0-60)	Rigid	Manual high volume	5.1 lb (2.3 kg)
3693-C	Liter	Gear oil, motor oil, ATF	Liter	Liter (0-60)	Rigid	Manual high volume	5.1 lb (2.3 kg)
3696-C	Quart	Gear oil, motor oil, ATF	Quart	Quart (0-16)	Rigid	Manual high volume	5.1 lb (2.3 kg)





#### **METERS**

#### **Odometer-Style Mechanical Meters**

The Alemite 3575 series of mechanical meters is suitable for indoor or outdoor fluid dispensing applications. Available in versions offering either quart or liter measurement, the meters feature an odometerstyle display. The lightweight mechanical meters have a non-resettable totalizer that enables tracking of product usage over time.

#### FEATURES:

- Available with flexible or rigid extension
- Adapter for connecting extension in 90-degree configuration
- Available in quart or liter measurements
- 6-digit accumulative totalizer; plus 4-digit resettable batch totalizer with push-button reset
- Automatic non-drip nozzle with thermal expansion piston to prevent drips
- Oval gear mechanism for optimum accuracy across a broad range of viscosities
- Trigger lock for hands-free dispensing
- Lever guard

Product #	Dial Registers	Fluids <sup>(1)</sup>	Flow Rate	Swivel Inlet	Extension Type	Maximum Working Pressure	Weight
3575-A	Quart	Oils up to SAE 140, ATFs, gear oils and ready-to-use engine coolants	0.26 to 8 gal./min.	1/2"	Rigid	1,500 psi <i>(103.5 bar)</i>	2.6 lb <i>(1.2 kg)</i>
3575-B	Quart	Oils up to SAE 140, ATFs, gear oils and ready-to-use engine coolants	0.26 to 8 gal./min.	1/2"	Flexible	1,500 psi <i>(103.5 bar)</i>	2.6 lb <i>(1.2 kg)</i>
3575-C	Liter	Oils up to SAE 140, ATFs, gear oils and ready-to-use engine coolants	1 to 30 liter/min.	1/2"	Rigid	1,500 psi <i>(103.5 bar)</i>	2.6 lb <i>(1.2 kg)</i>
3575-D	Liter	Oils up to SAE 140, ATFs, gear oils and ready-to-use engine coolants	1 to 30 liter/min.	1/2"	Flexible	1,500 psi <i>(103.5 bar)</i>	2.6 lb (1.2 kg)

<sup>(1)</sup> Not to be used for concentrates



#### **SECTION FIVE**

### **CONTROL VALVES AND METERS**

#### **HIGH VOLUME**

Alemite High Volume Control Valves and Meters will transfer fluids at very high flow rates of up to 30 gallons (80 liters) per minute and with operating pressures up to 1500 psi (103 bar) and 1,000 psi (70 bar) with meter. The rugged metal construction is designed to handle tough work environments.

#### 3/4" Control Valves

FEATURES:

- Available with flexible or rigid extension
- Nozzle tip with automatic on/manual off
- <sup>3</sup>/<sub>4</sub>" NPTF(f) inlet, with swivel
- Lever locking handle
- Lever guard
- Operating temperature 22 to 122 °F (-5 to 50 °C)



3572-B

ALEMITE

Product #	Description	Rate (per minute)	Fluids	Extension	Non-Drip Tip	Weight
3572-A	Control Valve, non-metered	22 gallon (83 liter)	Oil	Rigid	Semi-Automatic	4.2 lb <i>(1.9 kg)</i>
3572-B	Control Valve, non-metered	22 gallon (83 liter)	Oil	Flexible	Semi-Automatic	4.2 lb <i>(1.9 kg)</i>



#### **HIGH VOLUME**

#### 3/4" Metered Control Valves

FEATURES:

- Available with flexible or rigid extension
- Nozzle tip with automatic on/manual off
- ¾" NPTF(f) inlet, with swivel
- Lever locking handle
- Lever guard
- Operating temperature -22 to 122 °F (-5 to 50 °C)
- Meter uses 2 AAA batteries



Product #	Description	Rate (per minute)	Fluids	Measures	Totalizes	Extension	Non-Drip Tip	Battery	Weight
3573-A	Control Valve w/ Electronic Meter	16 gallon <i>(60 liter)</i>	Oil	Pint, Quart, Gallon, Liter	Gallons, Liters	Rigid	Semi- Automatic	2 x AAA	6.4 lb <i>(2.9 kg)</i>
3573-B	Control Valve w/ Electronic Meter	16 gallon <i>(60 liter)</i>	Oil	Pint, Quart, Gallon, Liter	Gallons, Liters	Flexible	Semi- Automatic	2 x AAA	6.6 lb <i>(3.0 kg)</i>
3579	Electronic Meter, 3/4" NPT(f)	16 gallon <i>(60 liter)</i>	Oil	Pint, Quart, Gallon, Liter	Gallons, Liters	-	-	2 x AAA	1.2 lb <i>(0.5 kg)</i>



#### **CONTROL VALVES**

Alemite Control Valves provide consistent, long lasting performance in dispensing oil and other fluids.

#### **High Pressure Grease Valve**

Alemite's High Pressure Control Valve provides continuous flow with the trigger fully depressed, and delivers measured, pre-set amounts with the trigger partially depressed.



Product #	Description	Material Inlet	Pressure	Weight
6320-3	High Pressure Control Valve	1/4" NPTF(f)	7,500 psi <i>(517 bar)</i>	2.8 lb (1.3 kg)
6320-A	High Pressure Control Valve with flexible hose and 6304-B Large Hydraulic Coupler	1/4" NPTF(f)	5,000 psi (344 bar)	2.8 lb (1.3 kg)
6320-B	High Pressure Control Valve with flexible hose and 308730 Small Hydraulic Coupler	1/4" NPTF(f)	5,000 psi <i>(344 bar)</i>	2.8 lb (1.3 kg)
343096	Whip Hose Conversion Kit for 6320-3	1/8" NPTF(m)	5,000 psi <i>(344 bar)</i>	1.0 lb <i>(0.5 kg)</i>



#### **High Volume Grease Valve**

The Alemite High Volume Control Valve is designed for medium pressure, high volume use, and is an ideal choice for transferring grease from bulk containers.

Product #	Description	Material Outlet	Material Inlet	Pressure	Weight
6438	High Volume Control Valve	1/4"' NPTF(f)	3/8" NPTF(f)	5,000 psi <i>(344 bar)</i>	2.4 lb <i>(1.1 kg)</i>



#### **CONTROL VALVES**

#### **Oil Valves**

Alemite Control Valves for oil and other fluids are available with a variety of nozzles to meet your specific application needs.

FEATURES:

- Ergonomic trigger design for easy operation, reducing operator fatigue
- Locking mechanism to allow free flow dispensing
- Cam piston design for consistent operation
- Push to open trigger prevents inadvertent dispensing of fluid



7498

Product #	Description	Material Inlet	Extension	Non-Drip Tip	Max Pressure	Min Pressure	Weight
339100	Non-metered control valve	1/2" NPTF(f)	-	-	1,500 psi <i>(103 bar)</i>	30 psi <i>(2 bar)</i>	1.5 lb <i>(0.7 kg)</i>
7492	Non-metered control valve	1/2" NPTF(f)	Rigid	Automatic/ Manual lock	1,500 psi <i>(103 bar)</i>	30 psi <i>(2 bar)</i>	2.6 lb (1.1 kg)
7498	Non-metered control valve	1/2" NPTF(f)	Rigid	Automatic	1,500 psi <i>(103 bar)</i>	60 psi <i>(4 bar)</i>	2.6 lb <i>(1.1 kg)</i>
7498-A	Non-metered control valve	1/2" NPTF(f)	Flexible	Automatic	1,500 psi <i>(103 bar)</i>	60 psi <i>(4 bar)</i>	2.6 lb (1.1 kg)
7498-C	High-volume control valve	1/2" NPTF(f)	Rigid	Manual high volume	1,500 psi <i>(103 bar)</i>	30 psi <i>(2 bar)</i>	2.8 lb (1.3 kg)
7836-C1	High-volume control valve	1/2" NPTF(f)	-	-	2,000 psi (138 bar)	30 psi <i>(2 bar)</i>	2.7 lb (1.2 kg)



#### **MISCELLANEOUS**

#### **Non-Drip Nozzles**

Alemite Non-Drip Nozzles help prevent drips and spills, for a cleaner, safer work space. The nozzles are available with an automatic shut off, or manual twist lock mechanism.

Product #	Description	Used with	Thread Sizes
B339800	Automatic assembly (blister pack)	3620 series, 3621, 3621-A, 3622, 3622-A, 3640 series, 3641-1, 3686-1, 3686-B, 3670, 3671, 3671-A, 3672, 3673, 7948	1/4" NPTF(f)
339084	Manual	3620-В, 3621-В, 3641-В1, 3670-В, 3671-В, 3685-Ј, 3685-F, 3685-G	1/4" NPTF(f)
340084	Manual high-volume	3624-C, 3644-C1, 3674-C, 3691-C, 3690 series, 7498-C	1/2" NPTF(f)

#### Water Bib (BSWA321)

Alemite's Water Bib manual dispensing valve is suitable for dispensing water, antifreeze, or windshield washer fluid. Inlet size is 1/4" (6 mm).





#### LUBE DISPENSING STATIONS

#### **Oil Bar and Spigots**

Alemite's new oil bar line includes a compact, modular oil bar capable of accommodating up to three spigots. Locking and non-locking spigots are available for use with the unit. A brass flow control valve is offered to control pressure and flow at the spigot, and an optional inline digital meter measures fluid.

FEATURES:

- Steel construction
- Modular design
- 3-spigot capacity
- 2.9 gallon (11 liter) removable reservoir/drain
- Hole knockouts for inline digital meter
- Overall dimensions: 33.39" (85 cm) tall x 19.69" (50 cm) wide x 3.94" (10 cm) deep; 14.36" (36 cm) deep with removable reservoir



343090



343091, 343092 or 343259





343093

3679

Product #	Description	Outlet	Inlet	Max Pressure	Flow Range (per minute)		
343090	Oil Bar	-	-	_	-		
343091-1	Spigot with Locking Lever, with Hydraulic and Other Medium-Viscosity Oils up to SAE 90	-	1/2" NPT(f), 3/4" NPT(m)	750 psi <i>(52 bar)</i>	-		
343092-1	Spigot with Non-Locking Lever, Compatible with Hydraulic and Other Medium-Viscosity Oils up to SAE 90	-	1/2" NPT(f), 3/4" NPT(m)	750 psi <i>(52 bar)</i>	_		
343259	Spigot with Non-Locking Lever, Compatible with Washer Fluid and Antifreeze	-	1/2" NPT(f), 3/4" NPT(m)	750 psi <i>(52 bar)</i>	_		
343093	Flow Control Valve, Brass Construction	1/2"-14 NPT	1/2"-14 NPT	2,000 psi <i>(138 bar)</i>	15 gallon <i>(56 liter)</i>		
3679	Inline Meter, Registers in Pints, Quarts, Gallons or Liters; Requires Installation Kit #343098	1/2" NPTF	1/2" NPTF	1,000 psi <i>(69 bar)</i>	.25 to 8 gallon <i>(1 to 30 liter)</i>		
343098	Installation kit, use to connect spigot into inline meter; includes 45° street elbows (2), close nipple, special street elbow						

#### **SECTION FIVE**

### **CONTROL VALVES AND METERS**



#### ACCESSORIES

#### **Additional Accessories**

Product #	Description
301980	Swivel
306586	Tire Gauge
317850-1	12" Whip Hose
321206	Low Level Shut Off
340062	Grease Meter Adapter Kit 575 & 585 to use 3530 Series grease gun
340276	Swivel Assembly For 7371, 7372
340349	Insert, Coupler, Bpg grubber - Nitrile 70 Duro
340741	Switch, Speed Control
391421	Air Pressure Gauge
41531	Male Adapter
42763	Pipe Coupling
42802	Pipe Coupling
51219	Swivel
6067-1	Hi-Lo Adapter
6239	Push Type Adapter Use B6239
6278	Hydraulic Extension
6764-4	Drum Carrier
6783	Adapter, Bulk Packed
7542	Hose Assembly
A908-A	Hose with Pin Coupler
B308730	Coupler
В6304-В	Hydraulic Coupler Blister Pack
B6304-C	Hydraulic Coupler Blister Pack
B6509-D	Swivel Coupler Blister Pack
В6509-Е	Swivel Coupler Blister Pack

#### **Additional Hoses**

Product #	Description	Coupling Specification	Hose ID
317811-100	Hose LP	1/2" x 1/2"(m)	1/2"
317813-1	Hose MP	1/2" x 1/2" (m)	1/2"
317813-100	Hose MP	1/2" x 1/2"(m)	1/2"
317813-80	Hose MP	1/2" x 1/2" (m)	1/2"
317860-1	Hose MP	1/4" x 1/4" (m)	1/4" x 12" <i>(30 cm)</i>
317882-2	Hose HP	3/8" x 3/8" (m)	3/8"
317898-5	Hose suction	3/4" (m) x 1" (m)	3/4"

**SECTION SIX** 



### **BULK FLUID PACKAGES**



- ▶ Tank Packages
- Trolley Packages
- ▶ Equipment Packages

Alemite offers a durable line of bulk fluid products, including tank and trolley packages. Designed for customer convenience, these packaged products come complete with all necessary components for efficient and economical bulk fluid handling.

# **BULK FLUID PACKAGES**



#### **TANK PACKAGES**

Combining quality Alemite products, these durable tank packages come complete with pumps, hose reels, meters and all necessary hardware. You can rely on Alemite to provide you with the ideal system to meet your needs.

#### 1000 Series Bench-Top Tank Package

FEATURES:

- Ideal for motor oils and hydraulic oils in busy garages and shops
- UL-listed tank in single- or double-wall construction
- Rectangular bench-top tank provides useable work space

PACKAGE INCLUDES:

- 5:1 ratio RAM pump
- Heavy-duty reel with 50-foot delivery hose
- Filter/Regulator
- Bench-top tank with sight gauge
- All necessary connection hoses and hardware
- Package-specific meters:
  - Electronic meter with rigid extension and automatic, non-drip nozzle (3670)
  - Electronic meter with flexible extension and automatic, non-drip nozzle (3671)
  - Mechanical meter with flexible extension and manual nozzle (3685-F)
  - Electronic pre-set meter with rigid extension and high-volume, manual nozzle (3644-C2)

Part Number	Tank Type	Dimensions – L×D×H	Capacity	Pump	Reel	Meter
1010-ER	Single-wall	74" x 38" x 42"	300 gallon (1,134 liter)	5:1	8078-D	3670
1010-ER-DW	Double-wall	73" x 38.75" x 42.25"	300 gallon (1,134 liter)	5:1	8078-D	3670
1010-E	Single-wall	74" x 38" x 42"	300 gallon (1,134 liter)	5:1	8078-D	3671
1010-E-DW	Double-wall	73" x 38.75" x 42.25"	300 gallon (1,134 liter)	5:1	8078-D	3671
1010-Q	Single-wall	74" x 38" x 42"	300 gallon (1,134 liter)	5:1	8078-D	3685-F
1010-Q-DW	Double-wall	73" x 38.75" x 42.25"	300 gallon (1,134 liter)	5:1	8078-D	3685-F
1011-E	Single-wall	74" x 38" x 42"	300 gallon (1,134 liter)	5:1	8078-D	3644-C2
1011-E-DW	Double-wall	73" x 38.75" x 42.25"	300 gallon (1,134 liter)	5:1	8078-D	3644-C2

All 1000 series bench-top tank packages come assembled except for sight gauge and filter regulator.

#### NOTE

1000 series Bench Top Tank packages for North American continental USA and Canadian sales regions only.

**SECTION SIX** 



### **BULK FLUID PACKAGES**

#### **TANK PACKAGES**

#### **1300 Series Rectangular Tank Package**

#### FEATURES:

- Ideal for motor oils and hydraulic oils in shops where space is a concern
- UL-listed tank in single- or double-wall construction

#### PACKAGE INCLUDES:

- 5:1 ratio RAM pump
- Heavy-duty reel with 50-foot delivery hose
- Filter/Regulator
- Rectangular tank with sight gauge
- All necessary connection hoses and hardware
- Package-specific meters:
  - Electronic meter with rigid extension and automatic, non-drip nozzle (3670)
  - Electronic meter with flexible extension and automatic, non-drip nozzle (3671)
  - Mechanical meter with flexible extension and manual nozzle (3685-F)
  - Electronic pre-set meter with rigid extension and high-volume, manual nozzle (3644-C2)

Part Number	Tank Type	Dimensions – L×D×H	Capacity	Pump	Reel	Meter
1300-50ER	Single-wall/Horizontal	62" x 24.3" x 52.6"	300 gallon (1,134 liter)	5:1	8078-D	3670
1300-50ER-DW	Double-wall/Horizontal	65.4" x 26" x 52.9"	300 gallon (1,134 liter)	5:1	8078-D	3670
1300U-50ER	Single-wall/Vertical	50.3" x 24.3" x 64.4"	300 gallon (1,134 liter)	5:1	8078-D	3670
1300U-50ER-DW	Double-wall/Vertical	53.5" x 26" x 64.7"	300 gallon (1,134 liter)	5:1	8078-D	3670
1300-50E	Single-wall/Horizontal	62" x 24.3" x 52.6"	300 gallon (1,134 liter)	5:1	8078-D	3671
1300-50E-DW	Double-wall/Horizontal	65.4" x 26" x 52.9"	300 gallon (1,134 liter)	5:1	8078-D	3671
1300U-50E	Single-wall/Vertical	50.3" x 24.3" x 64.4"	300 gallon (1,134 liter)	5:1	8078-D	3671
1300U-50E-DW	Double-wall/Vertical	53.5" x 26" x 64.7"	300 gallon (1,134 liter)	5:1	8078-D	3671
1300-50Q	Single-wall/Horizontal	62" x 24.3" x 52.6"	300 gallon (1,134 liter)	5:1	8078-D	3685-F
1300-50Q-DW	Double-wall/Horizontal	65.4" x 26" x 52.9"	300 gallon (1,134 liter)	5:1	8078-D	3685-F
1300U-50Q	Single-wall/Vertical	50.3" x 24.3" x 64.4"	300 gallon (1,134 liter)	5:1	8078-D	3685-F
1300U-50Q-DW	Double-wall/Vertical	53.5" x 26" x 64.7"	300 gallon (1,134 liter)	5:1	8078-D	3685-F
1300-50EP	Single-wall/Horizontal	62" x 24.3" x 52.6"	300 gallon (1,134 liter)	5:1	8078-D	3644-C2
1300-50EP-DW	Double-wall/Horizontal	65.4" x 26" x 52.9"	300 gallon (1,134 liter)	5:1	8078-D	3644-C2
1300U-50EP	Single-wall/Vertical	50.3" x 24.3" x 64.4"	300 gallon (1,134 liter)	5:1	8078-D	3644-C2
1300U-50EP-DW	Double-wall/Vertical	53.5" x 26" x 64.7"	300 gallon (1,134 liter)	5:1	8078-D	3644-C2

Assembly required on all 1300 series rectangular tank packages.

#### NOTE

1300 series rectangular tank packages for North American continental USA and Canadian sales regions only.



# **BULK FLUID PACKAGES**



#### **TROLLEY PACKAGES**

Alemite's premium lube trolley package comes complete with all components needed for portably dispensing oil or grease directly from 55 gallon or 400 pound drums. Featuring a pneumatically operated Alemite pump, durable hose reel and electronic meter for oil or high pressure control valve for grease, these lube trolleys can be used to service a full range of vehicles, as well as industrial and machinery processes.

#### **Premium Lube Trolley Packages**

#### FEATURES:

- Designated space for hose reel
- Pivoting back wheels for easy movement
- Arm extends to hold control valve or meter
- Pivoting handle allows operator to manually move cart or attach it to motorized cart

#### **Oil Package Specifications (343509)**

- 3:1 RAM pump with 338147-4 downtube for 55 gallon drums (9918-A)
- Heavy-duty reel with 30 ft hose (7335-B)
- Electronic meter with flexible extension measures pints, quarts, gallons or liters (3671)
- Air control with filter/regulator/gauge (7936)

#### **Grease Package Specifications (343510)**

- 50:1 RAM pump with cover and follower for 400 pound drums (9979-A)
- Hose reel with 30 ft, high-pressure hose (7334-B)
- Heavy-duty control valve (6320-3) with universal swivel (B331107)
- Air control with filter/regulator/gauge (7936)



#### NOTE

Lube trolley packages North American continental and Canadian sales regions only.

www.alemite.com

#### SECTION SIX



### **BULK FLUID PACKAGES**

#### **EQUIPMENT PACKAGES**

For installation on customer supplied tanks and totes.

#### **Tote Mounting Packages**

### 275 Gallon Tote Mounting Package (1450-IBC) 330 Gallon Tote Mounting Package (1460-IBC)

Includes model 9968 RAM 5:1 pump, mounting brackets for reel and pump to attach to steel frame of tote, connector hoses, filter regulator and sight gauge.



(Tote not included; Reel and meter sold separately.)

#### **Tankless Equipment Packages**

#### **Tankless Equipment Package** - Rigid Meter Extension (343076)

#### INCLUDES

- RAM 5:1 pump (9968)
- 1/2" by 50 ft oil reel with 2 ft oil connecting hose (8078-D)
- Electronic meter with rigid extension and auto nozzle (3670)
- <sup>1</sup>/<sub>4</sub>" filter/regulator (7936)



#### **Tankless Equipment Package** - Flexible Meter Extension (343077)

#### INCLUDES

- RAM 5:1 pump (9968)
- $\frac{1}{2}$ " by 50 ft oil reel with 2 ft oil connecting hose (8078-D)
- Electronic meter with flexible extension and auto nozzle (3671)
- <sup>1</sup>/<sub>4</sub>" filter/regulator (7936)





SECTION SEVEN



### **INDUSTRIAL LUBRICATION FITTINGS**



- Threaded/Drive Fittings
- Corrosion Resistant Fittings
- Standard/Metric Fittings
- Specialty Fittings
- Vents/Breathers
- Fitting Assortments
- Fitting Accessories

As the inventor of the Zerk fitting, Alemite is a recognized global leader in supplying fittings for automotive and industrial use. Alemite fittings conform to SAE J534 standards for automotive OEM use, and Alemite's manufacturing is TS/ISO 16949 certified.

- ▶ P.T.F. SAE short taper pipe thread.
- N.P.T.F. American National taper pipe thread for Dryseal pressure-tight joints.
  N.P.S.M. American National straight pipe thread for mechanical joints.
- ▶ N.P.S.M. ▶ N.P.S.I.
- American National straight intermediate pipe thread.

### **INDUSTRIAL LUBRICATION FITTINGS**



#### **THREADED FITTINGS**

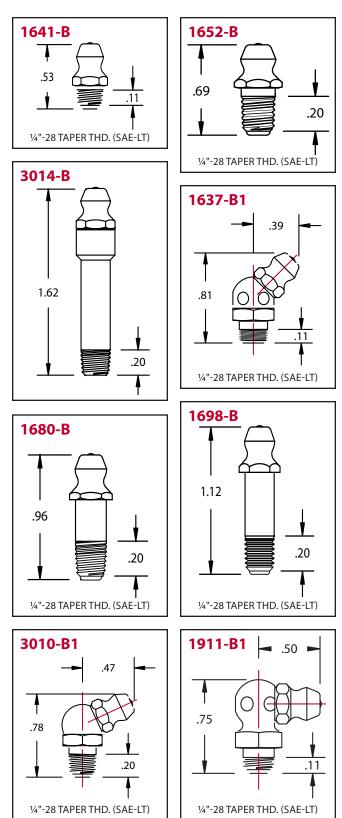
#### 1/4"-28 Taper Thread Fittings

ALEMITE <sup>1</sup>/<sub>4</sub>"-28 Taper Thread Fittings are used on most cars and trucks, as well as many industrial machines. It is recommended that SAE-LT taper threads be assembled into 1/4"-28 UNF, Class 3B, straight threaded holes having a modified maximum minor diameter of 0.2151", to ensure 75% minimum thread height.

FEATURES:

- Exceeds 72 hour salt spray test
- Dirt excluding check ball •
- Trivalent zinc plating ٠
- **RoHS** compliant •

Product #	Туре	Hex Size	Overall Length	Shank Length
1641-B	Straight	5/16"	35/64"	3/16"
1652-B	Straight	5/16"	11/16"	23/64"
1680-B	Straight	5/16"	31/32"	5/8"
1698-B	Straight	5/16"	1-1/8"	25/32"
3014-B	Straight	5/16"	1-5/8"	1"
1637-B1	45°	3/8"	13/16"	13/64"
3010-B1	65°	3/8"	25/32"	19/64"
1911-B1	90°	3/8"	3/4"	13/64"



www.alemite.com



**INDUSTRIAL LUBRICATION FITTINGS** 

#### **THREADED FITTINGS**

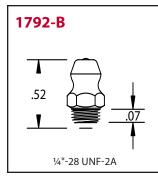
#### 1/4"-28 Straight Thread Fittings

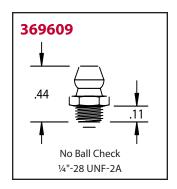
Alemite ¼"-28 Straight Thread Fittings are used on most cars and trucks, as well as many industrial machines.

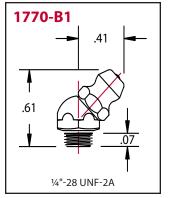
#### FEATURES:

- Exceeds 72 hour salt spray test
- Dirt excluding check bal
- Trivalent zinc plating
- RoHS compliant

Product #	Туре	Hex Size	Overall Length	Shank Length
1792-B	Straight	9/32"	33/64"	5/32"
1770-B1	45°	3/8"	39/64"	1/8"
369609	Straight	5/16"	7/16"	1/8"







# ALEMITE

#### THREADED FITTINGS

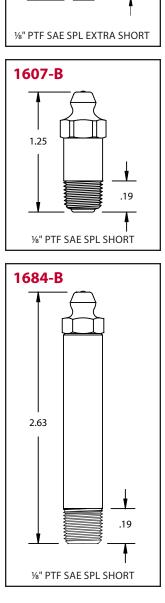
#### 1/8" PTF Fittings

Alemite  $\frac{1}{3}$ " PTF Fittings are used on industrial machines and heavy equipment.

#### FEATURES:

- Exceeds 72 hour salt spray test
- Dirt excluding check ball
- Trivalent zinc plating
- RoHS compliant
- 1958 has specialty cap providing a second seal for dust proof applications

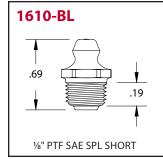
		Hex	Overall	Shank
Product #	Туре	Size	Length	Length
1644-B	Straight	7/16"	9/16"	15/64"
1610-BL	Straight	7/16"	11/16"	19/64"
1607-B	Straight	7/16"	1-1/4"	25/32"
1669-B	Straight	7/16"	1-3/4"	1-17/64"
1684-B	Straight	3/8"	2-5/8"	2-3/16"
1618-B	Straight	1/2"	1"	9/32"
1958 <sup>(1)</sup>	Straight	7/16"	31/32"	1/4"
1611-B	30°	7/16"	29/32"	19/64"
1638-B	30°	7/16"	2-3/32"	1-1/4"
1688-B	45°	7/16"	57/64"	19/64"
1620-B	45°	7/16"	1-1/8"	13/32"
1612-B	65°	7/16"	27/32"	19/64"
1623-B	65°	7/16"	1-7/32"	9/16"
1649-B	65°	3/8"	2-3/4"	2-1/4"
1613-B	90°	7/16"	27/32"	19/64"
1606-B	90°	7/16"	1-13/16"	1-1/4"
369599	Straight	7/16"	2-5/8"	7/32"
369608	65°	7/16"	29/32"	9/32"
369574	Double 70°	1/2"	27/32"	7/32"

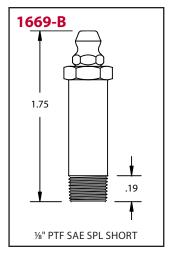


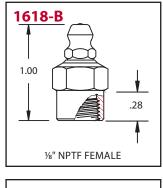
1644-B

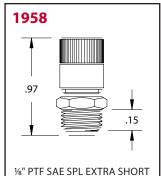
.56

.15





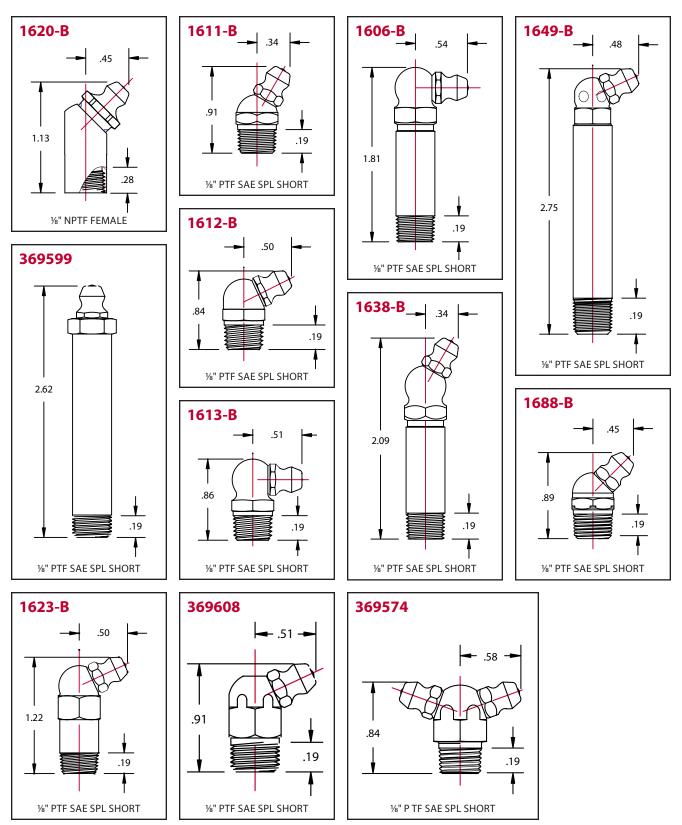




<sup>(1)</sup>Also available in a 1/8" BSPT version (1958-E)



#### **THREADED FITTINGS**



1-866-4-ALEMITE (866-425-3648)

Alemite Product Catalog | 109

# ALEMITE

#### THREADED FITTINGS

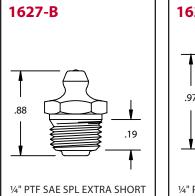
#### 1/4" PTF Fittings

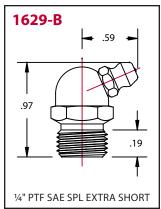
Alemite ¼" PTF Fittings are widely used for larger bearings on farm machinery and heavy industrial equipment. Recommended for heavy lubricants in cold weather.

FEATURES:

- Exceeds 72 hour salt spray test
- Dirt excluding check ball
- Trivalent zinc plating
- RoHS compliant
- Dry seal eliminates need for sealant

Product #	Туре	Hex Size	Overall Length	Shank Length
1627-B	Straight	9/16"	7/8"	27/64"
1629-B	67.5°	9/16"	31/32"	11/32"







#### **THREADED FITTINGS**

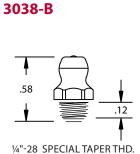
#### 1/4"-28 and 1/8" Thread Forming Fittings

Alemite Thread Forming Fittings have special tapered drive threads which reshape the material in an untapped hole to provide a leak proof seal. They are most effectively installed by spinning into the untapped hole. Thread forming fittings can be replaced by any standard threaded fitting or by another thread forming fitting.

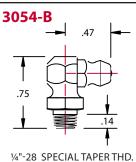
#### FEATURES:

- Exceeds 72 hour salt spray test
- Dirt excluding check ball
- Threads provide strong seal
- Dyed yellow for identification
- Trivalent zinc plating
- RoHS compliant

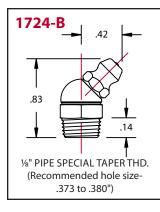
Product #	Туре	Hex Size	Hole Size recommended
3038-B	Straight	5/16"	.230235
3053-B	45°	3/8"	.230235
3054-B	90°	3/8"	.230235
1720-B	Straight	7/16"	.373380
1723-B	90°	7/16"	.373380
1724-B	45°	7/16"	.373380
369582	Straight	9/32"	.230235

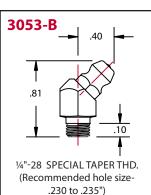



(Recommended hole size-.230 to .235")

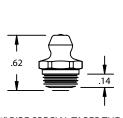


(Recommended hole size-.230 to .235")

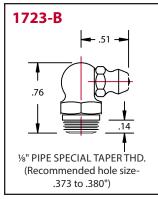








1/8" PIPE SPECIAL TAPER THD. (Recommended hole size-.373 to .380")







.11

.16

.19

#### **CORROSION RESISTANT FITTINGS**

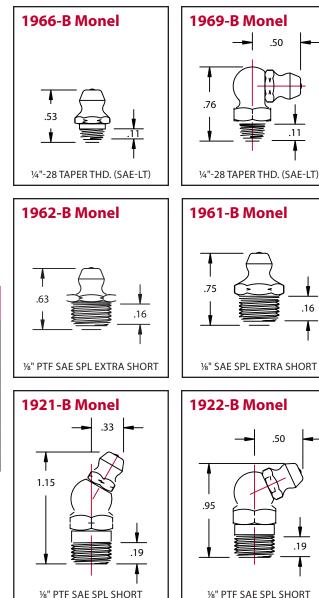
#### **Monel Fittings**

Alemite Monel Fittings withstand the most severe marine and industrial corrosive environments. Monel is a Nickel/ Copper alloy that is highly resistant to corrosion. All monel fittings have a single notch on the hex for easy identification.

FEATURES:

- Greater corrosion resistance than stainless steel
- Withstands extreme temperatures ranging from sub-zero to 700°F (371°C)
- Ideal for use in harsh chemical environments and • marine applications
- Dirt excluding check ball •
- **RoHS** compliant •

Product #	Thread	Туре	Hex Size	Overall Length	Shank Length
1966-B	1/4"-28 Taper	Straight	5/16"	17/32"	3/16"
1969-B	1/4"-28 Taper	90°	3/8"	3/4"	13/64"
1962-B	1/8" PTF	Straight	7/16"	5/8"	9/32"
1961-B	1/8" PTF	Straight	7/16"	3/4"	5/16"
1921-B	1/8" PTF	30°	7/16"	1-1/4"	11/32"
1922-B	1/8" PTF	67.5°	7/16"	61/64"	11/32"
1923-B	1/8" PTF	90°	7/16"	7/8"	11/32"



**1923-B Monel** .53 .88 .19 1/8" SAE SPL SHORT



#### **CORROSION RESISTANT FITTINGS**

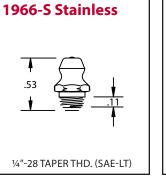
#### **Stainless Steel Fittings**

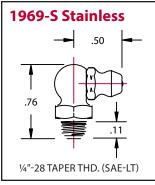
Alemite Stainless Steel Fittings withstand severely corrosive marine and industrial environments. All stainless steel fittings have 2 notches for easy identification.

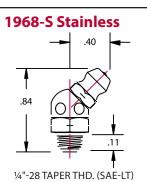
FEATURES:

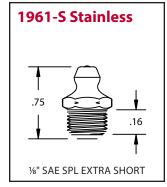
- Greater corrosion resistance than carbon steel
- Withstands extreme temperatures ranging from sub-zero to 600°F (315°C)
- Ideal for use in harsh chemical environments and marine applications
- Stainless steel fittings are comprised of Type 303 • SS for fitting bodies, Type 440 SS for balls, and Type 302 for tempered springs
- Dirt excluding check ball
- **RoHS** compliant

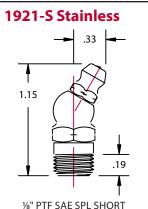
Product #	Thread	Туре	Hex Size	Overall Length	Shank Length
1966-S	1/4"-28 Taper	Straight	5/16"	17/32"	3/16"
1968-S	1/4"-28 Taper	45°	3/8"	13/16"	13/64"
1969-S	1/4"-28 Taper	90°	3/8"	3/4"	13/64"
1961-S	1/8" PTF	Straight	7/16"	3/4"	5/16"
1921-S	1/8" PTF	30°	7/16"	1-1/4"	11/32"
1922-S	1/8" PTF	67.5°	7/16"	61/64"	11/32"
1923-S	1/8" PTF	90°	7/16"	7/8"	11/32"
1728-S	Drive	Straight	5/16"	33/64"	5/16"

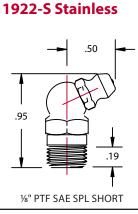


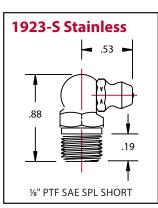


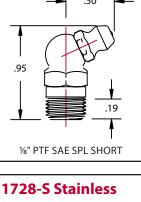


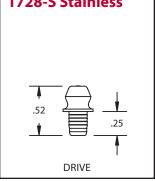














#### **DRIVE FITTINGS**

#### Straight

Alemite Drive Fittings provide a simple, cost effective alternative to tapping for various applications.

FEATURES:

- Exceeds 72 hour salt spray test
- Used for untapped holes
- Serrated shank provides secure, lasting grip
- Simplifies replacement of damaged fittings in old or oversized holes
- Trivalent zinc plating
- RoHS compliant

#### All fittings clear zinc unless otherwise noted.

Product #	Туре	Overall Length	Shank Length	Drill Diameter	Ball Check
1736-A	Straight	9/16" <i>(14.28 mm)</i>	1/4"	1/8"	No
3019	Straight	15/32" (11.91 mm)	5/32"	1/8"	No
3009	Straight	25/64" <i>(9.92 mm)</i>	3/32"	3/16"	No
3005	Straight	15/32"	11/64"	3/16"	No
3006	Straight	31/64"	7/32"	3/16"	No
1728-B	Straight	33/64" (13.09 mm)	1/4"	3/16"	Yes
1633	Straight	5/8"	1/4"	3/16"	No
1743-B	Straight	35/64"	1/4"	1/4"	Yes
1952-A	Straight	15/32"	1/8"	1/4"	No
1608-B	Straight	35/64" (13.89 mm)	1/4"	5/16"	Yes
1666	Straight	37/64"	7/32"	3/8"	No
369591	Straight	21/50"	-	3/16"	No
369604	Straight Flush	11/32" <i>(8.73 mm)</i>	21/64"	1/4"	Yes
<b>369577</b> <sup>(1)</sup>	Straight	35/64" (13.89 mm)	1/4"	1/4"	Yes

<sup>(1)</sup>Yellow zinc

#### **Drive Fitting Tools-Straight**

Product #	Type of Drive Fitting	Use with Fitting
5253	Straight	1633, 1666, 1720-B, 1736-A, 1952-A, 3005, 3009, 3019, 369591, 369604, 369577
5253-1	Straight	1608-В, 1743-В, 3038-В
5253-3	Straight	1728-В





#### **DRIVE FITTINGS**

#### Angled

Alemite Drive Fittings provide a simple, cost effective alternative to tapping for various applications.

FEATURES:

Product #

1992-B1

1646-B1

1744-B1

1630-B1

- Exceeds 72 hour salt spray test
- Used for untapped holes
- Serrated shank provides secure, lasting grip
- Simplifies replacement of damaged fittings in old or oversized holes

Overall

Length

53/64"

45/64"

49/64"

45/64"

Drill

3/16"

3/16"

1/4"

5/16"

Diameter

Ball Check

Yes

Yes

Yes

Yes

Shank

Length

7/32"

7/32"

9/32"

7/32"

• Trivalent zinc plating

Туре

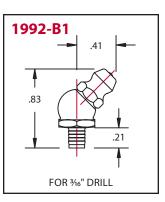
45°

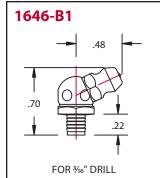
65°

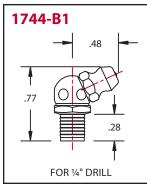
65°

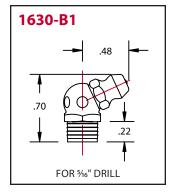
65°

RoHS compliant









#### Drive Fitting Tools-Angled

This special tool simplifies the original installation of drive fittings in untapped holes.

Product #	Type of Drive Fitting	Use with Fitting
5254-1	Angled	1630-B1, 1646-B1, 1744-B1, 1992-B1, 1722-B, 1723-B, 1724-B



# ALEMITE

#### **METRIC FITTINGS**

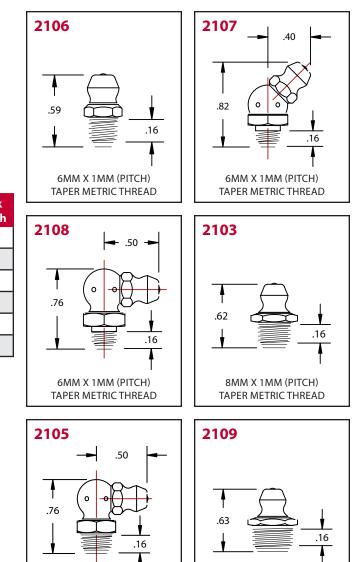
#### **Threaded Metric Fittings**

Alemite metric thread conforms to German Standard DIN 71412.

#### FEATURES:

- Exceeds 72 hour salt spray test
- Dirt excluding check ball
- Trivalent zinc plating
- RoHS compliant

Prod. #	Thread	Туре	Hex Size	Overall Length	Shank Length
2106	6 mm x 1 mm	Straight	7 mm	19/32"	1/4"
2107	6 mm x 1 mm	45°	10 mm	13/16"	7/32"
2108	6 mm x 1 mm	90°	10 mm	3/4"	7/32"
2103	8 mm x 1 mm	Straight	9 mm	5/8"	1/4"
2105	8 mm x 1 mm	90°	10 mm	3/4"	7/32"
2109	10 mm x 1 mm	Straight	11 mm	5/8"	1/4"



8MM X 1MM (PITCH)

TAPER METRIC THREAD

10MM X 1MM (PITCH)

TAPER METRIC THREAD



#### **BUTTON HEAD FITTINGS**

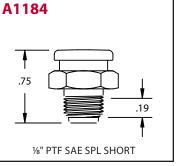
#### Standard

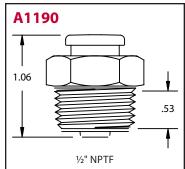
Alemite Standard Button Head Fittings are used in rugged applications such as heavy machinery, construction equipment and off road equipment.

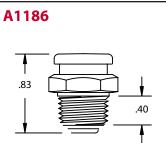
FEATURES:

- Exceeds 72 hour salt spray test
- Trivalent zinc plating
- RoHS compliant
- Head size helps minimize breakage
- Dirt excluding plunger check valve helps reduce dirt contamination

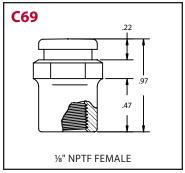
Product #	Thread	Hex Size	Overall Length	Shank Length
A1184	1/8" PTF	5/8"	3/4"	11/32"
A1186	1/4" NPTF	5/8"	53/64"	27/64"
A1188	3/8" NPTF	3/4"	61/64"	31/64"
A1190	1/2" NPTF	7/8"	1-1/16"	35/64"
C69	1/8" NPTF(f)	5/8"	31/32"	13/32"
M1184	1/8" PTF	5/8"	3/4"	11/32"

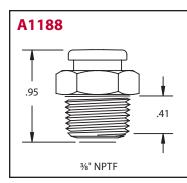






1/4" NPTF









#### **BUTTON HEAD FITTINGS**

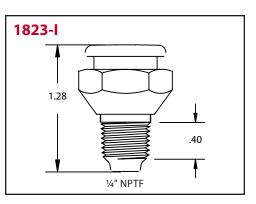
#### **Button Head Fittings**

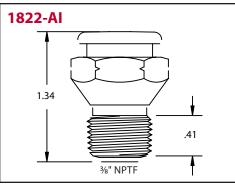
Alemite Giant Button Head Fittings are the largest fitting available for rugged applications.

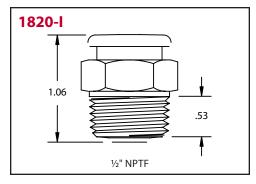
#### FEATURES:

- Exceeds 72 hour salt spray test
- Trivalent zinc plating
- RoHS compliant
- Head size helps minimize breakage
- Dirt excluding plunger check valve helps reduce dirt contamination

Product #	Thread	Hex Size	Overall Length	Shank Length
1823-1	1/4" NPTF	7/8"	1-1/4"	1/2"
1822-A1	3/8" NPTF	7/8"	1-5/16"	9/16"
1820-1	1/2" NPTF	7/8"	1-1/16"	1/2"









#### **RELIEF FITTINGS**

Alemite Relief Fittings are used on gearbox housings and bearings (king pins, universal joints, etc.) where excessive lubrication pressure is not desired.

FEATURES:

- Exceeds 72 hour salt spray test
- Trivalent zinc plating
- RoHS compliant
- Fittings open at predetermined pressure (see table)
- May be used with grease or oil
- 338382 is a leak proof fitting

**RECOMMENDED ACCESSORIES** 

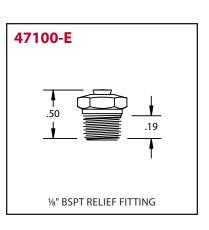
• <sup>1</sup>/<sub>8</sub>" – <sup>1</sup>/<sub>4</sub>" Bushing (45120)

#### **British Standard Pipe Thread Fittings**

FEATURES:

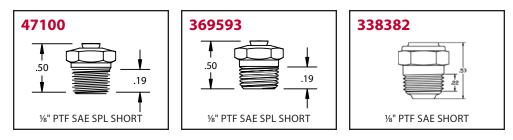
- Dirt excluding check ball
- Trivalent zinc plating
- RoHS compliant

Product #	Description	Opening Pressure
317400-Е	1/8" BSPT Relief Fitting	1/4 to 1 psi
47200-Е	1/8" BSPT Relief Fitting	1 to 5 psi
47100-Е	1/8" BSPT Relief Fitting	45 to 80 psi





#### **RELIEF FITTINGS**

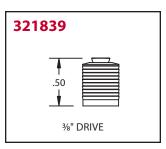


#### 1/8" Pipe Thread

		Relief Pressure		Pressure Based on
Product #	Thread	Min	Max	Using Air/Grease/Oil
317400	1/8" PTF SAE SPL Short	.25 psi	1 psi	Air at 1.2 Ft3/Hr
47200	1/8" PTF SAE SPL Short	1 psi	5 psi	Oil 30W SAE
47640	1/8" PTF SAE SPL Short	7.5 psi	15 psi	Oil 30W SAE
323060	1/8" PTF SAE SPL Short	15 psi	25 psi	Oil 30W SAE
47100	1/8" PTF SAE SPL Short	45 psi	80 psi	Oil 30W SAE
50500	1/8" PTF SAE SPL Short	400 psi	650 psi	NLGI 1 Grease, Calcium Based
369593	1/8" PTF SAE SPL Short	100 psi	200 psi	NLGI 1 Grease, Calcium Based
338382	1/8" PTF SAE SPL Short	80 psi	140 psi	Oil 30W SAE

#### Drive

		Relief Pressure	
Product #	Drive Fitting	Min	Max
321839	3/8" Diameter Drill	1 psi	5 psi





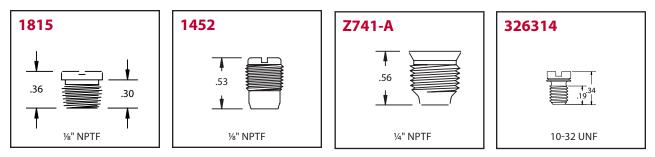
#### **FLUSH TYPE FITTINGS**

Alemite Flush Type Fittings are used where protruding fittings are not desirable, such as for line shafting pulleys or revolving bearings.

FEATURES:

- • Exceeds 72 hour salt spray test
- • Dirt excluding check ball
- • Trivalent zinc plating
- • RoHS compliant
- • Flush mounting reduces potential for damage

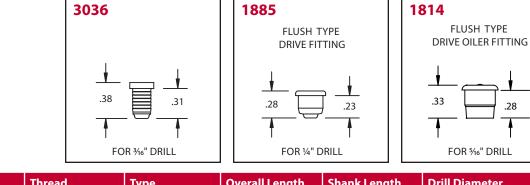
#### **Threaded - Slotted**



Product #	Thread	Туре	Overall Length	Shank Length	Drill Diameter
1815	Overall Length	Slotted	Shank Length	19/64"	-
1452	Overall Length	Slotted	Shank Length	-	-
Z741-A	Overall Length	Slotted	Shank Length	_	_
326314	10-32 UNF	Slotted	3/8"	15/64"	-

#### **FLUSH TYPE FITTINGS**

						1851
Threaded -						
Product #	Thread	Туре	Overall Length	Shank Length	Drill Diameter	
1851	1/4"-28 NF	Hex	13/32"	19/64"	-	1⁄4"-28 UNF



#### Drive

Product #	Thread	Туре	Overall Length	Shank Length	Drill Diameter
3036	Drive	Straight	3/8"	5/16"	3/16"
1885	Drive	Straight	9/32"	15/64"	1/4"
1814	Drive	Straight	21/64"	9/32"	5/16"





#### **LEAKPROOF FITTINGS**

To improve reliability of the check value in these fittings, keep input passages free of foreign particles. Redundancy of seal should be provided in critical applications where back pressure must be maintained.

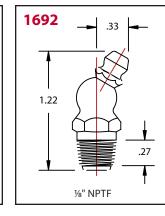
#### Threaded

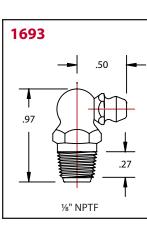
1650

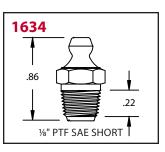
.86

**RECOMMENDED ACCESSORY:** 

• Dust Caps









Product #	Туре	Thread	Hex Size	Overall Length	Shank Length	Check Valve	Max. Back Pressure
1650 <sup>(1)</sup>	Straight	1/8" PTF SAE Short	7/16"	29/32"	25/64"	Fluoroelastomerer Ball	3,000 psi
1692 <sup>(1)</sup>	30°	1/8" NPTF	7/16"	1-7/32"	25/64"	Buna-N disk	3,000 psi
1693 <sup>(1)</sup>	90°	1/8" NPTF	7/16"	31/32"	25/64"	Buna-N disk	3,000 psi
1634 <sup>(2)</sup>	Straight	1/8" PTF SAE Short	7/16"	27/32"	23/64"	Steel Ball/Brass Seat	10,000 psi
1634-B <sup>(2)</sup>	Straight	1/8" PTF SAE Short	7/16"	1"	33/64"	Steel Ball/Brass Seat plus dirt excluding surface ball check	10,000 psi

<sup>(1)</sup> Designed for light oils

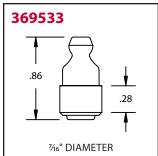
<sup>(2)</sup> Designed for grease, medium and heavy oils

.22

1/8" PTF SAE SHORT

Туре	Thread	Press Fit OD	Overall Length	Check Valve	Max Back Pressure
Straight	_	7/16"	55/64"	Steel Ball/Brass Seat	*
	<b>Type</b> Straight		Type Thread OD	Type Thread OD Length	Type Thread OD Length Check Valve

\* Maximum pressure depends on the press fit



#### VENTS

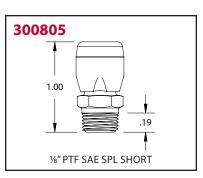
#### Vents

Alemite Vents are used with transmissions, speed reducers, axles, gear housings and similar applications. The vent is placed above normal lubrication level to allow air to escape when internal pressure rises.

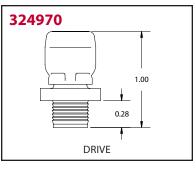
FEATURES:

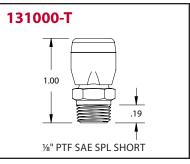
- Exceeds 72 hour salt spray test
- Trivalent zinc plating
- Vent opens at designated pressure (see table)
- Helps to prevent fluid leakage
- Special cap prevents water or dirt from entering

Product #	Thread	Opening Pressure
300805	1/8" PTF SAE Short	Felt filter
304810	1/8" PTF SAE Short	1-3" water
324970	Drive 3/8". Designed as $0.374 \pm 0.000-0.003$ drive. Use 0.368" drill or U drill.	6-12" water, 0.25 to 0.43 psi
131000-T	1/8" PTF SAE Short	12" water max
327240	1/8" PTF SAE Short	1 to 1-1/2 psi
330766	1/8" PTF SAE Short	2-1/2 to 4 psi
369622	1/8" PTF SAE Special Short	2-1/2 to 4 psi
369602	1/8" PTF SAE Short	1 to 2 psi



ALEMITE







#### BREATHERS

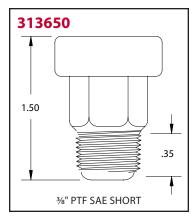
#### **Breathers**

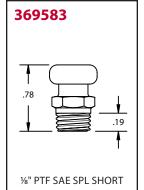
Alemite Breathers are used with transmissions, differentials, speed reducers, axles, gear housings and similar applications. The breather helps maintain proper pressure.

FEATURES:

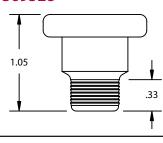
- Exceeds 72 hour salt spray test
- Trivalent zinc plating
- No airflow restrictions
- Breathers with felt filters help reduce dirt contamination

Product #	Description	Thread
313650	Two Baffles	3/8" PTF SAE Short
369583 <sup>(1)</sup>	Corrosion Resistant	1/8" PTF SAE Short
369528	Press Fit, Two Baffles	Goes into .497/.5032 DIA hole
321620	Zinc Trivalent	1/8" PTF SAE SPL Short
369518	Double Vent	Drive 0.374±0.000-0.003 hole Use 0.36" drill or U drill
369568	M 10 x 1.5	M 10 x 1.5



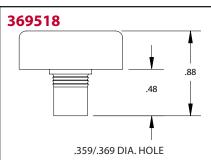


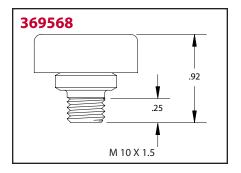
369528





<sup>(1)</sup> 240 hour salt spray test







#### **SPECIALTY FITTINGS**

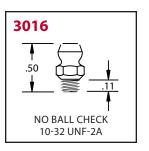
#### **Special Thread Fittings**

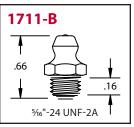
Alemite offers special threads and sizes for special lubrication applications. All have high pressure ball check unless noted.

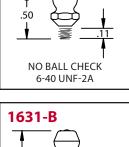
#### FEATURES:

- Exceeds 72 hour salt spray test
- Dirt excluding check ball
- Trivalent clear zinc plating
- RoHS compliant
- 3016, 3018 and 369616 have no ball check

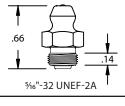
Product #	Thread	Туре	Hex Size	Overall Length	Shank Length
3016	10-32 UNF-2A	Straight	1/4"	1/2"	1/8"
3018	6-40 UNF-2A	Straight	1/4"	1/2"	9/64"
1711-B	5/16"-24 UNF-2A	Straight	3/8"	21/32"	5/32"
1631-B	5/16"-32 UNEF-2A	Straight	3/8"	21/32"	15/64"
1648-B1	5/16"-32 UNEF-2A	65°	3/8"	51/64"	7/32"
369616	10-32 UNF-2A	Straight	1/4"	15/32"	5/64"

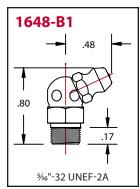


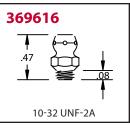




3018









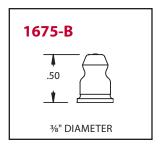
#### **SPECIALTY FITTINGS**

#### **Rivet Fittings**

Alemite Rivet Fittings are used where threaded or drive fittings are difficult to use. They are commonly used for king pin applications.

#### FEATURES:

- Exceeds 72 hour salt spray test
- Dirt excluding check ball
- Trivalent zinc plating
- RoHS compliant



Product #	Туре		Fitting Diameter	Rivet Diameter
1675-B	Straight	1/2"	3/8"	5/16"

#### **Pin Type Fittings**

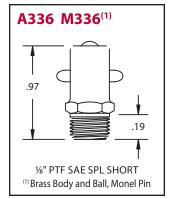
Alemite Pin Type Fittings have positive locking action on coupler and cross pin, providing a leakproof connection.

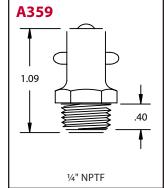
FEATURES:

- Exceeds 72 hour salt spray test
- Dirt excluding check ball
- Trivalent zinc plating
- RoHS compliant

#### **RECOMMENDED ACCESSORIES:**

• Pin Type Couplers (VB942, 50491, 51185)





Product #	Thread	Туре	Hex Size	Overall Length	Shank Length
A336	1/8" PTF	Straight	7/16"	31/32"	17/64"
A359	1/4" NPTF	Straight	17/32"	1-3/32"	5/16"
M336	1/8" PTF	Straight	7/16"	31/32"	17/64"

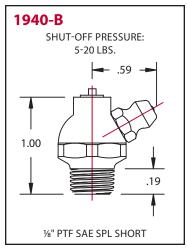
#### **SPECIALTY FITTINGS**

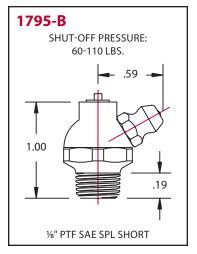
#### **Hydraulic Shut Off Fittings**

Alemite Hydraulic Shut Off Fittings positively shut off at specified pressure, preventing overlubrication and damaging of bearing seals.

FEATURES:

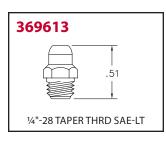
- Exceeds 72 hours salt spray test
- Dirt excluding check ball
- Trivalent zinc plating
- RoHs compliant





ALEMITE

Product #	Туре	Hex Size	Overall Length	Shank Length	Shutt-off Pressure
1940-В	60°	5/8"	1"	17/64"	5-20 psi
1795-B	60°	5/8"	1"	17/64"	60-110 psi



#### **Bullet Nose Fitting**

Product #	Thread	Туре	Hex Size	Overall Length
369613	1/4"-28 SAE-LT	Straight	0.28"	0.51"



#### FITTING ASSORTMENTS

#### **Blister Packs**

Alemite Blister Packs are packaged for display or easy storage. Each pack contains 10 fittings unless otherwise noted.

Product #	Туре	Hex Size	Overall Length	Shank Length	Quantity
B1610-BL	Straight	7/16"	11/16"	19/64"	10
B1611-B	30°	7/16"	29/32"	19/64"	10
B1613-B	90°	7/16"	27/32"	19/64"	10
B1627-B	Straight	9/16"	7/8"	27/64"	5
B1629-B	67.5°	9/16"	31/32"	11/32"	5
B1637-B1	45°	3/8"	13/16"	13/64"	10
B1641-B	Straight	5/16"	35/64"	3/16"	10
B1688-B	45°	7/16"	57/64"	19/64"	10
B1911-B1	90°	3/8"	3/4"	13/64"	10
B2103	Straight	9 mm	5/8"	1/4"	10
B2105	90°	10 mm	3/4"	7/32"	10
B2106	Straight	7 mm	19/32"	1/4"	10
B2108	90°	10 mm	3/4"	7/32"	10
B2109	Straight	11 mm	5/8"	1/4"	10

#### FITTING ASSORTMENTS

#### **Multiple Size Assortments - Standard**

Alemite Standard Fitting Assortments include a selection of popular standard sized fittings.

#### FEATURES:

- All Purpose Fitting Assortment (2364-1) includes 2 tools for extracting fittings and rethreading holes
  - B315790 1/4"-28 Fitting Tool
  - B315791 1/8" PTF Fitting Tool



2364-1



2365-1

Product #	Description	1610-BL	1688-B	1613-B	1641-B	1637-B1	1911-B1	1611-B	1612-B
2398-1	Vehicle Fitting Assortment	24	12	12	24	12	12	-	-
2364-1	All Purpose Fitting Assortment	36	12	12	24	12	12	12	12
2365-1	Pocket Pack Fitting Assortment	12	6	6	12	6	6	-	_



#### **Multiple Size Assortments - Metric**

Alemite Metric Fitting Assortments include a selection of metric fittings.

Product #	Description	2106	2107	2108	2103	2105	2109
2371	Metric Fitting Assortment	10	6	6	6	6	10







#### **FITTING ACCESSORIES**

#### **Header Blocks**

Alemite Header Blocks allow hard to reach lubrication points to be connected to fittings by tubing or whip hose.

FEATURES:

- Available with or without fittings
- Configured to serve 3 or 6 lubrication points
- Includes compression fittings for <sup>1</sup>/<sub>4</sub>" tubing



Product #	Size	Length	Inlet/Outlet Threads	Fittings
6135	3-point	2-3/4"	1/8" NPTF(f)	1612-B
6136	6-point	5-3/4"	1/8" NPTF(f)	1612-B
42702 <sup>(1)</sup>	3-point	2-3/4"	1/8" NPTF(f)	-
42703 <sup>(1)</sup>	6-point	5-3/4"	1/8" NPTF(f)	-

<sup>(1)</sup> Header block only, fittings not included.

#### **Plastic Caps**

Plastic Caps protect fittings from corrosion and debris, and are available in red or white color.

Product #	Color	Quantity per Box
339630-RD	Red	100
339630-WH	White	100

#### 45° Adapters

Alemite Adapters are used to adapt a threaded fitting to a different size opening thread.

Product #	Thread	Туре	Thread (female)
310912	1/4"-28 Taper Thread (SAE-LT)(m)	45°	1/8" NPTF(f)

#### **Tubing & Connectors**

Use Alemite tubing and connectors to ensure proper fit and connections when installing remote lube points.

33976	0 339738
Product #	Description
339760	Push to lock tube fitting
339762-50	¼" Nylon tubing 50 ft
339762-150	¼" Nylon tubing 150 ft
339738	1⁄4" Steel tube fitting 1⁄8" NPT
339813	1/4" Steel tube fitting 1/4" NPT

#### **Compression Tube Fitting**

Product #	Size	Inlet/Outlet Thread
328303-42	1/4" tube fitting	1/8" NPTF(f)

#### **FITTING ACCESSORIES**

#### **Fitting Extensions**

Alemite Fitting Extensions are used to extend fittings away from a bearing housing.

Product #	Thread	Hex Size	Effective Thread Length	Overall Length	Shank Length
43761	1/8" NPTF(f) x 1/8" NPTF(m)	1/2"	3/16"	3/4"	9/32"
43762	1/8" NPTF(f) x 1/8" NPTF(m)	1/2"	17/64"	1-1/4″	11/16"
336551	1/4"-28 Taper Thread (SAE- LT)(m) x 1/4"-28 UNF-3B(f)	_	13/64"	1-1/4"	1"



#### **Straight Adapters**

Product #	Thread	Thread (M / F)	Туре
327033	1/4" NPTF(m)	1/4" NPTF(m)	Straight
130552	1/4" NPTF(m)	1/2" NPTF(m)	Straight
43379	1/4" NPTF(m)	1/2"-27 Taper(m)	Straight
41729	3/8" NPTF(m)	3/8" NPTF(m)	Straight
47703	7/16"-27 UNS-2A (m)	1/2"-27 NS Taper(m)	Straight
44734	3/8" NPTF(m)	1/2"-27 Taper(m)	Straight
51888	1/2" NPTF(m)	1/2" NPTF(m)	Straight
307925	1/2" NPTF(m)	1/2"-27 NS Taper(m)	Straight
42159	1/2"-27 NS Taper(m)	1/2"-27 NS Taper(m)	Straight
43760	1/8" NPTF(m)	1/4" NPTF(f)	Straight
52797	3/8" NPTF(m)	1/2" NPTF(f)	Straight
305859	7/16"-27 UNS-2A (m)	1/8" NPTF(f)	Straight
51942	1/4"-28 Taper Thread (SAE-LT)(m)	1/8" NPTF(f)	Straight
1000-44	1/4" NPTF(m)	1/4" NPSM(f)	Straight, Swivel
1000-88	1/2" NPTF(m)	1/2" NPSM(f)	Straight, Swivel
1012-88	1/2" NPTF(f)	1/2" NPSM(f)	Straight, Swivel









#### FITTING ACCESSORIES

#### 90° Adapters

Alemite Adapters are used to adapt a threaded fitting to a different size opening thread.

Product #	Thread	Туре	Thread (female)
51943	1/4"-28 Taper Thread (SAE-LT)(m)	90°	1/8" NPTF(f)
1001-44	1/4" NPTF(m)	90°, Swivel	1/4" NPSM(f)
1001-66	3/8" NPTF(m) x 3/8" NPTF(f)	90°, Swivel	3/8" NPSM(f)
1001-86	1/2" NPTF(m) x 3/8" NPTF(f)	90°, Swivel	3/8" NPSM(f)
1001-88	1/2" NPTF(m) x 1/2" NPTF(f)	90°, Swivel	1/2" NPSM(f)



#### Plugs

Alemite Plugs close openings where a fitting is no longer required.

Product #	Description
1480	1/8" NPTF Square Head
17831	1/8" NPTF Hex Socket
170008	1/4" NPTF Hex Socket
328224	1/4"-28 Taper Thd (SAE-LT) Hex Head
328435	1/4"-28 Taper Thd (SAE-LT) Thread Forming Hex Head



#### **Bushings**

Alemite Bushings are zinc plated to resist corrosion.

Product #	Thread (male)	Thread (female)
45120	1/4" NPTF	1/8" NPTF
A112	3/8" NPTF	1/8" NPSI
40996	3/8" NPTF	1/4" NPTF
A113	1/2" NPTF	1/8" NPSI
51891	1/2" NPTF	1/4" NPTF
131586	1/2" NPTF	3/8" NPTF
320354	1" NPTF	1/2" NPTF
338552	2" NPT	3/4" NPT



#### **FITTING ACCESSORIES**

#### **Couplers - Hydraulic**

Alemite Hydraulic Couplers provide quick, positive and leakproof connection with hydraulic fittings.

Product #	Thread	Туре	Length	Pressure	Other Features
6304-B	1/8" NPTF(f)	Standard	-	10,000 psi <i>(690 bar)</i>	Metal Seal
6304-C	1/8" NPTF(f)	Standard	-	10,000 psi <i>(690 bar)</i>	Metal Seal; built-in check valve
308730	1/8" NPTF(f)	Narrow	-	10,000 psi <i>(690 bar)</i>	Rubber Seal
308730-A	1/8" NPTF(f)	Narrow	-	10,000 psi <i>(690 bar)</i>	Rubber Seal; built-in check valve
B330070	1/8" NPTF(f)	Narrow	-	10,000 psi <i>(690 bar)</i>	Metal Seal; blister packed
B154	1/8" NPTF(f)	Narrow	-	10,000 psi <i>(690 bar)</i>	Rubber Seal & 4 Jaw design
322120	1/8" NPTF(f)	Narrow	-	10,000 psi <i>(690 bar)</i>	Rubber Seal; 90°
6509-D	1/8" NPTF(f)	Standard 360° Swivel	3-1/2"	10,000 psi <i>(690 bar)</i>	Metal Seal
6509-E	1/8" NPTF(f)	Narrow 360° Swivel	4"	10,000 psi <i>(690 bar)</i>	Rubber Seal



6304-B



#### **Couplers - Button Head**

Product #	Thread	Туре	Pressure	Other Features
42030	7/16"-27 NS-2(f)	Standard Pull-On	10,000 psi <i>(690 bar)</i>	-
42030-A	1/8" NPTF(f)	Standard Pull-On	10,000 psi <i>(690 bar)</i>	7/16 - 27 x 1/8″ NPT(f) Threaded adapter (305859); Gasket (50679)
42031-A	1/8" NPTF(f)	Standard Push-On	10,000 psi <i>(690 bar)</i>	7/16 - 27(m) x 1/8″ NPT(f) Threaded adapter (305859); Gasket (50679)
304300	7/16"-27 NS-2(f)	Giant Pull-On	15,000 psi <i>(1030 bar)</i>	-
304300-A	1/8" NPTF(f)	Giant Pull-On	15,000 psi <i>(1030 bar)</i>	7/16 - 27 x 1/8" NPT(f) Threaded adapter (305859)
319702	1/4" PTF SAE Short(f)	Giant Pull-On	15,000 psi <i>(1030 bar)</i>	-
304301	7/16"-27 NS-2(f)	Giant Push-On	15,000 psi <i>(1030 bar)</i>	-



42030

#### Couplers - Pin Type

Product #	Thread	Туре	Pressure
VB942	1/8" NPTF(f) without wing	Pin	10,000 psi <i>(690 bar)</i>
50491	1/8" NPTF(m) with wing	Pin	10,000 psi <i>(690 bar)</i>
51185	1/8" NPTF(f) with wing	Pin	10,000 psi <i>(690 bar)</i>







#### **FITTING ACCESSORIES**

#### **Couplers - Flush Type Nozzle**

		Туре	Pressure	
314150	1/8" NPTF(f)	Midget	10,000 psi <i>(690 bar)</i>	
Z737	1/8" NPTF(f)	Standard	10,000 psi <i>(690 bar)</i>	

#### **Couplers - Kits**

Product #	Description
398727	Standard Button Head Coupler Kit
398726	Giant Button Head Coupler Kit

#### **Fitting Tools**

Zerk-Mate fitting cleaning tools are a quick, effective way to unplug clogged grease fittings. Light viscosity oil is injected into the plugged joint, loosening grease and allowing new grease to enter, saving the time of replacing fittings and joints. Available in standard and pocket sized models. Easy out fitting tools are used to extract broken fittings, rethread holes, and install new fittings.

Product #	Description	Thread	Weight
339841	Heavy-Duty Zerk-Mate to unclog fittings	-	1.5 lb <i>(680 g)</i>
340004	Pocket-Sized Joint/Fitting Cleaner	-	8 oz (226 g)
B315790	Easy-out fitting tool to remove and install fittings	1/4"-28 Taper Thread	0.2 lb <i>(90 g)</i>
B315791	Easy-out fitting tool to remove and install fittings	1/8" NPTF	0.2 lb <i>(90 g)</i>



#### **Elbow Bodies**

Alemite Elbow Bodies change the angle of a fitting to be attached to a bearing.

Product #	Thread	Angle	<b>Overall Length</b>	Shank Length	Thread Length
43706	1/8" NPTF(f) x 1/8" PTF SAE Short(m)	90°	1-1/8"	17/32"	17/64"
43716	1/8" NPTF(f) x 1/8" PTF SAE Short(m)	45°	1"	7/16"	7/32"
44701	1/8" NPTF(f) x 1/8" PTF SAE Short(m)	90°	1"	7/16"	7/32"
43718	1/8" NPTF(f) x 1/4" PTF(m)	90°	1-3/16"	5/8"	13/32"
43748	1/4" NPTF(f) x 1/4" PTF(m)	90°	1-11/32"	19/32"	13/32"
369586	1/4"-28 Taper Thread SAE-LT(f) x 1/4"-28 UNF-2B(m)	65°	45/64"	1/5"	19/64"
369594	1/4"-28 Taper Thread SAE-LT(f) x 1/4"-28(m)	45°	45/64"	1/5"	19/64"
306722	1/8" NPTF(m) x 1/4" NPTF(m) adapter	Straight	1-3/16"	1/4" end -37/64" 1/8" end -25/64"	1/4" end -13/32" 1/8" end -17/64"
51943	1/4"-28(m) Taper x 1/8" NPTF(f)	90°	1.03"	0.22"	0.110" (minimum)



**SECTION EIGHT** 

## ALEMITE

## **AEROSPACE FITTINGS**



- Steel Fittings
- Monel
- Stainless Steel

Aerospace and military applications require absolute reliability, durability and performance. Alemite AS Fittings meet the very stringent requirements of SAE AS 35411 standards, including complete documentation and traceability certified from raw materials through production.

## **AEROSPACE FITTINGS**



#### **STEEL FITTINGS**

Alemite Aerospace (AS) Fittings are designed specifically to meet requirements for performance and consistency which are imperative in aircraft and other critical use applications. Alemite AS Fittings meet the stringent requirements of SAE AS 35411, which include performance tests, extensive documentation and complete traceability of materials. The AS 35411 specification supersedes previous Military Specification MIL-F-3541. Look for the Alemite "AS Fitting Notch" on the neck of the fitting.

#### **Zinc Finish**



AS Part #	Alemite Part #	Supersedes MS #	NSN #	Material	Finish	Туре	Thread	Boeing Part #	NAS Part#
AS15001-1P	1641-AS	MS-15001-1	4730000504203	Steel	Zinc	Straight	1/4"-28 Taper (SAE-LT)	-	-
AS15001-2P	1680-AS	MS-15001-2	4730001720001	Steel	Zinc	Straight, .97" long	1/4"-28 Taper (SAE-LT)	-	_
AS15001-3P	1637-AS	MS-15001-3	4730000504205	Steel	Zinc	45°	1/4"-28 Taper (SAE-LT)	-	_
AS15001-4P	1911-AS	MS-15001-4	4730000504207 Steel Zinc 90° 1/4"-28 Taper (SAE-LT)		-	_			
AS15002-1P	1792-AS	MS-15002-1	4730001720010	Steel	Zinc	Straight	1/4"-28 Taper UNF-2A	-	_
AS15002-3P	1770-AS	MS-15002-3	4730001720015	Steel	Zinc	45°	1/4"-28 Taper UNF-2A	-	-
AS15003-1P	1610-AS	MS-15003-1	4730000504208	Steel	Zinc	Straight, .69" long	1/8"-PTF-SAE Special Short	-	_
AS15003-2P	1607-AS	MS-15003-2	4730001720022  Steel  Zinc  Straight, 1.25" long  1/8"-PTF-SAE		-	_			
AS15003-3P	1611-AS	MS-15003-3	4730001720025	Steel	Zinc	30°	1/8"-PTF-SAE Special Short	-	_
AS15003-4P	1688-AS	MS-15003-4	4730001720028	Steel	Zinc	45°	1/8"-PTF-SAE Special Short	-	-
AS15003-5P	1612-AS	MS-15003-5	4730001720031	Steel	Zinc	65°	1/8"-PTF-SAE Special Short	-	_
AS15003-6P	1613-AS	MS-15003-6	4730001720034  Steel  Zinc  90°  1/8"-PTF-SAE Special Short		-	_			
AS15006-1P	1650-AS	MS-15006-1	4730001730049	Steel	Zinc	Straight Leak Proof	1/8"-PTF-SAE Short	-	_
AS15006-2P	1692-AS	MS-15006-2	4730001730052	Steel	Zinc	30° Leak Proof	1/8"-NPTF	-	-
AS15006-4P	1693-AS	MS-15006-4	4730001730058	Steel	Zinc	90° Leak Proof	1/8"-NPTF	-	_



#### **STEEL FITTINGS**

#### **Zinc Nickel Finish**

AS Part #	Alemite Part #	Supersedes MS #	NSN #	Material	Finish	Туре	Thread	Boeing Part #	NAS Part#
AS15001-1U	1641-AS1	-	-	Steel	Zinc Nickel	Straight	1/4"-28 Taper (SAE-LT)	BACF19F-1LZ	-
_	1984-AS1	_	-	Steel	Zinc Nickel	Straight	1/4"-28 Taper (SAE-LT)	BACF19F-1Z	-
AS15001-2U	1680-AS1	_	_	Steel	Zinc Nickel	Straight, .97" long	1/4"-28 Taper (SAE-LT)	BACF19F-2LZ/2Z	-
AS15001-3U	1637-AS1	-	-	Steel	Zinc Nickel	45°	1/4"-SAE-LT Taper	BACF19F-3LZ/3Z	-
AS15001-4U	1911-AS1	_	_	Steel	Zinc Nickel	90°	28 Taper (SAE-LT)	BACF19F-4LZ BACF19F-4Z	_
AS15002-1U	1792-ASI	-	-	Steel	Zinc Nickel	Straight	1/4"-28 (UNF-2A)	-	_

## **AEROSPACE FITTINGS**



#### MONEL

#### **Bright Dipped**

AS Part #	Alemite Part #	Supersedes MS #	NSN #	Material	Finish	Туре	Thread	Boeing Part #	NAS Part#
AS15004-1	1966-AS3	MS-15004-1	4730001720040	Monel	Bright Dip	Straight	1/4"-28 Taper (SAE-LT)	BACF19G-1L	_
AS15004-2	1968-AS3	MS-15004-2	4730001720041	Monel	Bright Dip	45°	1/4"-28 Taper (SAE-LT)	BACF19G-2L & BACF19G-2	_
AS15004-3	1969-AS3	MS-15004-3	4730001720042	Monel	Bright Dip	90°	1/4"-28 Taper (SAE-LT)	BACF19G-3L & BACF19G-3	_
AS15005-1	1961-AS3	MS-15005-1	4730001720043	Monel	Bright Dip	Straight	1/8"-PTF-SAE Special Extra Short	-	_
AS15005-3	1921-AS3	MS-15005-3	4730001720045	Monel	Bright Dip	30°	1/8"-PTF-SAE Special Short	_	_
AS15005-4	1922-AS3	MS-15005-4	4730001720046	Monel	Bright Dip	65°	1/8"-PTF-SAE Special Short	-	_
AS15005-5	1923-AS3	MS-15005-5	4730001720047	Monel	Bright Dip	90°	1/8"-PTF-SAE Special Short	-	_



### **AEROSPACE FITTINGS**

#### **STAINLESS STEEL**

#### **Passivated Finish**

AS Part #	Alemite Part #	Supersedes MS #	NSN #	Material	Finish	Туре	Thread	Boeing Part #	NAS Part#
AS15720-1	1966-AS2	MS-15720-1	-	303 SS	Passivated	Straight	1/4"-28 Taper (SAE- LT)	-	-
AS15720-2	1968-AS2	MS-15720-2	-	304 SS	Passivated	45°	1/4"-28 Taper (SAE- LT)	_	-
AS15720-3	1969-AS2	MS-15720-3	-	305 SS	Passivated	90°	1/4"-28 Taper (SAE- LT)	_	_
AS15721-1	1961-AS2	MS-15721-1	4730009725789	306 SS	Passivated	Straight	1/8"-PTF- SAE Special Extra Short	_	-
AS15721-3	1921-AS2	MS-15721-3	_	307 SS	Passivated	30°	1/8"-PTF- SAE Special Short	_	-
AS15721-4	1922-AS2	MS-15721-4	-	308 SS	Passivated	65°	1/8"-PTF- SAE Special Short	_	-
AS15721-5	1923-AS2	MS-15721-5	4730002013243	309 SS	Passivated	90°	1/8"-PTF- SAE Special Short	-	-



**SECTION NINE** 



### **FLUID MANAGEMENT SYSTEMS**



#### ▶ RFC Wireless FCS

Alemite fluid management systems provide flexible, costeffective options to improve dispensing and inventory management for vehicle service applications. With a range of solutions from simple to advanced, these systems are available in both wired and wireless models to suit customer operations.

### **FLUID MANAGEMENT SYSTEMS**

#### **RFC PLUS WIRELESS FLUID INVENTORY CONTROL SYSTEM**

Alemite's new wireless fluid inventory management systems complement the existing wired FCS and AFCS PC systems. The RFC Plus is for larger shops that need a totally wireless meter, PC reporting and control, and have more dispense points. The meters and keypads utilize a 2.4 GHz mesh network which limits communication problems with other equipment in the facility. All dispenses with the meter are reported and tracked.

#### **RFC Plus Wireless Fluid Inventory Control System**

The RFC Plus system consists of three core components: wireless meter, dispense keypad, and master keypad. The system has one master keypad, up to 36 dispense keypads, and 250 meters.

FEATURES:

- Manage up to 16 fluids and 99 simultaneous dispense locations with a single system
- Simple installation
  - Attach dispense valves to the hoses
  - Plug the keypads into a standard 120V AC outlet
- PC interface for enhanced capabilities and logical network setup
- Mount up to 36 dispense keypads in bays to maximize productivity
- Unlimited job stacking allows technicians to select preloaded repair orders
- Assign special work order number for dedicated oil change bays allowing monitored after-hours fluid dispensing
- Totally wireless communication directly between keypads and dispense valves no hard wiring required to install system
- Field replaceable AA batteries in meters
- 250 unique operation IDs and PIN numbers
- Each dispense keypad supports up to 24 meters for a total of 250 meters
- Uses direct sequence spread spectrum 2.4 GHz RF technology to prevent communication problems with other facility equipment
- · Dispenses in pints, quarts, gallons or liters
- · Control of portable fluid tanks
- Antenna extension kit allows keypad antenna to be mounted in location up to 30 feet (9 meters) from keypad to eliminate potential obstructions

Product #	Description			
343314	RFC Plus master keypad – 2.4 GHz unit used to bridge the connection between the PC and dispense keypad(s) which include the PC software			
343312	RFC Plus dispense keypad – 2.4 GHz unit used by technicians to initiate the dispense			
3580-B	2.4 GHz wireless meter with flexible extension for all fluid types			
3580-A	2.4 GHz wireless meter with rigid extension for all fluid types; good for antifreeze mixture			
393810-11	30 ft (9 m) Antenna extension kit			







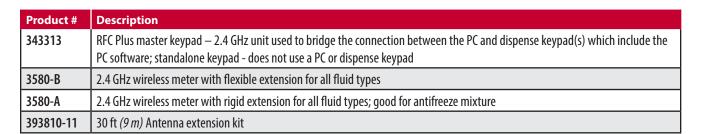
**FLUID MANAGEMENT SYSTEMS** 

#### **RFC WIRELESS FLUID INVENTORY CONTROL SYSTEM**

The RFC system is a basic system consisting of meters and a keypad. The system has one centralized keypad that supports 30 meters and has an internal ticket printer.

#### FEATURES:

- Totally wireless communication between keypad and dispense valve no hard wiring required to install system
- Simple installation
  - Attach dispense valves to hoses
  - Plug the keypad into a standard 120V AC outlet
- Supervisor and operator levels of security let you decide who can use, program and monitor the system
- Manage up to eight fluids and 30 simultaneous dispense meters with a single system
- Built-in ticket printer delivers a written record for each transaction
- 49 unique operation IDs and PIN numbers
- Uses direct sequences spread spectrum 2.4 GHz RF technology to prevent communication problems with other equipment in the facility
- Dispenses in pints, quarts, gallons or liters
- Field replaceable AA batteries in meters
- Control of portable fluid tanks
- Antenna extension kit allows keypad antenna to be mounted in locations up to 30 feet (9 meters) from keypad to eliminate potential obstructions



343313







- Drains
- Extractors
- Dispensers
- Diaphragm Pumps
- Accessories

Constructed of high grade materials, Alemite Fluid Handling Equipment provides efficient, cost effective solutions to remove and store used fluids, and to dispense fresh oil. Their safe and dependable operation contribute to a clean, efficient operating environment.

## **FLUID HANDLING EQUIPMENT**

#### **LOW-PROFILE DRAIN**

Designed for use with trucks and recreational vehicles, Alemite's Low-Profile Truck Drain collects fluid without the need for a lift or jack. This simple-to-use drain quickly and easily rolls under the vehicle to catch fluids such as engine coolant, transmission coolant, transmission fluid and engine oil.

#### Low-Profile Truck Drain (8597)

#### FEATURES:

- 20 gallon (75 liter) capacity
- Durable, welded construction
- Low-profile design fits underneath vehicles
- Internal baffles and 2 inch lip reduce splashing
- Removable metal screen keeps out parts and debris
- Three-wheel design for easy handling
- Solid wheels are sized for maneuverability on uneven shop floors
- Extended T-handle for convenient movement
- Two <sup>3</sup>/<sub>4</sub>" NPT drain ports; one for evacuation by gravity and one for evacuation by external pump



#### **COMBINATION DRAIN/EVACUATOR**

Alemite's Used Fluid Combination Drain/Evacuator is designed to provide operators with the option of collecting fluids by gravity from lift-mounted vehicles or by evacuation directly from fluid reservoirs or through a dipstick tube.

#### Used Fluid Combo Drain/Evacuator (8580)

#### FEATURES:

- 25 gallon welded-steel tank supported by heavy-duty 4 in. swivel casters and 6 in. fixed-axle wheels
- 15" offset funnel
- 6 foot nylon-reinforced evacuation hose
- Powerful, compressed-air-operated venturi vacuum
- Six evacuation wands of varying types and dipstick tube adapters for Mercedes, BMW and VW
- Built-in fluid level sight gauge
- Convenient tool tray for storing tools and drain plugs
- Tank-mounted clip and handle hook to secure discharge and evacuation hoses



#### SECTION TEN



#### DRAINS

Alemite Drains are designed to safely capture used product and transfer the fluids to storage containers.

#### Pressurized Portable Drain (8587-1)

FEATURES:

- 24 gallon wheel mounted tank
- 23" swivel mounted bowl
- Built in evacuation hose
- Gauge indicates when tank is full
- High guality steel construction
- Recommended accessory 1/4" Air Regulator with Gauge (7604-B)

#### Pump-Assist Portable Drain (8592)

FEATURES:

- 26 gallon high-strength polyethylene reservoir
- 18" diameter offset bowl with removable filter screen
- Integrated recesses for tool and used filter storage
- Mounted on two 4" swivel casters and two 10" fixed-axle wheels
- Built-in fluid level sight gauge •
- <sup>3</sup>/<sub>4</sub>" male camlock connector extends from top for connection to external pump system

#### Portable Drain (8586)

FEATURES:

- Mounts directly to a 16 gallon drum (338550, not included)
- Cover mounted drain with telescoping tube, and built in <sup>3</sup>/<sub>4</sub>" cam lock adapter
- Suction tube for evacuation, including screen to prevent large articles from contaminating pump
- Float gauge indicates when drum is full
- Sturdy steel dolly •

#### Portable Drain with Drum (8586-A)

#### FEATURES:

- Mounts directly to a 16 gallon drum (included)
- Cover mounted drain with telescoping tube, and built in <sup>3</sup>/<sub>4</sub>" cam lock adapter
- Suction tube for evacuation, including screen to prevent large articles from contaminating pump
- Float gauge indicates when drum is full
- Sturdy steel dolly



A

8587-1

8586



### **FLUID HANDLING EQUIPMENT**



Alemite's Portable Oil Extractor provides a safe, economical way to empty fluids from engine crankcases using air pressure.

#### Portable Oil Extractor (8588)

FEATURES:

- Large 24 gallon wheel mounted tank reduces trips to waste container
- Pressure relief valve to prevent over pressurization
- 6 suction wands with convenient storage caddy
- Recommended accessory 1/4" Air Regulator with Gauge (7604-B)



#### DISPENSERS

Alemite's Pressurized Oil Dispensers safely and conveniently deliver oil to engine crankcases, transmissions and differentials.

#### **Pressurized Oil Dispenser**

#### Pressurized Oil Dispenser (8589) Pressurized Oil Dispenser with Meter (8589-A)

FEATURES:

- 17 gallon tank
- 79" clear dispensing hose
- Valve, air pressure gauge, pressure relief valve and fluid level gauge
- Recommended accessory 1/4" Air Regulator with Gauge (7604-B)
- Meter (3671-B) included for Product 8589-A Only.





#### **DIAPHRAGM PUMPS**

#### **Evacuation Kits**

Alemite offers three new diaphragm pump systems to evacuate fluids from portable used fluid drains and collection equipment and transfer it to remote storage containers. The kits are ideal for use in automotive service and fleet maintenance shops where used fluids such as motor oil, transmission fluid and coolant are commonly changed. Each system features an air-operated, double-diaphragm pump, all recommended air supply, fluid extraction and fluid discharge fittings, components and accessories. An optional wall-mount bracket also is available.

#### FEATURES:

- Corrosion-resistant aluminum
- Kit includes fittings, valves, hoses and other components required for compressed air connection, fluid collection and discharge
- Cam-lock-style connection adapts to virtually any type of drain



Product #	Description	Pump	Discharge Hose	Suction Hose Connection	Air Inlet
8595-A	Evacuation Kit (1") with non-UL-listed pump	8323	3/4" NPTF(m)	3/4" Cam-lock (f)	3/8" NPTF
8595-B	Evacuation Kit (1") with UL-listed pump	8325	3/4" NPTF(m)	3/4" Cam-lock (f)	3/8" NPTF
8595-C	Evacuation Kit (1/2") with non-UL-listed pump	8322-A	3/4" NPTF(m)	3/4" Cam-lock (f)	1/4" NPTF

#### **Optional Components**

Though the kits include all items necessary for a typical installation, components may be required to adapt the systems to specific applications and are available from Alemite by separate purchase.

Product #	Description
343261	Cam-lock Connector with 3/4" NPTF(f) Thread
343262	Cam-lock Connector with 3/4" NPTF(m) Thread
343274	3/4" Check Valve
338564	3/4" Ball Valve
343283	Mounting Bracket (Pump)





### **FLUID HANDLING EQUIPMENT**

#### ACCESSORIES

#### Drums

#### Waste Oil Drum (338550)

FEATURES:

- 16 gallon capacity
- 2" NPTF opening on top and side of container
- For use with Alemite Portable Drain (8586)

#### **Tank Overfill Alarms**

#### Tank Sentry (340078)

The Alemite Tank Sentry is a valve used to prevent used oil spills due to overfilling storage tanks. Operating air to the evacuation pump passes through the valve. When the storage tank is full, a float on the valve rises and air supply to the pump is stopped.

#### Wands and Hoses

#### Suction Wand Kit (338557)

FEATURES:

- (4) 15" flexible wands (3/16", 1/4", 3/8", 1/2")
- Use with Alemite Portable Oil Extractor (8588)

#### **Evacuation Hose Kits (338554)**

FEATURES:

- ¾" x 6 ft hose
- Ball valve cam lock
- Use with Alemite Portable Drains (8586, 8586-A)

#### Strainers

#### 3/4" NPT Strainer (338685) 1" NPT Strainer (339683)

Alemite Strainers may be used with any Alemite drain, to help prevent contamination of evacuation pumps.

#### **4-Way Evacuation Valves**

Alemite 4-Way Evacuation Valves simplify extraction and discharge of waste oil fluid, hydraulic, gear and engine oil and automatic transmission fluid.

#### 1" Evacuation Valve (340289-1)

FEATURES:

- 5.5" x 5.5" x 4.6"
- 1" NPT connection
- 200 psi operating pressure
- Weight, 6.6 Lb.

#### 1-1/2" Evacuation Valve (340289-2)

FEATURES:

- 5.5" x 5.5" x 4.6"
- 1-1/2" NPT connection
- 200 psi operating pressure
- Weight, 6.6 lb.

#### 2" Evacuation Valve (340289-3)

FEATURES:

- 6" x 6" x 4.6"
- 2" NPT connection
- 200 psi operating pressure
- Weight, 7.8 lb.







SECTION ELEVEN





- DEF Pump SystemS
- DEF Diaphragm Pumps
- DEF Hose Reel
- DEF Accessories
- Diesel Fuel Transfer Pump

Alemite offers a Diesel Exhaust Fluid (DEF) Dispensing System for shops servicing heavy-duty diesel vehicles. Engineered for efficiency and reliability, Alemite's DEF pump systems and reels provide superior performance and long service life at an affordable price. Alemite has also added a fuel transfer pump to quickly transfer diesel, kerosene or mineral spirits.

### DIESEL FUEL & DIESEL EXHAUST FLUID

#### **DEF PUMP SYSTEMS**

Alemite's line of systems and equipment for diesel exhaust fluid (DEF) includes 1/3 hp DEF Pump System, 110-120 V AC Centrifugal Pumps and 12 V DC Pumps for closed drums and totes, Pneumatic and Electric Pumps for standard 2 in. (5.1 cm) bung containers, 1/2 in. (12.7 mm) Air-Operated Diaphragm Pumps and accessories.

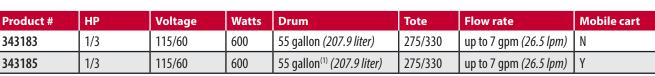
#### **Electric Pump Systems for Totes**

#### FEATURES:

- Self priming; easy set up and start up, minimizing chance of operator error
- High operating efficiency; up to 7 gpm (26.5 lpm) fill rate, quickly servicing each vehicle
- Lightweight ergonomic design
- Built-in handle, quickly change empty drum/tote with minimal effort
- High quality components
- Reliability and long service life in the heavy duty shop

#### INCLUDED ITEMS (343183 and 343185):

- Nozzle Stainless Steel; Auto shut off
- Delivery Hose 20 ft (6.1 m) x <sup>3</sup>/<sub>4</sub>" (19.1 mm)
- Suction Hose 18" (45.7 cm) x <sup>3</sup>/<sub>4</sub>" (19.1 mm) ID with 343183
- Suction Hose 36" (91.4 cm) x <sup>3</sup>/<sub>4</sub>" (19.1 mm) ID with 343185
- Mounting Plate Stainless Steel (SS) with integrated nozzle holder



<sup>(1)</sup> If used with cart 343137



343183



#### **DEF PUMP SYSTEMS**

#### 110-120 V AC Pump Systems

FEATURES:

- "Smart Start" technology turns pump on/off with DEF flow demand
- CSA, UL listed
- Stainless Steel pump body
- Outstanding suction capability/self priming
- Thermal and current overload protection
- 20 ft (6.1 m) delivery hose with stainless steel nozzle
- Suction hose







343109

343111

343138

Product #	Description
343108	Centrifugal pump package for 55 gallon (207.9 liter) drum - manual start
343109	Centrifugal pump package for 55 gallon (207.9 liter) drum - smart start
343110	Centrifugal pump package for 275 - 330 gallon (1040 - 1247 liter) tote - manual start
343111	Centrifugal pump package for 275 - 330 gallon (1040 - 1247 liter) tote - smart start
343138	Centrifugal pump package for 55 gallon (207.9 liter) drum - smart start - drum cart; includes #343137 Drum Cart.
8422	Bare centrifugal pump - smart start
8430	Bare pump



#### **DEF PUMP SYSTEMS**

#### **12 V DC Pump Systems**

FEATURES:

- Ideal for mobile mounting and power by vehicle electric power supply
- 20 ft (6.1 m) delivery hose with stainless steel nozzle



Product #	Description
343101	12 V DC Pump Package for 55 gallon (207.9 liter) drums
343103	12 V DC Pump Package for totes
343139	12 V DC Pump Package for 55 gallon (207.9 liter) drums - drum cart; includes #343137 Drum Cart
8423	Bare 12 V DC Pump

#### **IMPORTANT**

Meters and closed system couplers sold separately (see Accessories on page 159). Drums and totes not included, furnished by DEF supplier.




#### **DEF DIAPHRAGM PUMPS**

#### **Drum Pump Packages**

FEATURES:

- For Open / Standard 2" (50.8 mm) Bung Containers
- Choice of: Powerful 1.1 hp 110-120 VAC electric motor or safe / economical air motor
- Built to meet North American standards
- Electric option features thermal protection
- Polypropylene pump tube with stainless steel shaft
- Packages for DEF drums and totes
- 20 ft (6.1 m) delivery hose and stainless steel nozzle



Product #	Description
343113	Pneumatic 55 gallon (207.9 liter) drum pump package
343115	Electric 55 gallon (207.9 liter) drum pump package
343117	Pneumatic 275 - 330 gallon (1,247 liter) tote package
343119	Electric 275 - 330 gallon (1,247 liter) tote package

#### **Air Operated Diaphragm Pump**

Alemite's Standard <sup>1</sup>/<sub>2</sub>" (12.7 mm) Polypropylene / Polytetrafluoroethylene (PTFE) Air Operated Diaphragm Pump can be used for installed systems to service overhead reels.

FEATURES:

- <sup>1</sup>/<sub>2</sub>" NPT fluid inlet / outlet
- 1/4" NPT air inlet
- 14 gpm free delivery
- Materials meet ISO / DIN standards for dispensing DEF

#### **RELATED ACCESSORIES:**

Universal Diaphragm Pump Bracket (343172)



Product #	Description
8322-C	1/2" (12.7 mm) Polypropylene/Polytetrafluoroethylene Diaphragm Pump

#### **IMPORTANT**

Meters sold separately (see Accessories on page 159).



#### **DEF HOSE REEL**

Alemite's heavy duty hose reels deliver Diesel Exhaust Fluid (AUS32, Aqueous Urea Solution) in two reel capacities - 30 - 50 ft (9.1 - 15.2 m). Specifically designed for DEF systems, the reels are engineered to perform better, last longer and are safer to maintain and operate. Reels can be mounted overhead, on a wall, floor or tank.

#### **Hose Reel**

#### FEATURES:

- Temperature range: -15 to 250 °F (-26 to 151 °C)
- Easily adjustable guide arm
- Spring powered and self-retracting
- Ratchet type latch
- Gasket-sealed spring case
- Durable powder coat finish
- Balanced-pressure swivel
- Stainless steel shaft and swivel sealed with Viton® o-rings
- Heavy-gauge steel construction
- Adjustable hose stop

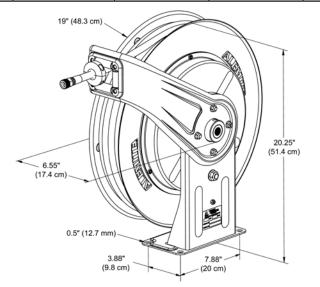
#### INCLUDED ITEMS

- Delivery Hose
- Hose Stop

#### RELATED PRODUCTS AND ACCESSORIES:

- 2 ft. (0.6 m) connecting DEF Hose (343143-2)
- Stainless Steel <sup>1</sup>/<sub>2</sub>" (13 mm) BSPP female x <sup>3</sup>/<sub>4</sub>" (19.1 mm) BSPP male adapter (343196)
- 30 ft. (9 m) Goodyear DEF Hose Assembly (393539-157)
- 50 ft. (15 m) Goodyear DEF Hose Assembly (393539-158)

		Delivery Hose				
Product #	Max Pressure	Specification	Part #	Outlet	Reel Inlet	Weight
8072-A	300 psi <i>(20 bar)</i>	1/2" ID x 30 ft	393539-159	1/2" BSPP	1/2" BSPP	47 lb (21 kg)
8072-B	300 psi <i>(20 bar)</i>	1/2" ID x 50 ft	393539-158	1/2" BSPP	1/2" BSPP	50 lb (23 kg)







#### **DEF ACCESSORIES**

#### **Flow Meters**

FEATURES:

- In-line style
- Acurate to ±1%
- Repeatable to 0.2%
- Can be calibrated

Product #	Description		
8424	Fluid meter only - inlet/outlet threads: 1" (25.4 mm) BSPP(m)		
343120	Flow Meter Swivel M//M, 3/4" x 1" (19.1 mm x 25.4 mm)		
343121	Flow Meter Hose Barb, 1" x 3/4" (25.4 mm x 19.1 mm)		
343122	Flow Meter Kit - Includes 8424, 343120, 343121		
343124	DEF Stainless Steel Automatic Shut-Off Nozzle		
343125	Stainless Steel Swivel		

#### Hoses

FEATURES:

- Specified for DEF dispensing
- Wetted tube-sulfur free EPDM rubber
- Outer reinforced synthetic fiber with EPDM cover

Product #	Description
343123-1	3 ft (0.9 m) DEF Hose, 3/4" (19.1 mm) ID
343123-2	4 ft (1.2 m) DEF Hose, 3/4" (19.1 mm) ID
343123-3	10 ft (3 m) DEF Hose
343123-4	20 ft <i>(6 m)</i> DEF Hose
343143-2	DEF Hose Assembly

#### **Closed System Couplers**

FEATURES:

- Three styles for the popular drum / tote connections
- Barbed for connection to the standard suction hoses

Product #	Description
343140	For Micro Matic EPV, Twist Lock Connection - stainless steel
343141	For Micro Matic RSV, Lever Actuated CamLock - stainless steel
343142	For Colder Drum Quik PRO-Polypropylene



#### DIESEL FUEL TRANSFER PUMP

Alemite has added the durable Model 3400 Fuel Transfer Pump to its line of quality pumps. This versatile pump is designed for use in agricultural, constuction, fleet and other mobile applications. The 12 V DC Model 3400 quickly transfers fluid from mobile or stationary fuel tanks to vehicles and equipment at a flow rate of 15 gallons (57 liters) per minute.

#### **Fuel Transfer Pump**

#### FFATURES:

- Self-priming pump with overload protection
- 30 minute duty cycle
- Standard 2" NPT bung fits most tanks and barrels
- Cast-iron pump with low-friction composite polymer vanes
- Built-in cylinder strainer •
- Compatible with diesel, kerosene, and mineral spirits (Not for use with gasoline)

#### **INCLUDED ITEMS:**

- 13 ft (4 m) heavy duty anti-static hose
- No spark, aluminum dispensing nozzle
- High-flow 1" (25.4 mm) inlet and outlet pump
- 18 ft (5.5 m) heavy gauge cable with durable battery clamps
- Unique three piece telescoping down tube
- 360 degree locking bung
- Heavy duty switch that is padlocked compatible

#### RELATED PRODUCTS:

- Filter kit (34850)
- Filter head (34851)
- Spin-on cartridge filter (34852)





3400

Product #	Flow Rate	Voltage	Inlet	Outlet	Power Cord	Hose	Duty Cycle
3400	15 gpm <i>(56.7 lpm)</i>	12 V DC	1" NPT	1" NPT	18 ft <i>(5.5 m)</i>	13 ft x 3/4" <i>(4 m x 19 mm)</i>	30 minute

#### **IMPORTANT**

Not for use with gasoline.





#### Filters, Regulators and Lubricators

Accessories

Pneumatic equipment requires a clean, controlled air supply to work at the highest efficiency. Alemite Compressed Air Components help ensure that your Alemite lubrication systems operate at a high standard, with minimal down time for repair due to poor air quality.

#### SECTION TWELVE

### COMPRESSED AIR COMPONENTS

#### FILTERS, REGULATORS AND LUBRICATORS

Alemite Compressed Air Components allow you to accurately and reliably regulate, clean, dry and lubricate the air going into your system. These high quality components improve productivity by reducing the risk of down time due to poor quality air supply. Alemite offers a variety of packages and individual filters, gauges, regulators and lubricators, allowing you to choose the best option to meet your need.

#### **Filter and Regulator Packages**

Alemite Filter and Regulator Packages include the filter, moisture separator with auto drain, air regulator and air gauge, along with required connecting hardware.

Product #	Max Inlet Pressure	Inlet/Outlet		Moisture Separator	Regulator and Gauge	Connector (2 each)	Auto-Drain	Weight
338860	250 psi <i>(17 bar)</i>	1/4" NPTF(f)	125 psi <i>(9 bar)</i>	5644-2	7604-B	327033	343303	2.8 lb (1.3 kg)
338862	250 psi <i>(17 bar)</i>	1/2" NPTF(f)	125 psi <i>(9 bar)</i>	386295-1	7608-B	51888	343303	4.0 lb (1.8 kg)

#### Regulators

Constant regulated pressure prevents damage to air operated equipment. Alemite regulators include a pressure relief feature which bleeds off excess pressure when adjustment to lower pressure occurs. Strainer is included with each regulator.



Product #	Max Inlet Pressure	Inlet/Outlet	Max Regulated Pressure	Pressure Gauge	Air Gauge Inlet	Weight
7604-B	300 psi <i>(21 bar)</i>	1/4" NPTF(f)	125 psi <i>(9 bar)</i>	323449-4	1/4" NPT(m)	2.3 lb (1.0 kg)
7604-1	300 psi <i>(21 bar)</i>	1/4" NPTF(f)	125 psi <i>(9 bar)</i>	_	-	2.1 lb (0.95 kg)
7606-B	300 psi <i>(21 bar)</i>	3/8" NPTF(f)	125 psi <i>(9 bar)</i>	323449-4	1/4" NPT(m)	2.3 lb (1.0 kg)
7606-1	300 psi <i>(21 bar)</i>	3/8" NPTF(f)	125 psi <i>(9 bar)</i>	-	-	2 lb (0.91 kg)
7608-B	300 psi <i>(21 bar)</i>	1/2" NPTF(f)	125 psi <i>(9 bar)</i>	323449-4	1/4" NPT(m)	3.5 lb (1.6 kg)
7608-1	300 psi <i>(21 bar)</i>	1/2" NPTF(f)	125 psi <i>(9 bar)</i>	_	_	3.2 lb (0.91 kg)
7612-B	250 psi <i>(17 bar)</i>	3/4" NPTF(f)	125 psi <i>(9 bar)</i>	323449-4	1/4" NPT(m)	6.3 lb (2. <i>9 kg)</i>
7616-B	250 psi <i>(17 bar)</i>	1" NPT	125 psi <i>(9 bar)</i>	323449-4	1/4" NPT(m)	6.3 lb (2.9 kg)
7624-A	300 psi <i>(21 bar)</i>	1/4" NPTF(f)	125 psi <i>(9 bar)</i>	391421	1/8" NPT(m)	2 lb <i>(0.91 kg)</i>





#### FILTERS, REGULATORS AND LUBRICATORS

#### **Filter/Regulators**

Alemite Filter/Regulators are ideal when space is limited. These units offer combined construction, efficiently cleaning and drying air in a compact space.

Product #	Max Inlet Pressure	Inlet/Outlet	Airflow @ 90 psi (6 bar)	Bowl Capacity	Operating Temperature	Weight
7936	150 psi <i>(10 bar)</i>	1/4" NPTF(f)	-	1 oz <i>(28 g)</i> - Polycarbonate	32°F - 125°F (0°C - 52°C)	0.6 lb <i>(0.27 kg)</i>
7504-1	250 psi <i>(17 bar)</i>	1/4" NPT	30 cfm	2 oz <i>(57 g)</i> - Metal	32°F - 125°F (0°C - 52°C)	1.6 lb <i>(0.72 kg)</i>
7506-1	250 psi <i>(17 bar)</i>	3/8" NPT	40 cfm	2 oz <i>(57 g)</i> - Metal	32°F - 125°F (0°C - 52°C)	1.8 lb <i>(0.82 kg)</i>
7508	250 psi <i>(17 bar)</i>	1/2" NPT	90 cfm	7.2 oz <i>(204 g) -</i> Metal	32°F - 175°F (0°C - 52°C)	4.3 lb <i>(1.95 kg)</i>

#### **Air Pressure Gauges**

Alemite Air Pressure Gauges accurately indicate air pressure being applied to air operated equipment.



Product #	Dial Range	Connection Location	Connection Thread	Weight
323449-4	0 - 200 psi <i>(0 - 14 bar)</i>	Back	1/4" NPTF(m)	0.3 lb <i>(0.14 kg)</i>
339948	0 - 160 psi <i>(0 - 11 bar)</i>	Back	1/4" NPTF(m)	0.3 lb (0.14 kg)
<b>391421</b> <sup>(1)</sup>	0 - 160 psi <i>(0 - 11 bar)</i>	Back	1/8" NPTF(m)	0.3 lb (0.14 kg)

<sup>(1)</sup>Shown on above Filter/Regulator (7936)



### COMPRESSED AIR COMPONENTS

#### FILTERS, REGULATORS AND LUBRICATORS

#### Filters

Alemite Filters provide 2 stage filtration, removing condensation and foreign material with minimal pressure drop. Metal bowl construction for durability, and built in sight glass to easily see condensate level.



Product #	Max Inlet Pressure	Inlet/Outlet	Air Flow @ 90 psi (6 bar) Inlet Pressure	Bowl Capacity	Max Operating Temperature	Required Automatic Drain	Weight
5604-3	250 psi <i>(17 bar)</i>	1/4" NPTF(f)	53 cfm	4.4 oz (124.7 g)	175 °F <i>(79 °C)</i>	343303	1.4 lb <i>(0.6 kg)</i>
5606-3	250 psi <i>(17 bar)</i>	3/8" NPTF(f)	80 cfm	4.4 oz (124.7 g)	175 °F <i>(79 °C)</i>	343303	1.4 lb <i>(0.6 kg)</i>
5608-3	250 psi <i>(17 bar)</i>	1/2" NPTF(f)	85 cfm	4.4 oz (124.7 g)	175 °F (79 ℃)	343303	1.1 lb <i>(0.5 kg)</i>
5612-2	250 psi <i>(17 bar)</i>	3/4" NPTF(f)	270 cfm	16 oz <i>(453.6 g)</i>	150 °F <i>(65 ℃)</i>	B334547-1	5.6 lb (2.5 kg)
5616-2	250 psi <i>(17 bar)</i>	1" NPTF(f)	350 cfm	16 oz <i>(453.6 g)</i>	150 °F <i>(65 ℃)</i>	B334547-1	6.0 lb (2.7 kg)
5644-2	250 psi <i>(17 bar)</i>	1/4" NPTF(f)	50 cfm	5 oz (141.7 g)	175 °F (79 ℃)	343303 (Included)	1.4 lb <i>(0.6 kg)</i>

#### Lubricators

Alemite Lubricators add a regulated amount of lubricant to pressurized air. They feature a single dial control, and handle lubricant viscosities up to 800 SSU at 100 °F. Metal bowl construction for durability, and built in site glass to easily see fluid level.



5908-3

Product #	Max Inlet Pressure	Inlet/Outlet	Air Flow @ 90 psi (6 bar) Inlet Pressure	Bowl Capacity	Max Operating Temperature	Weight
5904-3	250 psi <i>(17 bar)</i>	1/4" NPTF(f)	40 cfm	2.6 oz. (73.7 g)	175 °F <i>(80 °C)</i>	1.2 lb <i>(0.5 kg)</i>
5906-3	250 psi <i>(17 bar)</i>	3/8" NPTF(f)	60 cfm	2.6 oz. (73.7 g)	175 °F <i>(80 °C)</i>	1.2 lb (0.5 kg)
5908-3	250 psi <i>(17 bar)</i>	1/2" NPTF(f)	90 cfm	2.6 oz. (73.7 g)	175 °F <i>(80 °C)</i>	1.2 lb (0.5 kg)
5912-2	250 psi <i>(17 bar)</i>	3/4" NPTF(f)	330 cfm	16 oz <i>(453.6 g)</i>	150 °F <i>(66 °C)</i>	6.2 Lb.(2.8 kg)
5916-2	250 psi <i>(17 bar)</i>	1" NPTF(f)	350 cfm	16 oz <i>(453.6 g)</i>	150 °F <i>(66 °C)</i>	6.0 lb <i>(2.7 kg)</i>



### **COMPRESSED AIR COMPONENTS**

#### ACCESSORIES

#### **Adapters - Air**

Product #	Thread	Туре
307115	1/4" NPTF(m)	Adapter for use with 307111
307116	1/4" NPTF(f)	Adapter for use with 307112
328034	1/4" NPTF(m)	Adapter for use with 328030
B328034 <sup>(1)</sup>	1/4" NPTF(m)	Adapter for use with 328030
328036	3/8" NPTF(m)	Adapter for use with 328031
328033	1/2" NPTF(m)	Adapter for use with 328032
328037	3/4" NPTF(m)	Adapter for use with 328032

<sup>(1)</sup> Comes in a blister package

#### Automatic Drain Mechanism

• Float controlled mechanism automatically discharges captured moisture when the bowl nears capacity



• Fits all Alemite moisture separators

### Automatic Drain Mechanism (B334547-1)

• For use with Units 5612-2 and 5616-2

#### Automatic Drain Mechanism (343303)

• For use with Units 5604-3, 5606-3 and 5608-3

#### **Couplers - Air**

Product #	Thread	Туре
307111	1/4" NPTF(m)	Coupler, standard duty
307112	1/4" NPTF(f)	Coupler, standard duty
328030	1/4" NPTF(f)	Coupler, extra heavy duty standard type
B328030 <sup>(1)</sup>	1/4" NPTF(f)	Coupler, extra heavy duty standard type
B330604 <sup>(1)</sup>	1/4" NPTF(m)	Coupler, extra heavy duty standard type
328031	1/2" NPTF(f)	Coupler, extra heavy duty volume type
328032	3/4" NPTF(f)	Coupler, extra heavy duty volume type

<sup>(1)</sup> Comes in a blister package

#### **Air Blow Gun**

- Meets OSHA standards
- Air inlet ¼" NPTF(f)

#### Air Blow Gun (6647)

In loose packaging

#### Air Blow Gun (B6647)

• In a blister package





SECTION THIRTEEN



### **SINGLE POINT LUBRICATORS**



- Grease Lubricators
- Spring Driven Lubricators

Alemite Single Point Lubricators provide reliable lubrication for single points requiring constant lubrication. Available in grease or oil models, Alemite Single Point Lubricators are self contained and adjustable, and are especially useful for remote or difficult to access lubrication points.

### **SINGLE POINT LUBRICATORS**



#### **GREASE LUBRICATORS**

#### 24/7 Single-Point, Automatic Lubricators

Alemite 1751 Series automatic lubricators are ready-to-use straight from the box. Filled with a wide range of high-performance Alemite lubricants, these units offer tool-free activation and setup for simple and accurate adjustment of lubricant flow.

#### FEATURES

- Flexible dispense rate from one to 12 months; also stoppable
- Easily adjustable; no tools needed
- Transparent lubricant container allows visual inspection
- Compact size enables installation in confined areas
- Greases and chain oils available
- Alemite 24/7 instruction manual includes information to help calculate correct dispense rate

#### TYPICAL APPLICATIONS INCLUDE:

- Confined and difficult-to-access locations
- Bearing housing lubrication
- Electric motors
- Fans and pumps
- Conveyors
- Cranes
- Chains
- Elevators and escalators

Product # <sup>(1)</sup>	Description	Capacity	Temperature Range	Pressure Ratings (max psi at startup)	Weight (lubricant included)
1751-WA	Wide application grease	4.2 fl. oz. (125 ml)	-20 to 285 °F (-30 to 140 °C)	75 psi <i>(5 bar)</i>	7 oz. <i>(200 g)</i>
1751-FG	Food grade grease (NSF approved)	4.2 fl. oz. (125 ml)	-5 to 230 ℉ (-20 to 110 ℃)	75 psi <i>(5 bar)</i>	7 oz. <i>(200 g)</i>
1751-MT	Medium temperature oil	4.2 fl. oz. (125 ml)	5 to 194 °F (-15 to 90 °C)	75 psi <i>(5 bar)</i>	7 oz. <i>(200 g)</i>
1751- <b>C</b> F	Custom-filled lubricant	4.2 fl. oz. (125 ml)	varies by application	75 psi <i>(5 bar)</i>	7 oz. <i>(200 g)</i>

<sup>(1)</sup>All models are sold in packs of 10





### **SINGLE POINT LUBRICATORS**

#### **GREASE LUBRICATORS**

#### **Easylube**®

Alemite's Easylube<sup>®</sup> Automatic Grease Lubricator is corrosion, dust and moisture resistant, and is easily adjustable to deliver controlled lubrication for up to 12 months.

#### FEATURES:

- Easily adjust dispensing time and volume 1 to 12 months
- Long life lithium battery pack (CR-P2 6V, 1300 mah)
- Refillable reservoir can be used repeatedly
- Warning light flashes to indicate low grease supply or grease blockage
- Can be installed up to 15 feet (4.6 m) from lubrication point, to serve hard to reach areas
- UL rated for Class 1, Division 2, Groups B, C and D: Class II, Division 2, Groups F & G hazardous locations
- Body's heat resistance 10 to 194 °F (-12 to 90 °C)
- Dimensions: 6" x 3.3" (152 mm x 84 mm)
- Connection Thread: 1/2" NPT(m)
- Available as a single unit or in packs of 10

#### **RECOMMENDED ACCESSORIES:**

- Refill Positioning Cover (339589)
- Refill Nipple <sup>1</sup>/<sub>2</sub>" PT(f) (339590)

Product #	Description	Capacity		Pressure Ratings (psi)	Weight
1746-151	Easy Lube Automatic Lubricator	5 oz (142 g)	-5 to 140 °F (- <i>20 to 60 °C</i> )	75 psi <i>(5 bar)</i>	1.6 lb <i>(0.72 kg)</i>
1746-151X	Easy Lube Automatic Lubricator (Package of 10)	5 oz (142 g)	-5 to 140 °F <i>(-20 to 60 °C)</i>	75 psi <i>(5 bar)</i>	16.2 lb (7.34 kg)

#### **OPTIONAL ACCESSORIES:**

 Accessories for easy installation of Easylube<sup>®</sup> Single Point Lubricators

Product #	Description	Weight
339588	Refillable Grease Cup PT 1/2" (m)	0.2 lb <i>(0.09 kg)</i>
339589 <sup>(1)</sup>	Refill Grease Positioning Cover	0.1 lb <i>(0.05 kg)</i>
339590 <sup>(1)</sup>	Refill Grease Nipple, 1/2" PT(f)	0.2 lb <i>(0.09 kg)</i>
339592	Adapter, Straight, 1/2" (f) x 1/8" (m)	0.1 lb <i>(0.05 kg)</i>
339594	Adapter, Straight, 1/2" (f) x 1/4" (m)	0.1 lb <i>(0.05 kg)</i>
339596	Adapter, Straight, 1/2" (f) x 3/8" (m)	0.1 lb <i>(0.05 kg)</i>
339598	Remote mounting bracket for 6 mm metal tubing	0.5 lb <i>(0.23 kg)</i>
339600	Adapter, Straight, 1/2" (f) x 8 mm (m)	0.1 lb <i>(0.05 kg)</i>
339603	Battery Pack, Lithium, 6 V	0.1 lb <i>(0.05 kg)</i>
387390	Check Valve, 1/4" (f) x 1/4" (m)	0.8 lb <i>(0.36 kg)</i>

### Easylube reference table for setting dispensing time and volume

Time Setting	Switch (On)	Daily (24 Hrs)	Weekly (7 Days)	Monthly (30 Days)
1 M	1	0.17 oz <i>(4.8 g)</i>	1.18 oz (33.5 g)	5.07 oz (143.7 g)
2 M	2	0.08 oz (2.3 g)	0.59 oz (16.7 g)	2.54 oz (72.0 g)
3 M	2+1	0.06 oz (1.7 g)	0.39 oz (11.1 g)	1.69 oz <i>(47.9 g)</i>
4 M	4	0.04 oz (1.1 g)	0.30 oz (8.5 g)	1.27 oz (36.0 g)
5 M	4+1	0.03 oz <i>(0.9 g)</i>	0.24 oz <i>(6.8 g)</i>	1.01 oz (28.6 g)
6 M	4+2	0.03 oz <i>(0.9 g)</i>	0.20 oz (5.7 g)	0.85 oz (24.1 g)
7 M	4+2+1	0.02 oz <i>(0.6 g)</i>	0.17 oz (4.8 g)	0.72 oz (20.4 g)
8 M	8	0.02 oz <i>(0.6 g)</i>	0.15 oz (4.3 g)	0.63 oz (17.9 g)
9 M	8+1	0.02 oz <i>(0.6 g)</i>	0.13 oz (3.7 g)	0.56 oz (15.9 g)
10 M	8+2	0.02 oz <i>(0.6 g)</i>	0.12 oz (3.4 g)	0.51 oz (14.5 g)
11 M	8+2+1	0.02 oz <i>(0.6 g)</i>	0.11 oz (3.1 g)	0.46 oz (13.0 g)
12 M	8+4	0.01 oz <i>(0.3 g)</i>	0.10 oz (2.8 g)	0.42 oz (11.9 g)

<sup>(1)</sup> Recommended accessories



1746-151

### **SINGLE POINT LUBRICATORS**



#### **SPRING DRIVEN LUBRICATORS**

Alemite Spring Driven Lubricators are a proven, simple method to deliver lubrication.

#### Visi-Lube Automatic Lubricator

FEATURES:

- Clear plastic allows easy monitoring of grease level
- Refillable through standard hydraulic grease fitting
- Sturdy, 1 piece steel base and core
- Controls grease flow through spring pressure (3 pressure springs included)
- Safety vent prevents overflowing
- Connection Thread: 1/8" NPFT(m)



Product #	Description	Capacity	Temperature Range	Spring	Pressure Ratings	Color	Weight
	Visi-Lube	1.22 oz (34.6 g)	-40 to 150 °F (- <i>4 to 66 °C)</i>	Extra Heavy	ra Heavy 5.8 psi <i>(0.40 bar)</i> full - 3.6 psi <i>(0.25 bar)</i> empty		0.5 lb <i>(0.23 kg)</i>
B1741-A	Visi-Lube	1.22 oz (34.6 g)	-40 to 150 °F (- <i>4 to 66 °C)</i>	Heavy	4.6 psi <i>(0.32 bar)</i> full - 2.9 psi <i>(0.20 bar)</i> empty	Green	0.5 lb <i>(0.23 kg)</i>
	Visi-Lube	1.22 oz (34.6 g)	-40 to 150 °F (- <i>4 to 66 °C)</i>	Standard	3.5 psi <i>(0.24 bar)</i> full - 2.2 psi <i>(0.15 bar)</i> empty	Orange	0.5 lb <i>(0.23 kg)</i>

#### **Automatic Pressure Cup**

FEATURES:

- Adjustable knob controls lubricant flow
- Tapered metering pin attached to unit piston ensures uniform flow
- Refillable through standard hydraulic grease fitting
- Includes 3 variable pressure springs
- Connection Thread: <sup>1</sup>/<sub>4</sub>" NPFT(m)



43570-A2

Product #	Description	Capacity	Temperature Range	Spring	Pressure Ratings (psi)	Color	Weight
43570-A2	Automatic Pressure Cup	1.75 oz <i>(50 g)</i>	-40 to 150 °F <i>(-4 to 66 °C)</i>	Extra Heavy	14.1 psi <i>(0.97 bar)</i> full - 6.60 psi <i>(0.46 bar)</i> empty	Black	1.4 lb (0.63 kg)
	Automatic Pressure Cup	1.75 oz <i>(50 g)</i>	-40 to 150 °F (-4 to 66 °C)	Heavy	8.60 psi <i>(0.59 bar)</i> full - 3.90 psi <i>(0.27 bar)</i> empty	Green	1.4 lb (0.63 kg)
	Automatic Pressure Cup	1.75 oz <i>(50 g)</i>	-40 to 150 °F (-4 to 66 °C)	Standard	6.60 psi <i>(0.46 bar)</i> full - 3.10 psi <i>(0.21 bar)</i> empty	Orange	1.4 lb (0.63 kg)

**SECTION FOURTEEN** 



### **LUBRICATION ACCESSORIES**



- Lube Truck Accessories
- Dollies and Hand Trucks
- Accessories

Alemite Lubrication Accessories provide safe and efficient options to improve ease of use, workplace safety and productivity.

### **LUBRICATION ACCESSORIES**

#### LUBE TRUCK ACCESSORIES

Alemite lubrication accessories help simplify lubrication processes, improving productivity.

#### **Tie Down Kits**

Alemite Tie-Down Kits provide safe mounting of pumps and drums to truck platform or bed.

#### FEATURES:

- Tie-down rods hook into eye bolt
- · Hand-sized knobs provide quick removal of tie-down rod for easy drum changes

Product #	Drum Size	Use with Cover	Weight
321340	120 lb	338371, 338977, 323800-4	7.3 lb (3.3 kg)
334850	400 lb	-	8.8 lb (4.0 kg)

### Alemite Dollies and Hand Trucks provide safe and easy movement of product containers. They are constructed of steel for durability and performance.

#### **Dollies**

FEATURES:

• Sturdy, all steel welded construction

**DOLLIES AND HAND TRUCKS** 

• 4 free-swiveling casters for smooth movement





336899



Product #	Drum Size	Diameter	Weight
316315-5	16 gallon/120 lb	20" <i>(508 mm)</i>	10 lb <i>(4.5 kg)</i>
336899	55 gallon/400 lb	23.5" <i>(597 mm)</i>	18 lb <i>(8.2 kg)</i>
336575-B1	16 gallon/120 lb	14.3" <i>(363 mm)</i>	6.5 lb <i>(2.9 kg)</i>





316315-5

#### **SECTION FOURTEEN**



### **LUBRICATION ACCESSORIES**

#### **DOLLIES AND HAND TRUCKS**

#### **Hand Trucks**

#### FEATURES:

- Sturdy steel construction
- Stable base (6777-5)



Product #	Use With	Dimensions	Weight
338958	35 lb , 120 lb containers	25" (63.5 cm) L x 20" (50.8 cm) W x 37.5" (95.3 cm) H	19.2 lb <i>(8.7 kg)</i>
6777-5	7181 and 7149 Series Metal Bucket Pumps	18" ( <i>45.7 cm</i> ) width	29.0 lb <i>(13.1 kg)</i>

#### **Lube Carts**

#### FEATURES:

- Designed space for hose reel
- Pivoting back wheels for easy moving around corners
- · Arm extends to hold control handle or meter
- Pivoting handle to allow operator to manually move the cart, or attach to a motorized cart



Product #	Load Capacity	Dimensions	Weight
340341	55 gallon / 400 lb	38" (96.5 cm) L x 26" (66.0 cm) W	89 lb <i>(40.3 kg)</i>

#### **SECTION FOURTEEN**

### **LUBRICATION ACCESSORIES**



#### ACCESSORIES

#### **Additional Accessories**

Product #	Description
301980	Swivel
306586	Tire Gauge
317850-1	12" Whip Hose
321206	Low Level Shut Off
340062	Grease Meter Adapter Kit 575 & 585 to use 3530 Series grease gun
340276	Swivel Assembly For 7371, 7372
340349	Insert, Coupler, Bpg grubber - Nitrile 70 Duro
340741	Switch, Speed Control
391421	Air Pressure Gauge
41531	Male Adapter
42763	Pipe Coupling
42802	Pipe Coupling
51219	Swivel
6067-1	Hi-Lo Adapter
6239	Push Type Adapter Use B6239
6278	Hydraulic Extension
6764-4	Drum Carrier
6783	Adapter, Bulk Packed
7542	Hose Assembly
A908-A	Hose with Pin Coupler
B308730	Coupler
B6304-B	Hydraulic Coupler Blister Pack
B6304-C	Hydraulic Coupler Blister Pack
B6509-D	Swivel Coupler Blister Pack
В6509-Е	Swivel Coupler Blister Pack


#### **Additional Hoses**

Product #	Description	Coupling Specification	Hose ID
317811-100	Hose LP	1/2" x 1/2"(m)	1/2"
317813-1	Hose MP	1/2" x 1/2" (m)	1/2"
317813-100	Hose MP	1/2" x 1/2"(m)	1/2"
317813-80	Hose MP	1/2" x 1/2" (m)	1/2"
317860-1	Hose MP	1/4" x 1/4" (m)	1/4" x 12" <i>(30 cm)</i>
317882-2	Hose HP	3/8" x 3/8" (m)	3/8"
317898-5	Hose suction	3/4" (m) x 1" (m)	3/4"

SECTION FIFTEEN

# ALEMITE\*

### **OIL MIST SYSTEMS**



- Oil-Mist Generators
- High Capacity Oil-Mist Generators
- Oil-Mist System Components
- Oil-Mist System Accessories
- Oil Mist Nozzle Performance Curves
- Large Capacity Generator Performance Curves

Alemite oil mist systems are used to service all types of machine elements that require continuous lubrication, such as rolling element bearings and chain drives. These reliable systems have no moving parts, deliver a constant, measured stream of clean, atomized oil and are a cost-effective option for ongoing automatic lubrication.



#### **OIL-MIST GENERATORS**

Alemite Oil-Mist Generators provide lubrication for multiple lubrication points or machines.

#### 3920 Series

FEATURES:

- Relief value provides over-pressure protection
- Clear 1 pint nylon reservoir allows visual inspection of oil-level and mist generation
- Refill loader fitting assures contamination-free oil replenishment – requires manual refill pump (388034)
- Aluminum mist head provides corrosion protection for long trouble-free service
- Oil pick-up screen prevents entrance of contaminants into mist generator

#### INCLUDES:

- Float switch provides signal when oil replenishment is required
- Filter/regulator adjusts mist generator performance; includes automatic water drain
- Air solenoid value allows automatic on-off operation when wired to machine driver or control
- Steel mounting plate pre-piped assembly allows quick installation

Product #	CFM nominal	Flow range	Mounting plate	Oil heater	Oil level switch	Filter/ regulator	Air solenoid value
3922-A	1	0.3 - 1.4 CFM	-	-	-	-	-
3922-AC	1	0.3 - 1.4 CFM	Yes	-	-	Yes	120 VAC
3922-B	1	0.3 - 1.4 CFM	-	-	120 VAC	-	-
3922-BC	1	0.3 - 1.4 CFM	Yes	-	120 VAC	Yes	120 VAC
3922-BD	1	0.3 - 1.4 CFM	Yes	-	220 VAC	Yes	220 VAC

Approximate oil consumption rate = 0.277 x CFM = ounces per hour of operation



#### **OIL-MIST GENERATORS**

#### **3940 Series**

#### FEATURES:


- Relief value provides over-pressure protection
- Refill loader fitting assures contamination-free oil replenishment – requires manual refill pump (388034)
- Oil level sight glass provides visual inspection of oil level
- Cast aluminum 1 gallon reservoir baked polyester powder coated for decades of corrosion protection

**INCLUDES:** 

- Float switch (inside the reservoir) provides signal when oil replenishment is required
- Filter/regulator adjusts mist generator performance; includes automatic water drain
- Air solenoid value allows automatic on-off operation when wired to machine driver or control

Product #	CFM nominal	Flow range	Mounting plate	Oil heater	Oil level switch	Filter/ regulator	Air solenoid value
3942-BC	1	0.3 - 1.4 CFM	Yes	-	120 V AC	Yes	120 V AC
3942-BD	1	0.3 - 1.4 CFM	Yes	-	220 V AC	Yes	220 V AC
3942-CB	1	0.3 - 1.4 CFM	Yes	120 V AC	120 V AC	Yes	-
3942-CC	1	0.3 - 1.4 CFM	Yes	120 V AC	120 V AC	Yes	120 V AC
3942-DD	1	0.3 - 1.4 CFM	Yes	220 V AC	220 V AC	Yes	220 V AC
3943-B	2.3	0.8 - 3.1 CFM	-	-	120 V AC	-	-
3943-BC	2.3	0.8 - 3.1 CFM	Yes	-	120 V AC	Yes	120 V AC
3943-BD	2.3	0.8 - 3.1 CFM	Yes	-	220 V AC	Yes	220 V AC
3943-CB	2.3	0.8 - 3.1 CFM	Yes	120 V AC	120 V AC	Yes	-
3943-CC	2.3	0.8 - 3.1 CFM	Yes	120 V AC	120 V AC	Yes	120 V AC
3943-DD	2.3	0.8 - 3.1 CFM	Yes	220 V AC	220 V AC	Yes	220 V AC

Approximate oil consumption rate = 0.277 x CFM = ounces per hour of operation





#### **OIL-MIST GENERATORS**

#### **Modular Oil-Mist Lubrication Generators**


The Alemite modular oil-mist generators includes a 3 gallon reservoir with clean-out/inspection plate, relief valve, manual oil loader valve, mist pressure gauge, inlet air assembly (filter with auto water drain, regulator and pressure gauge) and oil heater.

#### INCLUDES:

- Air temperature digital display (optional)
- 3 gallon (usable) oil reservoir
- Control box with switches (optional)
- Manual oil fill loader fitting
- Pressure relief valve
- Air heater (optional)
- Oil level sight glass
- Oil temperature gauge
- Air regulator with gauge
- Air filter with auto water drain
- Internal oil heater
- Internal float switches
- Auto-refill oil solenoid valve (optional)
- Mist pressure gauge

#### **OPTIONAL ACCESSORIES:**

- Signal devices
  - Horn
  - Alarm
  - Refill operation
  - Normal
- Automatic refill pump (388415)





#### **OIL-MIST GENERATORS**

#### **Modular Oil-Mist Lubrication Generators**

Product # <sup>(1)</sup>	Voltage	Flow rate
31151-(X)	115 V	1 CFM
31152-(X)	115 V	2.3 CFM
31154-(X)	115 V	4.3 CFM
31159-(X)	115 V	9.7 CFM
32301-(X)	230 V	1 CFM
32302-(X)	230 V	2.3 CFM
32304-(X)	230 V	4.3 CFM
32309-(X)	230 V	9.7 CFM

<sup>(1)</sup> See table at right for ordering various options

		V	ersions	(1)	
Product description	A	В	С	D	E
Basic oil-mist generator with 3 gallon reservoir (Basic mist generator with 3 gallon reservoir with clean-out/ inspection plate, relief valve, manual oil loader valve, mist pressure gauge, inlet air assembly (filter with auto water drain, regulator and pressure gauge) and oil heater (order manual refill pump 388034 separately if indicated))	•	•	•	•	•
Mounting plate		•	•	•	•
Audible and visual alarm lights		•	•	•	•
High/low mist pressure switches		•	•	•	•
NEMA 4 control box		•	•	•	•
Automatic oil refill capability with solenoid valve, filter and switch <sup>(2)(3)</sup>			•	•	
Air heater and temperature controller				•	•

<sup>(1)</sup> A manual pump (P/N 388034) is required to refill oil reservoir. Sold separately.

<sup>(2)</sup> Does not include pneumatic refill pump

<sup>(3)</sup> Includes 40 micron cleanable oil filter

Approximate oil consumption rate = 0.277 x CFM = ounces per hour of operation

#### **Part Number Configuration Examples:**

#### 31159-A

Basic generator with 9.7 CFM nozzle, oil heater and mist pressure gauge only. 115 V AC supplied power.

#### 32304-B

Basic generator with 4.3 CFM nozzle, oil heater, mist pressure gauge, mounting plate, mist pressure switches, alarm lights and NEMA 4 control box. 230 V AC supplied power.

#### 31152-C

Basic generator with 2.3 CFM nozzle, oil heater, mist pressure gauge, mounting plate, mist pressure switches alarm lights and NEMA 4 control box, automatic oil refill capability. 115 V AC supplied power.



#### **High Capacity Oil-Mist Generators**

#### FEATURES:

- 3.6 gallon oil reservoir
- Low oil level float switch
- Mist pressure switch (high & low)
- Oil level sight glass
- Air pressure gauge
- Mist pressure gauge
- Oil temperature gauge

#### OPTIONAL ACCESSORIES

- Alarm annunciator (387275)
  - Required to provide visual/audible alarm signals
- Automatic oil refill kit (385789)
  - Includes 3-float float switch and in-line oil filter
  - Refill kit also requires oil solenoid valve 115 V (383647-1) 230 V (383647)
- Automatic refill pump package (388415)
  - Includes 1:1 ratio air-driven pump with accessories including filter/regulator, 7 ft long hose and valves designed for use with 55 gallon oil drums.

Product #	CFM nominal	Flow range	No. of nozzles	Mist outlet	Voltage
3725-A6	9.7	3.5 - 16.5 CFM	1	2-1/2" NPTF(f)	120 V AC, 60/50 HZ
3720-A6	13	5.2 - 21 CFM	1	2-1/2" NPTF(f)	120 V AC, 60/50 HZ
3721-A6	21	7.5 - 33 CFM	1	2-1/2" NPTF(f)	120 V AC, 60/50 HZ
3722-A6	41	15 - 45 CFM	2	2-1/2" NPTF(f)	120 V AC, 60/50 HZ
3726-A6	65	31 - 73 CFM	2	3" NPTF(f)	120 V AC, 60/50 HZ
3720-B6	13	5.2 - 21 CFM	1	2-1/2" NPTF(f)	240 V AC, 60/50 HZ
3721-B6	21	7.5 - 33 CFM	1	2-1/2" NPTF(f)	240 V AC, 60/50 HZ
3722-B6	41	15 - 45 CFM	2	2-1/2" NPTF(f)	240 V AC, 60/50 HZ
3726-B6	65	31 - 73 CFM	2	3" NPTF(f)	240 V AC, 60/50 HZ

Approximate oil consumption rate = 0.277 x CFM = ounces per hour of operation





#### **SECTION FIFTEEN**



### **OIL MIST SYSTEMS**

#### **HIGH CAPACITY OIL-MIST GENERATORS**

### High Capacity Oil-Mist Generators with Air Heater

FEATURES:

- Thermo-Aire® air heater
- 3.6 gallon oil reservoir
- Low oil level float switch
- Mist pressure switch (high & low)
- Oil level sight glass
- Air pressure gauge
- Mist pressure gauge
- Oil temperature gauge
- Air temperature gauge

#### **OPTIONAL ACCESSORIES**

- Alarm annunciator (387275)
  - Required to provide visual/audible alarm signals.
- Automatic oil refill kit (385789)
  - Includes 3-float float switch and inline oil filter.
  - Refill kit also requires oil solenoid valve 115 V (383647-1) 230 V (383647)
- Automatic refill pump package (388415)
  - Includes 1:1 ratio air-driven pump with accessories including filter/regulator, 7 ft long hose and valves designed for use with 55 gallon oil drums.

Product #	CFM nominal	Flow range	No. of nozzles	Mist outlet	Voltage solenoid and oil heater	Voltage air heater
3730-RW6	13	5.2 - 21	1	2-1/2" NPTF(f)	120 V AC, 60/50 Hz	240 V AC, 60/50 Hz
3731-RW6	21	7.5 - 33	1	2-1/2" NPTF(f)	120 V AC, 60/50 Hz	240 V AC, 60/50 Hz
3732-RW6	41	15 - 45	2	2-1/2" NPTF(f)	120 V AC, 60/50 Hz	240 V AC, 60/50 Hz
3736-RW6	65	31 - 73	2	3" NPTF(f)	120 V AC, 60/50 Hz	240 V AC, 60/50 Hz
3730-BW6	13	5.2 - 21	1	2-1/2" NPTF(f)	240 V AC, 60/50 Hz	240 V AC, 60/50 Hz
3731-BW6	21	7.5 - 33	1	2-1/2" NPTF(f)	240 V AC, 60/50 Hz	240 V AC, 60/50 Hz
3732-BW6	41	15 - 45	2	2-1/2" NPTF(f)	240 V AC, 60/50 Hz	240 V AC, 60/50 Hz
3736-BW6	65	31 - 73	2	3" NPTF(f)	240 V AC, 60/50 Hz	240 V AC, 60/50 Hz

Approximate oil consumption rate = 0.277 x CFM = ounces per hour of operation





#### **OIL-MIST SYSTEM COMPONENTS**

#### **Application Reclassifier Fittings**

Reclassifier fittings perform two critical functions:

- They maintain consistent system mist pressure for all lubrication points
- They deliver a measured amount of mist flow to each point, as determined by their orifice size

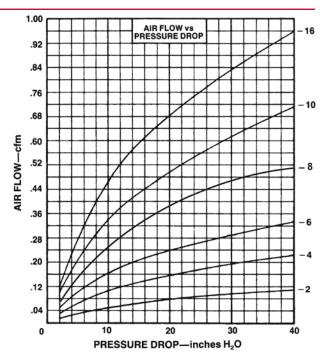
Every lubrication point requires a reclassifier fitting.

Since oil-mist can be applied to a wide array of machine elements (bearings, gears, chains, etc), Alemite offers four different types of fittings. Each type provides a different degree of reclassification of the dry mist into a suitable degree of wetness to adequately lubricate the element.

#### **Mist Fittings**

Primarily used for enclosed bearing housings and rely on the bearing velocity to provide the reclassifying function. They are used on both pure mist and purge mist applications. Brass fittings have black zinc finish.





Inlet 1/8"	NPT(f) <sup>(1)</sup>	Inlet 1/4" OD	tube fitting(2)				
Outlet 1/8" PTF(m) <sup>(1)</sup>	Outlet 1/4" NPT(m)	Outlet 1/8" PTF(m) <sup>(1)</sup>		Orifice			CFM @ 20 in. H <sub>2</sub> 0
Brass	Brass	Brass	303 SS	Diameter	Length	Flow area	
380791-2	-	381290-2	387603-2	0.032"	0.44"	0.0008	0.08
380791-4	381303-4	381290-4	387603-4	0.045"	0.44"	0.0016	0.16
380791-6	381303-6	381290-6	387603-6	0.055"	0.44"	0.0024	0.24
-	381303-8	381290-8	387603-8	0.068"	0.44"	0.0036	0.38
380791-10	381303-10	381290-10	387603-10	0.078"	0.44"	0.0048	0.49
380791-16	381303-16	381290-16	387603-16	0.089"	0.44"	0.0062	0.68

<sup>(1)</sup> SAE special short

<sup>(2)</sup> Includes nut and sleeve



#### **OIL-MIST SYSTEM COMPONENTS**

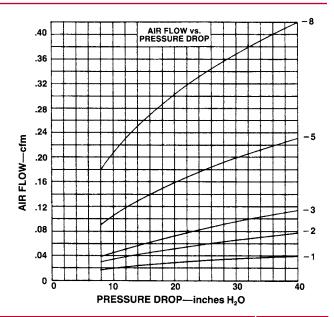
#### **Application Reclassifier Fittings**

#### **Spray Fittings**

Compared with mist fittings, spray fittings convert a greater percentage of mist into a wetter spray. Primarily used to lubricate chain, gear teeth and slow-moving equipment. Can also be used to apply a thin oil film on surfaces. Chiselpoint tip should be located within ½" to 1" of surface to be lubricated. Fittings have black zinc finish.







Inlet 1/8" NPT(m)	Inlet 1/4" OD tube fitting		Orifice		CFM @
Outlet 1/8" NPT(m)	Outlet 1/8" NPT(m)	Diameter	Length	Flow area	20 in. H <sub>2</sub> 0
-	381288-1	0.024"	1.38"	0.000452	0.03
381283-2	381288-2	0.035"	1.38"	0.000962	0.05
381283-3	381288-3	0.042"	1.38"	0.00138	0.07
381283-5	381288-5	0.055"	1.38"	0.00237	0.16
381283-8	381288-8	0.067"	1.38"	0.00352	0.30

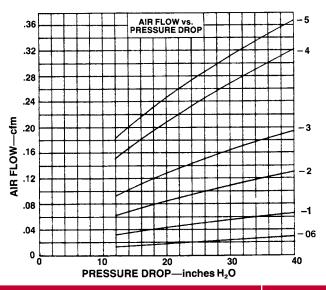


#### **OIL-MIST SYSTEM COMPONENTS**

#### **Condensing Fittings**

These fittings convert mist into liquid oil within the fitting itself. The condensed oil flows by gravity to the machine element. Fittings are made of brass with a bright zinc finish.





Inlet 1/8" NPTF(m)	Inlet 1/4" OD tube fitting		Orifice (baffled)		CFM @
Outlet 1/8" PTF(m) <sup>(1)</sup>	Outlet 1/8" PTF*(m)	Size	Length	Flow area	20 in. H <sub>2</sub> 0
381281-06	-	SLOT .014 R	0.38	0.0003	0.02
381281-1	381282-1	SLOT .020 R	0.38	0.0006	0.04
381281-2	381282-2	2 SLOTS .020 R	0.38	0.0012	0.08
381281-3	381282-3	3 SLOTS .020 R	0.38	0.0018	0.13
381281-4	-	5 SLOTS .020 R	0.38	0.0030	0.21
381281-5	381282-5	6 SLOTS .020 R	0.38	0.0036	0.25

<sup>(1)</sup> SAE special short



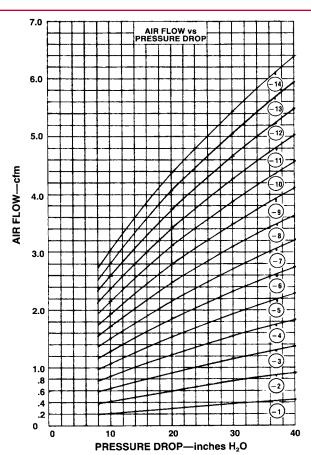


#### **OIL-MIST SYSTEM COMPONENTS**

#### **Spray Nozzle Fittings**

Like spray fittings, spray nozzle fittings convert mist into a wetter spray. Whenever the required mist flow exceeds the capacity of the maximum spray fitting size, spray nozzle fittings are used. Spray nozzle fittings contain from 1 to 14 flow holes. Each hole passes the same amount of mist as the largest spray fitting. Oneend threaded fittings (not shown) are usually installed from inside a very large bearing housing and have a tightening slot on the opposite end. Fittings are brass.





One end threaded		Both end	s threaded	Number of	Total flow area	CFM @
1/2" NPTF(m)	3/4" NPTF(m)	1/4" NPTF(m)	1/2" PTF(m) <sup>(1)</sup>	orifices <sup>(2)</sup>	(square inch)	20 in. H <sub>2</sub> 0
326370-1		383588-1	384280-1	1	0.00352	0.3
326370-2		383588-2	384280-2	2	0.00704	0.6
326370-3		383588-3	384280-3	3	0.01056	0.9
326370-4		383588-4	384280-4	4	0.01408	1.2
326370-5		383588-5	384280-5	5	0.01760	1.5
326370-6		383588-6	384280-6	6	0.02112	1.8
326370-7		383588-7	384280-7	7	0.02464	2.2
326370-8			384280-8	8	0.02816	2.5
326370-9			384280-9	9	0.03168	2.8
326370-10	383617-10		384280-10	10	0.03520	3.1
	383617-11			11	0.03872	3.4
	383617-12			12	0.04224	3.7
	383617-13			13	0.04576	4.0
	383617-14			14	0.04928	4.3

(1) SAE short

 $^{(2)}$  0.067 dia – 1.38 lg



#### **OIL-MIST SYSTEM COMPONENTS**

#### **Manifold blocks**

Designed to provide multiple threaded outlets from one mist header drop line. Two (2) mounting clamps included with all aluminum manifold blocks.



381192-2 (shown with mounting clamps)









Product #	Material	Size	End ports	Outlet ports 1/8" NPT(f)	Location	Length
381192-2	Aluminum	1-1/8" Square	3/8" NPT(f) / 3/8" NPT(f)	2	All on one side	3" <i>(76 mm)</i>
381193-2	Aluminum	1-1/8" Square	3/8" NPT(f) / 3/8" NPT(f)	3	All on one side	4" <i>(102 mm)</i>
381173-2	Aluminum	1-1/8" Square	3/8" NPT(f) / 3/8" NPT(f)	4	Two on one side, two on opposite side	3" <i>(76 mm)</i>
381174-2	Aluminum	1-1/8" Square	3/8" NPT(f) / 3/8" NPT(f)	8	Four on one side, four on opposite side	5" <i>(127 mm)</i>
381190-2	Aluminum	1-1/8" Square	3/8" NPT(f) / 3/8" NPT(f)	8	Four on one side, four on adjacent side	5" <i>(127 mm)</i>
388037	304 SS	1-1/2" Hex	3/4" NPT(f) / 1/2" NPT(f)	6	Two on each opposite flat	3" <i>(76 mm)</i>

#### **Manifold Block Plugs:**

#### End Port Pipe Plug (48925)

• ¾" NPT(m)

#### **Outlet Port Pipe Plug (1480)**

• 1/8" NPT(m)



#### **OIL-MIST SYSTEM COMPONENTS**

#### Sight Glass with Snap Valve (385662-A1)

Clear acrylic sight glass provides visual check of condensed oil. Brass snap valve permits quick draining and closes when released. Used on both manifold blocks and bearing housing drains. Includes ½" NPT(m) adapter. Add P/N 339596 adapter to attach to aluminum manifold blocks.

#### Sight Glass with 304SS Snap Valve (388243)

Clear acrylic sight glass provides visual check of condensed oil. 304SS snap valve permits quick draining and closes when released. Used on both manifold blocks and bearing housing drains. Includes 304SS ½" NPT(m) adapter.

#### SS Mist Manifold Assembly (388236)

Includes SS manifold block (P/N 388037), 4" long acrylic sight glass (P/N 388237), SS push-button drain valve, SS adapters and <sup>3</sup>/<sub>8</sub>" OD SS tube fitting.

#### **Mist Collection Container (387613)**

72 oz. Nalgene<sup>®</sup> bottle with special aluminum cap allows condensed oil and vented mist to be collected from up to six bearing housings. Translucent bottle allows visual inspection of oil level. Bottle is easily removable for proper disposal of condensed oil. Compatible with both mineral and synthetic oils. Cap has six (6) ¼" NPT(f) connections.







#### **OIL-MIST SYSTEM COMPONENTS**

#### Manual Refill Pump and Hose/Filter Assembly (388034)

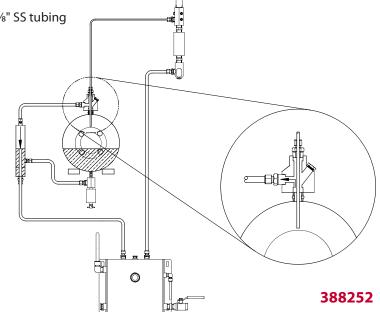
Permits refilling of mist generator oil reservoirs during operation. Includes Reservoir Refill Hose Assembly P/N 380696 (7 ft hose with 40 micron cleanable filter and loader coupler) that assures only clean, filtered oil enters reservoir. Pump has 3 gallon container and carry handle. Required on 1 pint, 1 gallon and modular mist generators without auto-refill capability.



#### Purge Mist Lubrication Kit (388252)

Includes all parts required to provide purge mist to one piece of equipment.

- M2 SS reclassifier/mist fitting
- 1/4" SS tubing
- Purge mist manifold assembly
- ¾" SS tubing
- Oil leveler sight bottle
- Exhaust/oil drain to collection container, 3/8" SS tubing
- Mist exhaust tube
- Collection container
- <sup>3</sup>⁄<sub>4</sub>" Drain valve
- Oil overflow tube
- ¾" SS tubing
- ¾" NPT or ½" NPT pump exhaust
- Pump cross section (ref)
- Mist manifold assembly
  - SS manifold
  - Sight glass
  - Push-button sight glass drain valve
- Mist inlet
- Mist exhaust
- ½" NPT pump connection
- Oil sump refill port





#### **OIL-MIST SYSTEM ACCESSORIES**

#### Automatic refill pump package (388415)

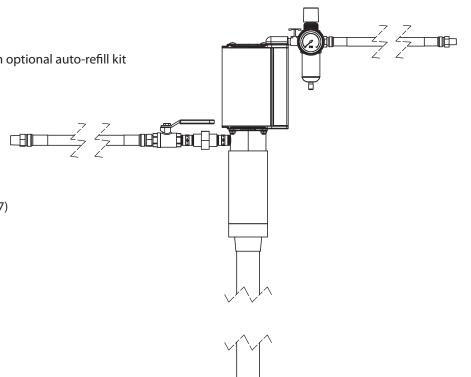
Includes 1:1 ratio air-driven pump with accessories including filter/regulator, 7 ft long hose and valves. For 55 gallon oil drums only (drum not included).

FOR USE WITH:

- Modular generators
  - C and D models only
- High-capacity generators
  - 3720 and 3730 models with optional auto-refill kit

#### INCLUDES:

- Hose assembly (317803-3)
- Hose assembly (317813-7)
- Suction tube (338147-4)
- Filter/regulator (7936)
- <sup>1</sup>/<sub>2</sub>" NPT union (17737)
- Adapter (51888)
- 1/2" NPT full port valve (388217)
- Ram pump (9916-A1)



#### **OIL-MIST SYSTEM ACCESSORIES**

#### Mist Pressure Gauge

#### 384889 – 1/4" NPT(m) back mount (384889) 382064 - 1/8" NPT(m) bottom mount (382064)

When installed in the mist distribution header of 1 pint and 1 gallon mist generators, these gauges provide visual assurance of proper mist pressure in the system. Included in other mist generator models. Gauges measure 0 to 100" H2O.

#### Alarm Annunciator (387275)

Provides both visual and audible warning of system faults when connected to oil level float switch and low/high mist pressure switch (optional). Includes red and green status lights, as well as audible horn with disable switch.

- Dry contacts provided to energize remote alarms • (10 amp max). 120 V AC, 50/60 Hz
- NEMA 4X non-metallic enclosure with mounting bracket
- Dimensions: 6.4" wide x 8.4" tall x 4.8" deep
- Use with all models that do not have status lights

#### Mist Pressure Switch (385033)

When installed in the mist distribution header of 1 pint and 1 gallon mist generators (and used in conjunction with an optional alarm annunciator), this switch responds to either a rise or a drop in system pressure by sending an alarm signal to the alarm annunciator. Factory set at 8" H2O (falling) and 55" H2O (rising) mist pressure. Settings can be easily adjusted in the field.

- Rated for 10 amp @ 120 V AC
- <sup>1</sup>/<sub>4</sub>" NPT(f) pipe connection and <sup>1</sup>/<sub>2</sub>" NPSM(f) conduit connection











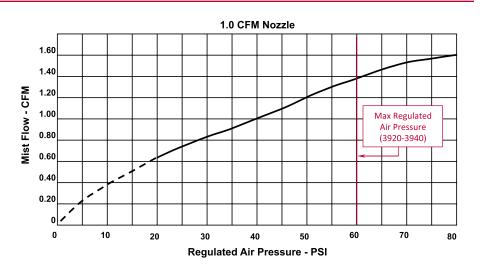
387275



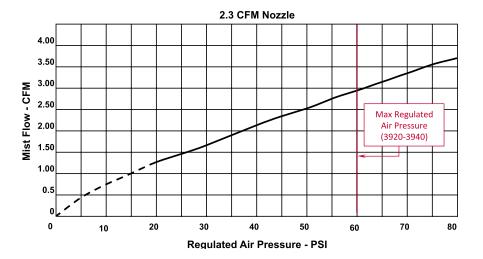


#### **OIL MIST NOZZLE PERFORMANCE CURVES**

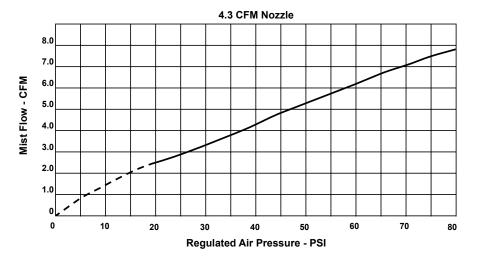




2.3 CFM Nozzle

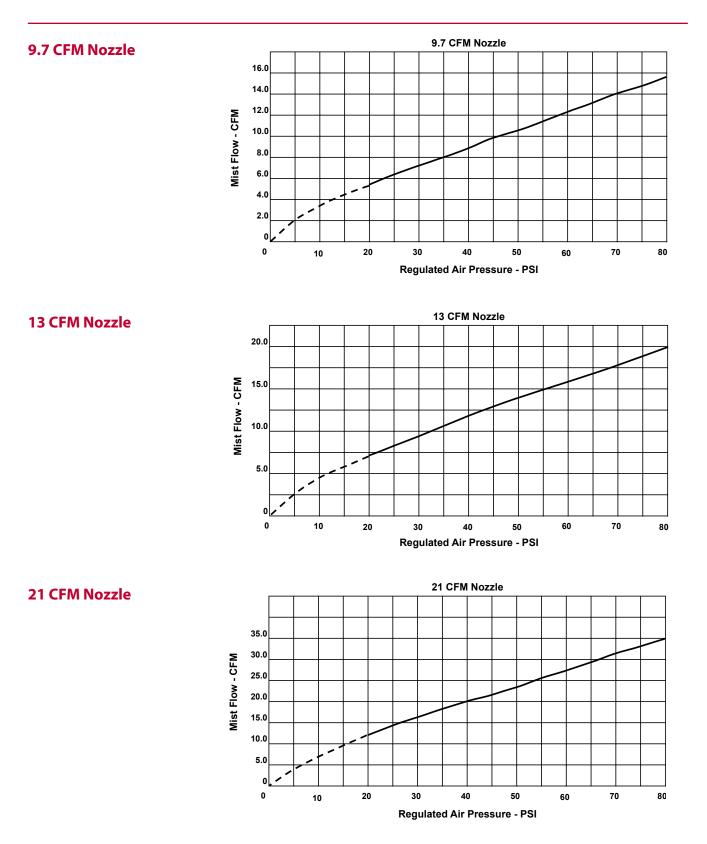


4.3 CFM Nozzle



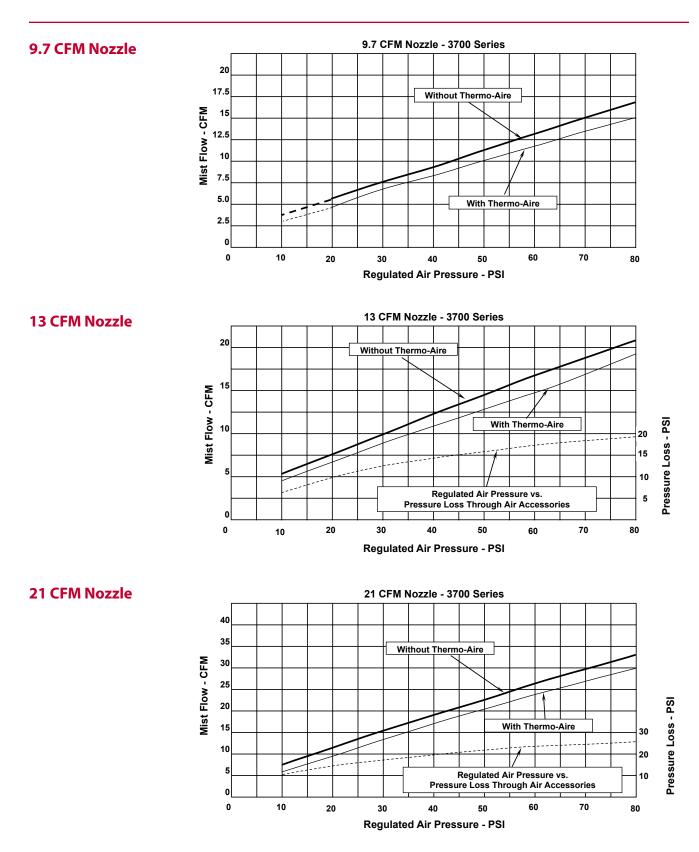
# 

#### **OIL MIST NOZZLE PERFORMANCE CURVES**



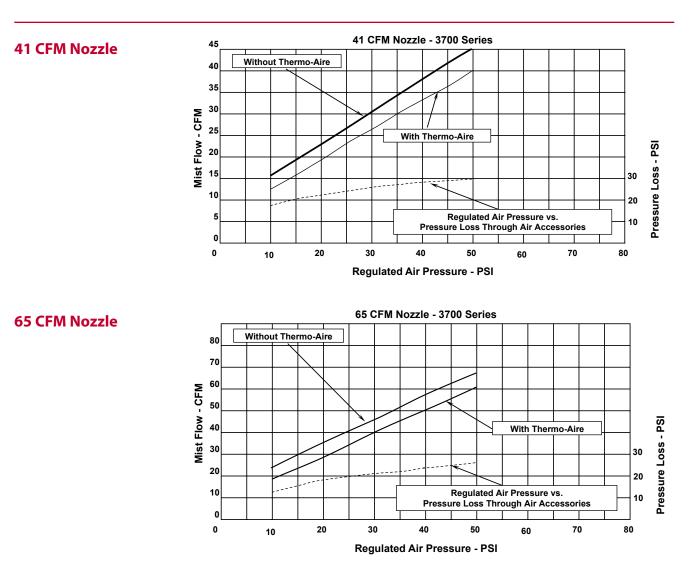


#### LARGE CAPACITY GENERATOR PERFORMANCE CURVES



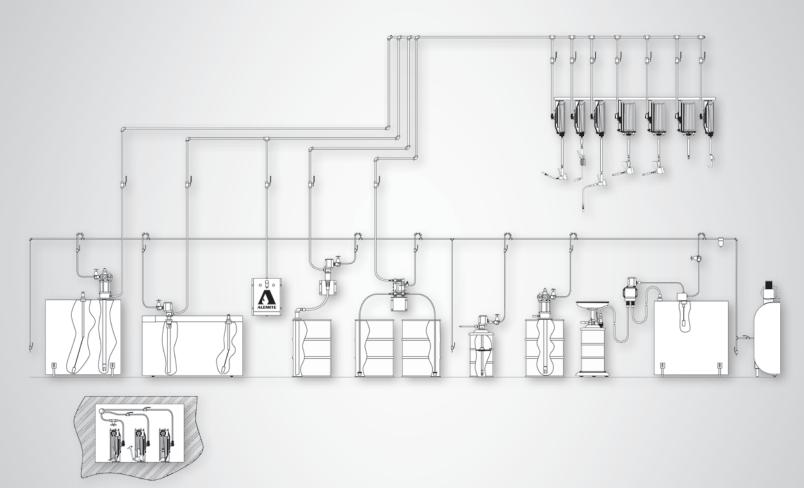


#### LARGE CAPACITY GENERATOR PERFORMANCE CURVES





### **EXAMPLE PRODUCT CONFIGURATIONS**



- Lube Truck
- Grease Pump Systems
- Oil Pump and Reel Systems

The following product configurations provide examples of easy-to-use systems constructed from a variety of highquality Alemite products. For vehicle service facilities, lube truck setup and multiple other applications, these configurations can assist in developing an efficient, workready environment.

### **EXAMPLE PRODUCT CONFIGURATIONS**



#### **LUBE TRUCK**

#### Grease

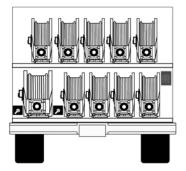
Product #	Qty.	Description	Page
8081-B	1	H.P Double Post Reel, 50 ft Hose, Hose Stop	72
6320-3	1	H.P. Control Valve	94
B321320	1	H.P. Z-Swivel	82
<b>9979-A</b> 1		50:1 RAM Pump	38
321340	1	Tie Down Kit	172

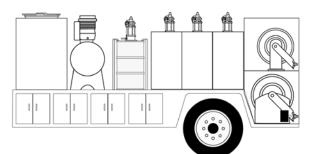
#### Oils

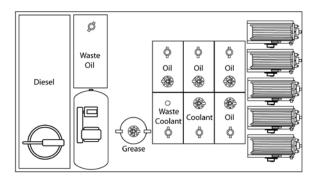
Product # Qty.		Description	Page
<b>8081-D</b> 4		M.P. Double Post Reel, 50" Hose, Hose Stop	72
3671-B	4	Meters: 2 = Motor Oil, Gear Oil, Hydraulic Oil	86
9968 4		5:1 RAM Pump: Motor Oil, Gear Oil, Hydraulic Oil	34
-	4	Suction Tube by Installer	-

#### Coolant

Product # Qty.		Description	Page
8081-D	1	M.P. Double Post Reel, 50 ft Hose, Hose Stop	72
8322 1		1/2" Diaphragm Pump	55
<b>3671-B</b> 1		Meter	86









#### **GREASE PUMP SYSTEMS WITH HEAVY-DUTY REEL**

#### Standard Duty Grease Pump with Heavy-Duty Reel – 120 lb Drum

ltem	Product #	Qty.	Description	Page
1	8550-A1	1	50:1 Pump & Cover	40
2	338802 <sup>(1)</sup>	1	Follower	60
3	317882-7	1	Hose	83
4	1001-86	1	Union	133
5	380372-B1	1	Strainer	61
6	308785	2	Shut-Off Valve	-
7	-	-	Lubricant Piping <sup>(2)</sup>	-
8	8078-B	1	50 ft Reel Assembly	68
9	6320-3	1	Control Valve	94
10	-	-	Air Piping <sup>(2)</sup>	-
11	338860	1	Filter/Regulator Pkg <sup>(3)</sup>	162
12	317803-3	1	Hose	84
13	B328030 <sup>(1)</sup>	1	Air Coupler	165
14	B328034 <sup>(1)</sup>	1	Air Adapter	165
15	51888	1	Male Adapter	132
16	SWA274	1	1/2" Ball Valve	-
17	130552	1	Male/Male Adapter	132
18	B331107	1	Swivel	82

#### RAM Grease Pump with Heavy-Duty Reel – 120 lb Drum

ltem	Product #	Qty.	Description	Page
1	9950-A1	1	50:1 Pump & Cover	38
2	338802 <sup>(1)</sup>	1	Follower	60
3	317882-7	1	Hose	83
4	1001-86	1	Union	133
5	380372-B1	1	Strainer	61
6	308785	2	Shut-Off Valve	-
7	-	-	Lubricant Piping <sup>(2)</sup>	-
8	8078-B	1	50 ft Reel Assembly	68
9	6320-3	1	Control Valve	94
10	-	-	Air Piping <sup>(2)</sup>	-
11	338860	1	Filter/Regulator Pkg <sup>(3)</sup>	162
12	317803-3	1	Hose	84
13	328030	1	Air Coupler	165
14	328034	1	Air Adapter	165
15	51888	1	Male Adapter	132
16	SWA274	1	1/2" Ball Valve	-
17	130552	1	Male/Male Adapter	132
18	B331107	1	Swivel	82

<sup>(1)</sup>Included with 8550-A1

<sup>(2)</sup>Furnished by equipment installer

<sup>(3)</sup>Use 338860 when filter/regulator is mounted to a wall.

Use 7936 when attached to pump.

<sup>(1)</sup>Included with 9950-A1

<sup>(2)</sup>Furnished by equipment installer

<sup>(3)</sup>Use 338860 when filter/regulator is mounted to a wall.

Use 7936 when attached to pump.

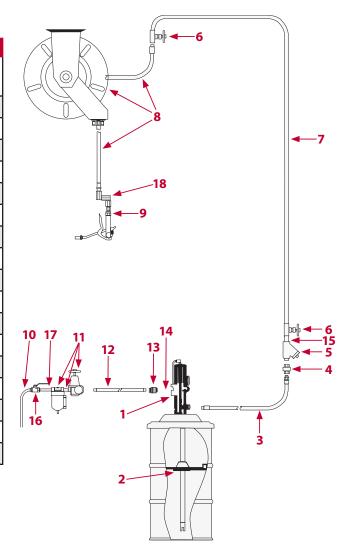
### **EXAMPLE PRODUCT CONFIGURATIONS**



#### HEAVY-DUTY GREASE PUMP WITH HEAVY-DUTY REEL

#### Heavy-Duty Grease Pump with Heavy-Duty Reel – 400 lb Drum<sup>(3)</sup>

ltem	Product #	Qty.	Description	Page
1	7785-A5	1	40:1 Pump Cover	42
	323847-4	1		59
2	338912	1	Follower	60
3	317882-7	1	Hose	83
4	1001-86	1	Union	133
5	380372-B1	1	Strainer	61
6	308785	2	Shut-Off Valve	-
7	-	-	Lubricant Piping <sup>(2)</sup>	-
8	8078-B	1	50 ft Reel Assembly	68
9	6320-3	1	Control Valve	94
10	-	-	Air Piping <sup>(2)</sup>	-
11	338862	1	Filter/Regulator Pkg	162
12	317803-3	1	Hose	84
13	328031 <sup>(1)</sup>	1	Air Coupler	165
14	328037 <sup>(1)</sup>	1	Air Adapter	165
15	51888	1	Male Adapter	132
16	SWA274	1	1/2" Ball Valve	-
17	130552	1	Male/Male Adapter	132
18	B331107	1	Swivel	82



<sup>(1)</sup>Included with 7785-A5

<sup>(2)</sup>Furnished by equipment installer

<sup>(3)</sup>Available as a package (387771), including all Items except 7 & 10.



#### MEDIUM-PRESSURE OIL PUMP AND REEL SYSTEMS

#### RAM Oil Pump with Heavy-Duty Reel -

with Heavy-Duty Reel – 16 Gallon Drum

ltem	Product #	Qty.	Description	Page
1	9960-A	1	5:1 Pump	34
2	317813-5F	1	Hose	83
3	380372-A1	1	Strainer	61
4	SWA274	3	1/2" Ball Valve	-
5	-	-	Lubricant Piping <sup>(2)</sup>	-
6	8078-D	1	50 ft Reel Assembly	68
7	3685-F	1	Oil Meter	89
8	-	-	Air Piping <sup>(2)</sup>	-
9	338860	1	Filter/Regulator Pkg <sup>(3)</sup>	162
10	317803-3	1	Hose	84
11	328030 <sup>(1)</sup>	1	Air Coupler	165
12	328034 <sup>(1)</sup>	1	Air Adapter	165
13	51888	1	Male Adapter	132
14	1000-88	1	Adapter	132
15	130552	1	Male/Male Adapter	132

#### RAM Oil Pump with Heavy-Duty Reel – 55 Gallon Drum

ltem	Product #	Qty.	Description	Page
1	9969-B	1	5:1 Pump	34
2	317813-5F	1	Hose	83
3	380372-A1	1	Strainer	61
4	SWA274	3	1/2" Ball Valve	-
5	-	-	Lubricant Piping <sup>(2)</sup>	-
6	8078-D	1	50 ft Reel Assembly	68
7	3685-F	1	Oil Meter	89
8	-	-	Air Piping <sup>(2)</sup>	-
9	338860	1	Filter/Regulator Pkg <sup>(3)</sup>	162
10	317803-3	1	Hose	84
11	328030 <sup>(1)</sup>	1	Air Coupler	165
12	328034 <sup>(1)</sup>	1	Air Adapter	165
13	51888	1	Male Adapter	132
14	1000-88	1	Adapter	132
15	130552	1	Male/Male Adapter	132

<sup>(1)</sup>Not supplied with Alemite pump

<sup>(2)</sup>Furnished by equipment installer

 $^{\scriptscriptstyle (3)}$  Use 338860 when filter/regulator is mounted to a wall.

Use 7936 when attached to pump.

<sup>(1)</sup>Not supplied with Alemite pump

<sup>(2)</sup>Furnished by equipment installer

 $^{\scriptscriptstyle (3)}$  Use 338860 when filter/regulator is mounted to a wall.

Use 7936 when attached to pump.

### **EXAMPLE PRODUCT CONFIGURATIONS**



#### **MEDIUM-PRESSURE OIL PUMP AND REEL SYSTEMS**

#### RAM Oil Pump Package – 200-Gallon Tank

ltem	Product #	Qty.	Description	Page
1	9968	1	5:1 Pump	34
2	8078-D	1	50 ft Reel Assembly	68
3	3670	1	Oil Meter, Rigid Extension	86
4	7936	1	Filter/Regulator	163

May be ordered as product #343076, including the above 4 items.

#### RAM Oil Pump Packaged Unit (343076)

INCLUDES:

- (1) 5:1 Pump (9968)
- (1) 50 ft Reel Assembly (8078-D)
- (1) Oil Meter, Rigid Extension (3670)
- (1) Filter/Regulator (7936)



#### RAM Oil Pump Package – 200-Gallon Tank

Item	Product #	Qty.	Description	Page
1	9968	1	5:1 Pump	34
2	8078-D	1	50 ft Reel Assembly	68
3	3671	1	Oil Meter, Flexible Extension	86
4	7936	1	Filter/Regulator	163

May be ordered as product #343077, including the above 4 items.

#### RAM Oil Pump Packaged Unit (343077)

**INCLUDES:** 

- (1) 5:1 Pump (9968)
- (1) 50 ft Reel Assembly (8078-D)
- (1) Oil Meter, Flexible Extension (3671)
- (1) Filter/Regulator (7936)



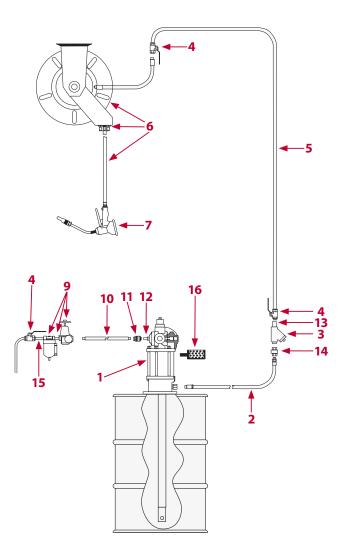


### **EXAMPLE PRODUCT CONFIGURATIONS**

#### **OIL PUMP SYSTEMS WITH HEAVY-DUTY REEL**

#### Heavy-Duty Oil Pump with Heavy-Duty Reel – 55 Gallon Drum

Item	Product #	Qty.	Description	Page
1	7783-A4 <sup>(3)</sup>	1	6:1 Pump	37
2	317813-5F	1	Hose	83
3	380372-A1	1	Strainer	61
4	SWA274	3	1/2" Ball Valve	-
5	-	-	Air Piping <sup>(2)</sup>	-
6	8078-D	1	50 ft Reel Assembly	68
7	3685-F	1	Oil Meter	89
8	-	-	Air Piping <sup>(2)</sup>	-
9	338862	1	Filter/Regulator Pkg	162
10	317811-5	1	Hose	84
11	328031 <sup>(1)</sup>	1	Air Coupler	165
12	328037 <sup>(1)</sup>	1	Air Adapter	165
13	51888	1	Male Adapter	132
14	1000-88	1	Adapter	132
15	130552	1	Male/Male Adapter	132
16	324170	1	Muffler	_



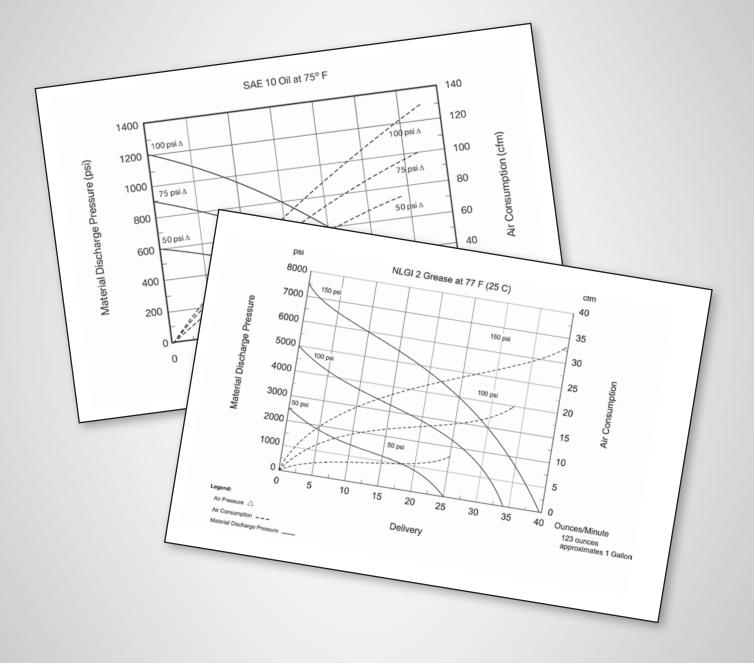
<sup>(1)</sup>Supplied with Alemite pump

<sup>(2)</sup>Furnished by equipment installer

<sup>(3)</sup>Bung mount, order 326750-B1







Pump Performance Curves

Alemite performance charts are offered to aid in the selection of appropriate products for your applications. These charts depict expected product performance under real world flow rate and pressure conditions.



#### PUMP PERFORMANCE CURVES

Alemite has a pump to meet virtually every industry application. To find the right pumps for your operation, check the performance capabilities using the performance curves within this section.



#### Material Discharge Pressure:

To find material discharge pressure (psi) at a specific delivery (GPM) and air pressure (psi):

- 1. Locate required delivery along bottom of scale.
- 2. Follow vertical line up to where it intersects with air pressure curve (solid line).
- 3. Follow line horizontally to the left column of chart to determine discharge pressure.

#### **Air Consumption:**

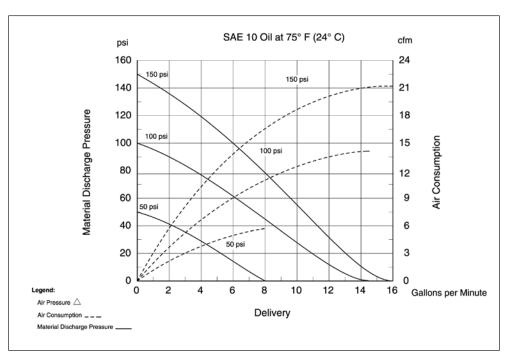
To find air consumption (CFM) at a specific delivery (GPM) and air pressure (psi):

- 1. Locate required delivery along bottom of scale.
- 2. Follow vertical line up to where it intersects with air pressure curve (dashed line).
- 3. Follow line horizontally to the right column of chart to determine air consumption.

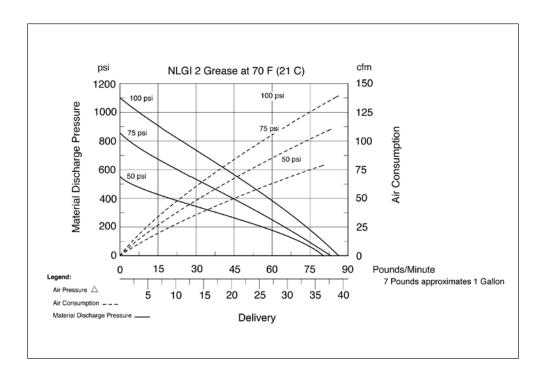


#### **PUMP PERFORMANCE CURVES**

#### 7216 Series



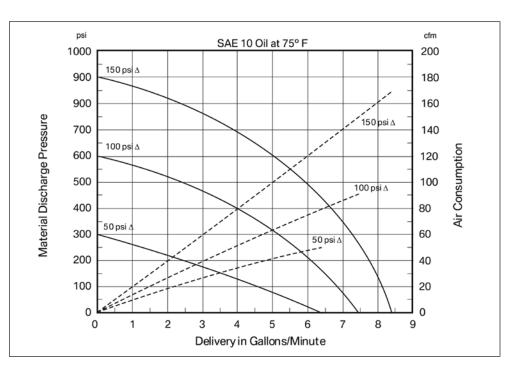
#### 7736 Series



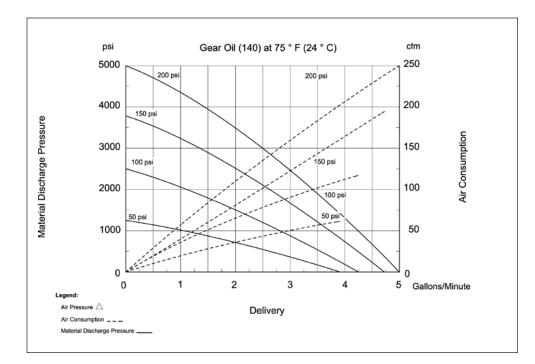


#### **PUMP PERFORMANCE CURVES**

#### 7783 Series



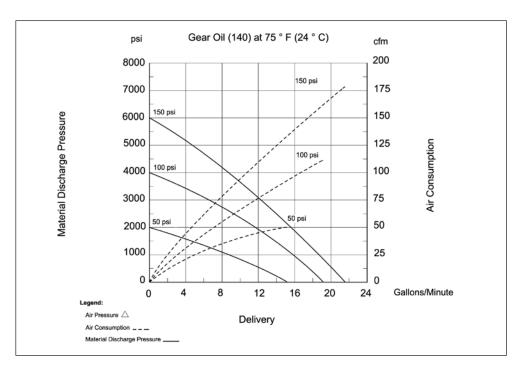
#### 7784 Series



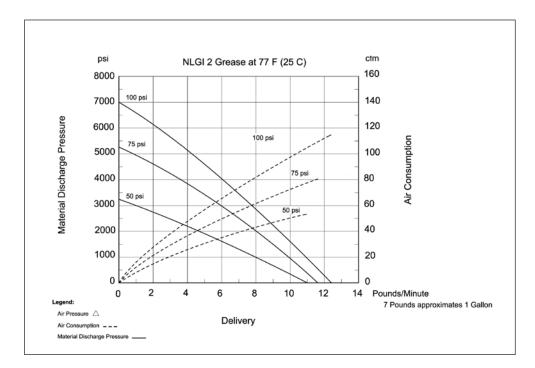


#### **PUMP PERFORMANCE CURVES**

#### 7785 Series



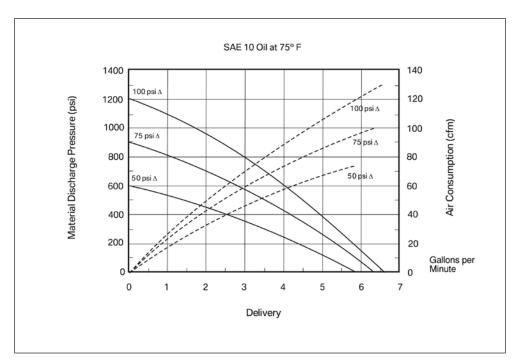
#### 7730, 7786 Series



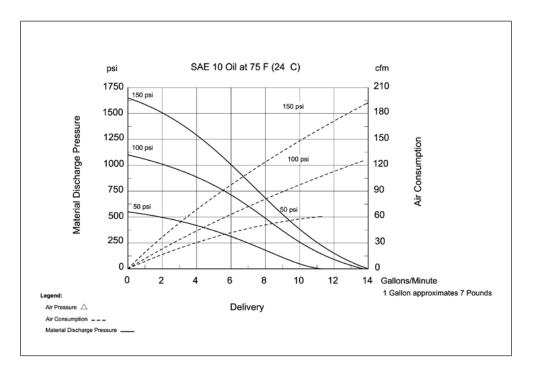


#### **PUMP PERFORMANCE CURVES**

#### 7793



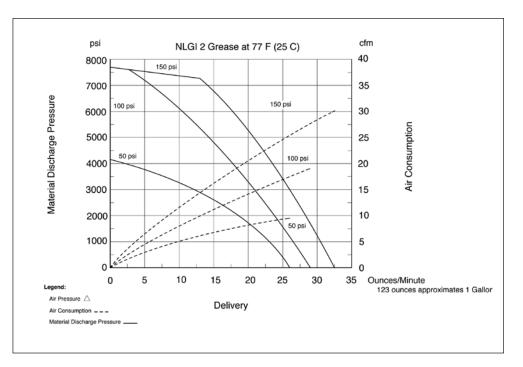
#### 7886 Series



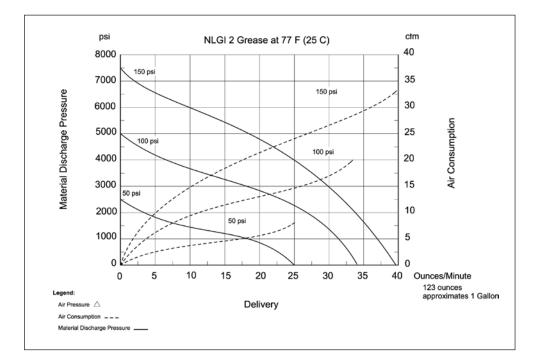


#### **PUMP PERFORMANCE CURVES**

#### 8540, 8541, 8549 Series



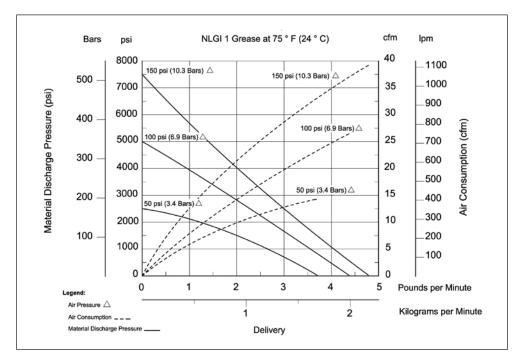
#### 8550, 8559 Series



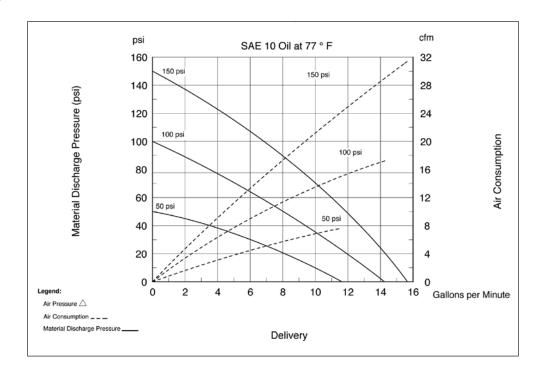


#### **PUMP PERFORMANCE CURVES**

#### 9911-1, 9930, 9951-1, 9979



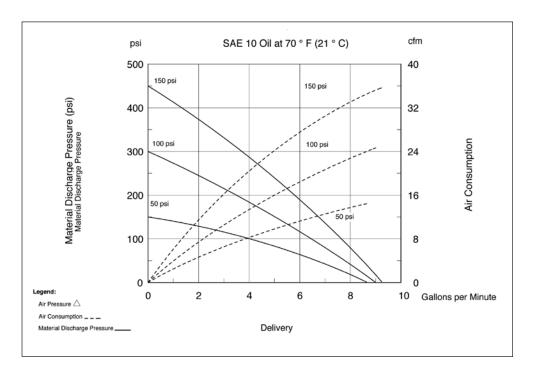
#### 9916-A1



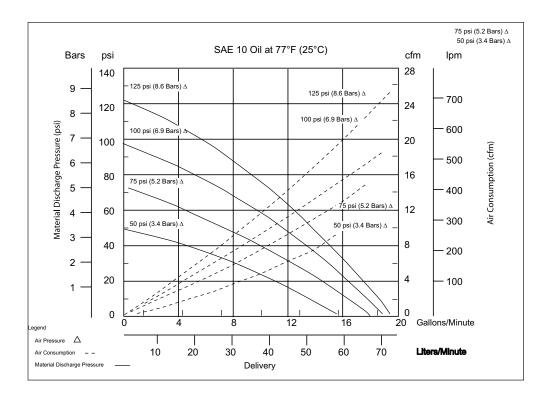


#### **PUMP PERFORMANCE CURVES**

#### 9918-A



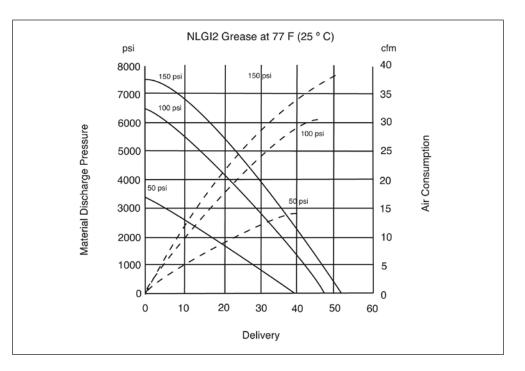
**9920** 



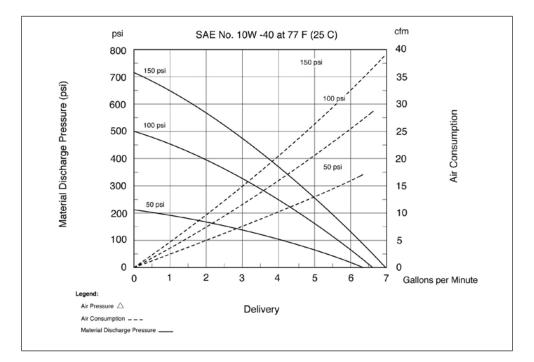


#### **PUMP PERFORMANCE CURVES**

#### 9940, 9941, 9949



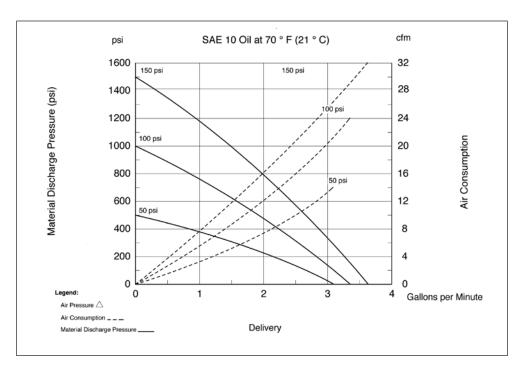
#### 9960, 9968, 9969 Series



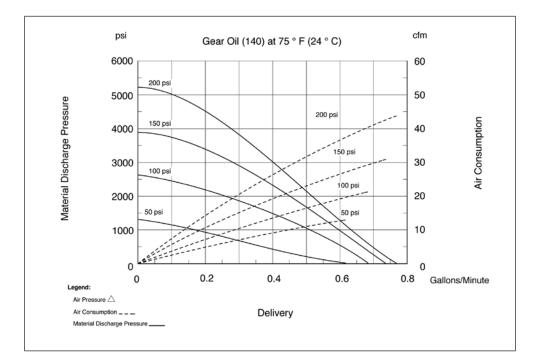


#### **PUMP PERFORMANCE CURVES**

#### 9970 Series




#### 331571 Series











# **INDEX**



500
500-E 19
500-L 19
555 20
555-E 20
575-A1 17
575-B1 17
575-C1 17
575-D1 17
585-A1 16
585-B1 16
585-C1
585-D1 16
585-E1
585-F1
586-A 15, 4
586-B 15, 4
586-C 15, 4
586-D 15, 4
596-A 14
596-B 14
596-C 14
596-D 14
1000-44 132
1000-88 <b>132</b> , 199, 201
1001-44 133
1001-66 133
1001-86 <b>133</b> , 197, 198
1001-86 <b>133</b> , 197, 198 1001-88133
1001-86 <b>133</b> , 197, 198 1001-88133 1010-E100
1001-86 <b>133</b> , 197, 198 1001-88133
1001-86
1001-86
1001-86
1001-86
1001-86
1001-86
1001-86
1001-86
1001-86
1001-86
1001-86
1001-86
1001-86
1001-86
1001-86
1001-86
1001-86
1001-86
1001-86
1001-86
1001-86
1001-86
1001-86
1001-86
1001-86
1001-86

)	1450-IBC 103
)	1452 121
)	1460-IBC 103
)	1480 <b>133</b> , 186
)	1606-B
,	1607-AS 138
,	1607-В 108
,	1608-B
,	1610-AS 138
	1610-BL*
)	1611-AS
)	1611-B*108
)	1612-AS 138
)	1612-В 108
,	1613-AS 138
ŀ	1613-B* 108
ŀ	1618-B 108
ł	1620-В 108
ŀ	1623-В 108
ŀ	1627-В* 110
ŀ	1629-В* 110
Ļ	1630-B1 115
Ĺ	1631-В 126
,	1633
•	1634
	1634-B
	200
	1637-AS
5	1637-AS1 139
	1637-B1* 106
)	1638-В 108
)	1641-AS 138
)	1641-AS1 139
)	1641-B* 106
)	1644-B 108
)	1646-B1 115
)	1648-B1 126
)	1649-В 108
2	1650
	1650-AS 138
	1652-В 106
	1666
	1669-В 108
	1675-B127
	1680-AS 138
	1680-AS1 139
	1680-B 106
	1684-B
	1688-AS
	1688-B*
	1692 123
	1692-AS 138
	1693123
	1693-AS 138
	1698-В 106
	1711-В 126
	1720-В 111
	1723-В 111
	data

1724-B 111	1969-В 112
1728-B 114	1969-S 113
1728-S 113	1984-AS1 139
1736-A 114	1992-B1 115
1743-В 114	2103* 116
1744-B1 115	2105* 116
1746-151 169	2106*
1746-151X169	2107
1751-CF, 7	2108*
1751-FG, 7	2109*116
1751-MT, 7	2364-1 130
1751-WA,7	2365-1 130
1770-AS	2371
1770-B1 107	2398-1
1792-AS 138	2741-4
1792-ASI	2742-4
1792-B	3005
1795-B 128 1814 122	3006
1814122	3009114 3010-B1
1815	3014-B
1820-1	3016
1823-1	3018126
1851	3019114
1885	3036
1911-AS 138	3038-B 111
1911-AS1 139	3053-B 111
1911-B1* 106	3054-B 111
1921-AS2 141	3400 160
1921-AS3 140	353018, <b>88</b>
1921-B 112	3530-A 88
1921-S 113	3530-В 88
1922-AS2 141	3530-C 88
1922-AS3 140	3572-A 92
1922-B 112	3572-B
1922-S 113	3573-A 93
1923-AS2 141	3573-B
1923-AS3 140	3575-A 6, 91
1923-B	3575-B 6, 91 3575-C 6, 91
1923-S 113 1940-В 128	3575-D 6. 91
1940-в 128 1952-А 114	3579 93
1952-A	3579
1958	3580-A
1961-AS3 140	3640-3
1961-B 112	3641-3
1961-S 113	3643-3
1962-B 112	3644-C3 87
1966-AS2 141	3645-C3 87
1966-AS3 140	3670 57, <b>86</b> , 103, 200
1966-В 112	3670-В 86
1966-S 113	3671 57, <b>86</b> , 103, 200
1968-AS2 141	3671-B86, 196
1968-AS3 140	3673 86
1968-S 113	3674-C 86
1969-AS2 141	3679 <b>86</b> , 97
1969-AS3 140	3685-A 89

BOLD page numbers reference product specific data.



_	 	
		EX

2405 D	5006.0	71.40.4.4	7600.4
3685-B	5906-3	7149-A4 46	7608-1
3685-F <b>89</b> , 199, 201	5908-3164	7149-Е4 46	7608-B 162
3685-G 89	5912-2	7149-T45, <b>46</b>	7612-B 162
3685-M	5916-2164	7175-R4 43	7616-B 162
3686-B 89	6067-198, 174	7181-445, <b>46</b>	7624-A 162
3690-C 90	6135131	7181-К 46	7730 42
3691-C 90	6136131	7216-4	7735
3692-C 90	6239*98, 174	7216-A4 51	7736
3693-C 90	6243-J323	7216-B 51	7783-A4
3696-C 90	6243-J3E 23	7216-S3 51	7783-C4 37
3720-A6	6248-1	7222-B4	7784-A4
3720-B6 180	6268-2	7260	7785-A5 <b>42</b> , 198
3721-A6 180	6278*98, 174	7261	7785-B5
3721-R6 180	6279	7261	7786-A5
		7331	
3722-A6 180	6304-B*32, 134		7786-C 42
3722-B6 180	6304-C*32, 134	7334-B 69	7793-A1 37
3725-A6 180	6320-3 <b>94</b> , 196, 197, 198	7334-C 71	7793-C 37
3726-A6 180	6320-A 94	7334-D 77	7795-A5 42
3726-В6 180	6320-В 94	7335-В 69	7795-B5 42
3730-BW6 181	6438	7335-C 71	7818-F5 62
3730-RW6 181	6509-D*32, 134	7335-D 77	7835-SDTR1 52
3731-BW6 181	6509-E*32, 134	7336-B 69	7836-C1 95
3731-RW6 181	6598-В 58	7336-C 71	7880-C1 51
3732-BW6 181	6615-G 63	7336-D 77	7886-A5 53
3732-RW6 181	6616-G 63	7337-C 71	7886-S5 53
3736-BW6 181	6617-К 63	7338-В 78	793657, 103, <b>163</b> , 200
3736-RW6 181	6638-B 28	7338-C 78	8051-1
3922-A 176	6647*	7340	8071-A
3922-AC 176	6654-A	7341	8071-B
зэ22-В 176	6679-J3 23	7342	8071-D
3922-BC 176	6679-J3E	7345	8072-A
3922-BC	6703-B	7346	8072-B <b>79</b> , 158
			8072-D
3942-BC 177	6704-A 29	7350	
3942-BD 177	6704-B 29	7370	8078-B <b>68</b> , 197, 198
3942-CB 177	6709-A4 58	7371	8078-BBK
3942-CC 177	6709-B4 58	737273	8078-BBL 68
3942-DD 177	6713-445, <b>46</b>	737373	8078-BW 68
3943-B 177	6764-498, 174	7492	8078-C 68
3943-BC 177	6777-5 173	7498	8078-D57, <b>68</b> , 103,
3943-BD 177	6778 30	7498-A 95	
3943-CB 177	6783*98, 174	7498-C 95	8078-DBK 68
3943-CC 177	6796 49	7504-1	8078-DBL 68
3943-DD 177	6799 50	7506-1	8078-DW 68
4015-A4 21	680030, <b>31</b>	7508163	8078-E 69
4015-B4 21	7089	7531-4	8078-F 69
4035	7117-1	7531-A4 46	8078-FBK 69
5253114	7118-1	7533-4	8078-FBL 69
5253-1	7134-A 69	7534-4	8078-FW69
5253-3	7134-B 69	7535-4	8078-G 70
5254-1	7134-C 69	7537-4	8078-H 70
5604-3164	7135-A 69	7538-4	8078-J
5606-3164	7135-В 69	7539-4	8078-K
5608-3	7135-C 69	7542	8078-M
5612-2	7136-A 69	7604-1	8078-N
5616-2	7136-A 69	7604-B 162	8078-P
5644-2	7136-C 69	7606-1	8078-R
			8078-R
5904-3164	7149-445, <b>46</b>	7606-B 162	0070-1

**BOLD** page numbers reference product specific data.

# INDEX



8079-A	76
8079-B	76
8079-C	76
8079-D	
8079-E	76
8079-F	76
8080-A	
8080-B	
8080-C	
8080-D	
8080-E	
8080-F	
8080-G	
8080-H	
8080-J	
8081-A	
8081-B <b>72</b> ,	
8081-C	
8081-D <b>72</b> ,	196
8081-E	73
8081-F	73
8081-G	73
8081-J	
8081-K	
8082-A	
8301	
8322 <b>55</b> ,	
8322-A	55
8322-B	
8322-C	55
8322-C 8322-D	55 55
8322-C 8322-D 8323	55 55 55
8322-C 8322-D	55 55 55
8322-C 8322-D 8323	55 55 55 55
8322-C	55 55 55 55 55
8322-C 8322-D 8323	55 55 55 55 55 55
8322-C 8322-D 8323	55 55 55 55 55 55 55
8322-C 8322-D 8323	55 55 55 55 55 55 55 55
8322-C 8322-D 8323	55 55 55 55 55 55 55 55
8322-C 8322-D 8323	55 55 55 55 55 55 55 55 55 55
8322-C 8322-D 8323	55 55 55 55 55 55 55 55 155 156
8322-C 8322-D 8323. 8323-A 8324. 8325. 8327. 8329. 8340. 8422. 8423. 8424.	55 55 55 55 55 55 55 55 155 155 156
8322-C 8322-D 8323	55 55 55 55 55 55 55 155 156 159 155
8322-C 8322-D 8323	55 55 55 55 55 55 55 155 155 156 159 155 40
8322-C 8322-D 8323	55 55 55 55 55 55 55 55 155 156 159 155 40 40
8322-C 8322-D 8323	55 55 55 55 55 55 55 155 155 155 155 40 40 40
8322-C 8322-D 8323	55 55 55 55 55 55 55 55 155 155 155 155
8322-C 8322-D 8323	55 55 55 55 55 55 55 55 155 156 159 155 40 40 41 40 40 40
8322-C 8322-D 8323	55 55 55 55 55 55 55 55 155 156 159 155 40 40 41 40 40 40
8322-C 8322-D 8323	55 55 55 55 55 55 55 155 155 156 159 155 40 40 41 40 41 40 197
8322-C 8322-D 8323	55 55 55 55 55 55 55 155 155 155 156 159 155 40 40 41 40 40 197 , 54
8322-C 8322-D 8323	55 55 55 55 55 55 55 55 155 156 159 155 40 40 41 40 40 40 197 , 54 40
8322-C 8322-D 8323	55 55 55 55 55 55 55 55 55 155 155 155
8322-C 8322-D 8323	55 55 55 55 55 55 55 55 155 155 155 155
8322-C 8322-D 8323 8323 8323 8324 8325 8327 8329 840 8422 8423 8424 8430 8540-A1 8540-B 8541-5 8549-B1 8549-C 8550-A1 8549-C 8559-B 8568-A4 8570-5 8571-5 8571-5 8522 8522 8571-5 8522 8522 8522 8522 8522 8522 8523 8524 8525 8527	55 55 55 55 55 55 55 55 55 55 55 155 15
8322-C 8322-D 8323	55 55 55 55 55 55 55 55 55 55 55 55 55
8322-C 8322-D 8323	55 55 55 55 55 55 55 55 55 55 55 55 55
8322-C 8322-D 8323	55 55 55 55 55 55 55 55 55 55 55 55 55

8588150	31152-B
8589 150	31152-C
8589-A 150	31152-D
8592149	31152-E
595-A 151	31154-A
595-B151	31154-B
595-C 151	31154-C
97	31154-D
00-A 44	31154-Е
00-A1 44	31159-A
′00-В 44	31159-B
00-B1 44	31159-C
00-C 44	31159-D
700-C1 44	31159-E
702-A 44	32301-A
702-A1 44	32301-B
702-B 44	32301-C
702-B1 44	32301-D
702-C 44	32301-E
702-C1 44	32302-A
911-A1 39	32302-В
911-C1 39	32302-C
911-Н1 39	32302-D
911-HB1 39	32302-E
911-HC1 39	32304-A
911-J 39	32304-В
911-Z1 39	32304-C
916-A1 34	32304-D
918-A 34	32304-Е
920	32309-A
30	32309-В
940	32309-C
941	32309-D
949	32309-Е
950-1	40996
950-A1	41531
950-C1 38	41729
950-D1 38	42030
950-01	42030
951-1	42030-A
951-51 39 951-T1 39	42031-A
960	42702
960-A <b>34</b> , 199	42703
961-1 35	4276398,
968 <b>34</b> , 57, 103, 196, 200	4280298,
968-A 34	43379
969-B <b>34</b> , 199	43570-A2
970 34	43706
979 38	43716
979-A <b>38</b> , 196	43718
7831 133	43748
1151-A 179	43760
1151-B 179	43761
1151-C 179	43762
1151-D	44701
з1151-Е 179	44734
31151-E	44734
	TJ I ZV
ata	

	47100 120
	47100-E 119
	47200 120
	47200-E 119
179	47640 120
	47703 132
179	48925 186
	5049132, 134
	50500 120
	51185
179	51219 <b>82</b> , 98, 174
179	51543 82
179	51888 <b>132</b> , 197, 198, 199, 201
179	51891 133
	51942 132
	51943 <b>133</b> , 135
	52797 132
	54269 28
	54730 82 54732 82
	130552 <b>132</b> , 197, 198, 199, 201
	131000-T 124
	131586 133
	170008 133
	300805 124
	301980 <b>82</b> , 98, 174
179	304300
	304300-A32, 134
	30430132, 134
179	304810 124
179	305859 132
179	306586 <b>82</b> , 98, 174
	306722 135
	306741 31
	307111 165
98, 174 	307112 165 307115 165
	307116 165
	307925 132
	308730* <b>18</b> , 32, 134
	308730-A
	308785
	310912 131
	313650 125
	314150
	314898 60
170	316315-5 172
135	317400 120
	317400-Е 119
	317803-3 <b>84</b> , 197, 198, 199
	317803-7 84
	317803-25 84
	317803-30 84
132 135	317803-40 84 317803-50 84
	317803-50 84 317807-5F 84
	317809-5F
	04

BOLD page numbers reference product specific data.



	EX

	222440.4	220147.2	220(00 100
317811-5	323449-4 163	338147-3 65	339600 169
317811-15	323800-4	338147-4 65	339603 169
317811-50	323847-4	338147-7 65	339630-RD 131
317811-80	324170 201	338147-8 65	339630-WH 131
317811-10098, 174	324792-4 59	338147-9 65	3396836 <b>1</b> , 152
317813-198, 174	324970 124	338147-10	339684-18 83
317813-2 83	325540-1 24	338163 59	339738 131
317813-5 83	325540-2	338166 59	339760 131
317813-5F 83, 199, 201	325749 64	338246-3 65	339762-50
317813-7 83	326314 121	338246-5 65	339762-150131
317813-15 83	326370-1 185	338362-4 65	339812 18
317813-25 83	326370-2 185	338370-1 65	339813 131
317813-30 83	326370-3 185	338370-2 65	339841 135
317813-50 83	326370-4 185	338371 59	339948 163
317813-80	326370-5 185	338382 120	340004 135
317813-10098, 174	326370-6 185	338550 152	340011 56
317850-1*	326370-7 185	338552 133	340012 56
317850-1F 28	326370-8 185	338554 152	340062
317850-2 28	326370-9 185	338557 152	340067 18
317850-3 28	326370-10	338564 151	340078 152
317853-5 63	326432 61	338685 152	340084
317854-5F 63	326463-B1	338801 60	340276
317860-1	326750 61	338802	340289-1 152
317868-30	326750-B1	338803 60	340289-2 152
317869-50	326750-E1	338804 60	340289-3 152
317870-50	327033 132	338825 60	340338 18
317870-70	327240 124	338860 <b>162</b> , 197, 199	340341 173
317870-80	328030* <b>165</b> , 197, 199	338862	340349 98, 174
	328030 <sup>••</sup>		
317874-30		338911 60	340558 44
317874-50	328032 165	338912 <b>60</b> , 198	340741
317875-1F	328033 165	338923 60	340989 44
317875-7 83	328034* <b>165</b> , 197, 199	338958 173	340992 44
317875-10	328036 165	338977 59	340993 44
317875-14	328037 <b>165</b> , 198, 201	338981 59	340994 44
317875-20	328190-B4 64	338982 59	340997 44
317875-25 83	328224 133	338983 59	340998 44
317875-30 83	328303-42 131	338984 59	340999 44
317875-40 83	328435 133	338991 60	343076 57, <b>103</b> , 200
317875-50 83	330766 124	338992 60	34307757, <b>103</b> , 200
317875-70	331378-E1 40	338993 60	343084 40
317876-5 83	331378-F1 40	339084 96	343085 40
317878-10	331378-H1 40	339100 95	343090 97
317878-50 83	331380-E1 40	339368 77	343091-1 97
317882-298, 174	331380-M1 40	339371 77	343092-1 97
317882-78 <b>3</b> , 197, 198	331571-A5 54	339389 82	343093 97
317898-598, 174	331571-B5 54	339389-1 82	343096 94
318040-4 59	331571-C5 54	339389-2 82	343098 97
319702 32, 134	332912 82	339538 82	343101 156
320354 133	334850 172	339539-50 84	343103 156
321206	336551 132	339570 28	343108 155
321340	336575-B1172	339588 169	343109 155
321620 125	336899 172	339589 169	343110 155
321839 120	337437 82	339590 169	343111 155
322120	337665 60	339592 169	343113 157
322434 63	338145 59	339594 169	343115 157
322610*	338147-1 65	339596 169	343117 157
323060 120	338147-2 65	339598 169	343119 157
525000 120	550177 2 05		5-51 5 157

**BOLD** page numbers reference product specific data.

# **INDEX**



343121159343122159343123-1159343123-2159343123-3159343123-415934312415934312515934313815534313915634314015934314215934314215934314215934317018343172643431851543432599734326115134326215134327415134328364343131423431414434303165343141443430316534314144343031653431414434303165343141443430316534314144343031653431414434303165343141443430316534314144343031653431414434303165343141443430316534314144343031653431414434303165343141443430316534314144343031653431414434304125369581253695812536958 <th>343120 159</th>	343120 159
343123-1    159      343123-2    159      343123-3    159      343123-4    159      343125    159      343125    159      343124    159      343125    159      343124    159      343138    155      343139    156      343140    159      343142    159      343142    159      343142    159      343170    18      343172    64      343185    154      343262    151      343262    151      343262    151      343263    64, 151      343264    151      343265    165      34312    144      34303    165      34314    144      34350    162      34314    144      34350    102      369518    125      369528    125      369574    108      369577    114	343121 159
343123-1    159      343123-2    159      343123-3    159      343123-4    159      343125    159      343125    159      343124    159      343125    159      343124    159      343138    155      343139    156      343140    159      343142    159      343142    159      343142    159      343170    18      343172    64      343185    154      343262    151      343262    151      343262    151      343263    64, 151      343264    151      343265    165      34312    144      34303    165      34314    144      34350    162      34314    144      34350    102      369518    125      369528    125      369574    108      369577    114	343122 159
343123-2    159      343123-3    159      343123-4    159      343124    159      343125    159      343138    155      343139    156      343140    159      343141    159      343142    159      343142    159      343143-2    159      343170    18      343172    64      343183    154      343185    154      343262    151      343262    151      343262    151      343263    64, 151      343264    151      343265    165      34312    144      34303    165      34314    144      34350    18      34350    102      343510    102      369568    125      369574    108      369577    114      369583    125      369584    135      369599    108	
343123-3    159      343123-4    159      343124    159      343125    159      343138    155      343139    156      343140    159      343141    159      343142    159      343142    159      343142    159      343142    159      343170    18      343172    64      343185    154      343259    97      343261    151      343262    151      343262    151      343263    64, 151      343264    151      343265    144      34303    165      34314    144      34303    165      34314    144      343501    18      343503    102      343501    102      369518    125      369528    125      369528    125      369577    114      369583    125	
343123-4    159      343124    159      343125    159      343138    155      343139    156      343140    159      343141    159      343142    159      343142    159      343142    159      343142    159      343142    159      343170    18      343172    64      343185    154      343259    97      343261    151      343262    151      343262    151      343283    .64      34312    144      34303    165      34314    144      34303    165      34314    144      343500    18      343501    18      343503    102      343510    102      369518    125      369528    125      369528    125      369528    125      36954    135	
343124    159      343125    159      343138    155      343139    156      343140    159      343141    159      343142    159      343142    159      343142    159      343142    159      343142    159      343170    18      343172    64      343185    154      343259    97      343261    151      343262    151      343262    151      343263    64      34312    144      343303    165      34314    144      343303    165      34314    144      343501    18      343503    102      343501    102      369518    125      369528    125      369568    125      369577    114      369583    125      369584    135      369591    144	
343125    159      343138    155      343139    156      343140    159      343141    159      343142    159      343142    159      343142    159      343142    159      343170    18      343172    64      343185    154      343259    97      343261    151      343262    151      343262    151      343283    .64      34312    144      34333    165      34314    144      34303    165      34314    144      34350    18      34350    102      34350    102      34350    102      34350    102      34350    125      36958    125      36958    125      36958    125      36958    125      36958    125      369591    114	
343138    155      343139    156      343140    159      343141    159      343142    159      343142    159      343142    159      343142    159      343142    159      343170    18      343172    64      343185    154      343259    97      343261    151      343262    151      343262    151      343283    .64      34312    144      343303    165      343314    144      343500    18      343501    18      343501    102      369518    125      369528    125      369528    125      369568    125      369577    114      369583    125      369584    135      369591    114      369593    120      369594    135      369599    108	
343139    156      343140    159      343141    159      343142    159      343142    159      343142    159      343142    159      343170    18      343172    64      343173    64      343183    154      343259    97      343261    151      343262    151      343283    64      34313    145      343283    64      34313    145      34314    144      34303    165      34314    144      343500    18      343501    18      343501    102      369518    125      369528    125      369528    125      369568    125      369577    114      369583    125      369584    135      369591    114      369593    120      369594    135 <tr< td=""><td></td></tr<>	
343140    159      343141    159      343142    159      343143-2    159      343170    18      343172    64      343173    64      343183    154      343185    154      343259    97      343261    151      343262    151      343274    151      343283    64      34312    144      343303    165      34314    144      34303    165      34314    144      34303    165      34314    144      34350    18      34350    102      369518    125      369528    125      369568    125      369577    114      369582    111      369583    125      369591    114      369592    108      369593    120      369594    135      369599    108 <t< td=""><td></td></t<>	
343141    159      343142    159      343143-2    159      343170    18      343172    64      343173    64      343183    154      343185    154      343259    97      343261    151      343283    64, 151      343283    64, 151      34303    165      34312    144      343313    145      34314    144      34303    165      34312    144      34313    145      34314    144      34350    18      34350    102      34351    102      369518    125      369528    125      369528    125      369568    125      369577    114      369583    125      369584    125      369591    114      369593    120      369594    135      369599    108	
343142    159      343143-2    159      343170    18      343172    64      343173    64      343183    154      343185    154      343259    97      343261    151      343283    64, 151      343283    64, 151      343283    64, 151      343283    64, 151      343283    64, 151      343283    64, 151      343283    64      34312    144      343303    165      34314    144      343501    18      343501    18      343501    18      343501    102      369518    125      369528    125      369528    125      36954    135      369577    114      369583    125      369584    125      369591    114      369593    120      369594    135      369599 <t< td=""><td></td></t<>	
343143-2    159      343170    18      343172    64      343173    64      343183    154      343185    154      343259    97      343261    151      343262    151      343283    64      34318    64      343261    151      343262    151      343283    64      34312    144      343303    165      34314    144      343500    18      343501    18      343501    18      343501    102      343510    102      369518    125      369528    125      369568    125      369577    114      369582    111      369583    125      369591    114      369593    120      369594    135      369599    108      369599    108      369599    108   <	343141 159
343170    18      343172    64      343173    64      343183    154      343185    154      343259    97      343261    151      343262    151      343274    151      343283    64, 151      343283    64, 151      343283    64, 151      343284    144      343303    165      34312    144      343313    145      34314    144      343501    18      343501    18      343503    102      343510    102      369518    125      369528    125      369568    125      369577    114      369582    111      369583    125      369584    135      369591    114      369593    120      369594    135      369599    108      369504    124      369602    124	343142 159
343172    64      343173    64      343183    154      343185    154      343259    97      343261    151      343262    151      343283    64, 151      343283    64, 151      343289    18      34303    165      34312    144      343303    165      34314    144      343509    102      343501    18      343503    125      369528    125      369528    125      369528    125      369577    114      369583    125      369584    125      369575    111      369583    125      369591    114      369593    120      369594    135      369599    108      369599    108      369602    124      369604    114      369609    107      369616    126	343143-2 159
343173    64      343183    154      343185    154      343259    97      343261    151      343262    151      343274    151      343283    64, 151      343283    64, 151      343283    64, 151      343289    18      343303    165      34312    144      343313    145      343314    144      343500    18      343501    18      343503    102      369518    125      369528    125      369528    125      369568    125      369577    114      369583    125      369584    135      369591    114      369593    120      369594    135      369599    108      369599    108      369599    108      369602    124      369604    114      369609    107 <td>343170 18</td>	343170 18
343173    64      343183    154      343185    154      343259    97      343261    151      343262    151      343274    151      343283    64, 151      343283    64, 151      343283    64, 151      343289    18      343303    165      34312    144      343313    145      343314    144      343500    18      343501    18      343503    102      369518    125      369528    125      369528    125      369568    125      369577    114      369583    125      369584    135      369591    114      369593    120      369594    135      369599    108      369599    108      369599    108      369602    124      369604    114      369609    107 <td>343172 64</td>	343172 64
343183    154      343185    154      343259    97      343261    151      343262    151      343263    .64, 151      343283    .64, 151      343283    .64, 151      343289    18      343303    165      34312    144      343313    145      343314    144      343500    18      343501    18      343503    102      369518    125      369528    125      369568    125      369577    114      369582    111      369583    125      369584    125      369575    114      369583    125      369584    135      369591    114      369593    120      369594    135      369599    108      369602    124      369604    114      369609    107      369616    126	
343185    154      343259    97      343261    151      343262    151      343274    151      343283    .64, 151      343289    18      343303    165      34312    144      343313    145      343314    144      343500    18      343501    18      343501    125      369518    125      369528    125      369568    125      369574    108      369577    114      369583    125      369584    125      369585    125      369584    125      369591    114      369592    108      369593    120      369594    135      369599    108      369602    124      369604    114      369609    107      369616    126      369616    126      369616    126	
343259    .97      343261    .151      343262    .151      343274    .151      343283    .64, 151      343289    .18      343303    .165      34312    .144      343313    .145      343314    .144      343500    .18      343501    .18      343503    .102      369518    .125      369528    .125      369528    .125      369568    .125      369577    .114      369583    .125      369584    .125      369575    .114      369583    .125      369584    .135      369591    .114      369593    .120      369594    .135      369599    .008      369602    .124      369604    .114      369609    .007      369616    .126      369616    .126      369616    .126      369	
343261    151      343262    151      343274    151      343283    .64, 151      343289    18      343303    165      34312    144      343313    145      343314    144      343500    18      343501    18      343502    102      343510    102      369518    125      369528    125      369568    125      369568    125      369577    114      369583    125      369584    125      369585    125      369586    135      369577    114      369583    125      369584    135      369591    114      369593    120      369594    135      369599    108      369602    124      369604    114      369608    108      369609    107      369616    126	
343262    151      343274    151      343283    .64, 151      343289    18      343303    165      34312    144      343313    145      34314    144      343500    18      343501    18      343501    102      343510    102      369518    125      369528    125      369568    125      369568    125      369574    108      369577    114      369583    125      369584    135      369593    120      369594    135      369599    108      369604    114      369603    120      369604    114      369603    128      369604    128      369616    126      369616    126      369616    126      369616    126      369616    126      369616    126	
343274    151      343283	
343283	
343289    18      343303    165      343312    144      343313    145      343314    144      343500    18      343501    18      343501    18      343501    102      343510    102      343510    102      369518    125      369528    125      369568    125      369568    125      369574    108      369577    114      369583    125      369584    135      369591    114      369593    120      369594    135      369599    108      369602    124      369604    114      369609    107      369616    128      369616    126      369616    126      369616    124      380372-A1    61, 199, 201	
343303    165      343312    144      343313    145      343314    144      343500    18      343501    18      343501    102      343510    102      343510    102      369518    125      369528    125      369568    125      369574    108      369577    114      369582    111      369583    125      369584    125      369583    125      369584    135      369591    114      369593    120      369594    135      369599    108      369599    108      369602    124      369603    128      369616    126      369616    126      369616    126      369616    124      380372-A1    61, 199, 201      380372-B1    61, 197, 198	
343312    144      343313    145      343314    144      343500    18      343501    18      343509    102      343510    102      343510    102      369518    125      369528    125      369568    125      369568    125      369574    108      369577    114      369583    125      369584    135      369593    120      369594    135      369599    108      369599    108      369602    124      369604    114      369609    107      369616    126      369616    126      369616    124      369616    124      360372-A1    61, 199, 201      380372-B1    61, 197, 198	
343313    145      343314    144      343500    18      343501    18      343509    102      343510    102      343510    102      369518    125      369528    125      369533    123      369568    125      369574    108      369577    114      369583    125      369584    135      369593    120      369594    135      369593    120      369594    135      369599    108      369599    108      369602    124      369604    114      369609    107      369613    128      369616    126      369616    126      369622    124      380372-A1    61, 199, 201      380372-B1    61, 197, 198	343303 165
343314    144      343500    18      343501    18      343509    102      343510    102      343510    102      369518    125      369528    123      369533    123      369568    125      369574    108      369577    114      369583    125      369584    135      369591    114      369593    120      369594    135      369599    108      369599    108      369602    124      369604    114      369609    107      369616    126      369616    126      369616    126      369616    124      360372-A1    61, 199, 201      380372-B1    61, 197, 198	343312 144
343500    18      343501    18      343509    102      343510    102      369518    125      369528    125      369533    123      369568    125      369574    108      369575    114      369583    125      369584    135      369575    114      369583    125      369584    135      369593    120      369594    135      369599    108      369594    135      369599    108      369602    124      369604    114      369609    107      369616    126      369616    126      369616    124      380372-A1    61, 199, 201      380372-B1    61, 197, 198	343313 145
343501    18      343509    102      343510    102      369518    125      369528    125      369533    123      369568    125      369574    108      369575    114      369582    111      369583    125      369574    108      369573    120      369584    135      369591    114      369593    120      369594    135      369599    108      369602    124      369604    114      369609    107      369613    128      369616    126      369616    124      380372-A1    61, 199, 201      380372-B1    61, 197, 198	343314 144
343509    102      343510    102      369518    125      369528    125      369533    123      369568    125      369574    108      369575    114      369582    111      369583    125      369584    135      369593    120      369594    135      369591    114      369593    120      369594    135      369599    108      369602    124      369604    114      369609    107      369613    128      369616    126      369622    124      369616    126      36927-A1    61, 199, 201      380372-A1    61, 197, 198	343500 18
343510    102      369518    125      369528    125      369533    123      369568    125      369574    108      369577    114      369582    111      369583    125      369584    135      369593    120      369594    135      369593    120      369594    135      369599    108      369602    124      369604    114      369609    107      369616    126      369616    126      369622    124      369513    128      369616    126      36927    124      36921    124      36922    124      380372-A1    61, 199, 201      380372-B1    61, 197, 198	343501 18
369518    125      369528    123      369533    123      369568    125      369574    108      369577    114      369582    111      369583    125      369584    135      369593    120      369594    135      369593    120      369594    135      369599    108      369602    124      369604    114      369608    108      369613    128      369616    126      369622    124      369616    126      36927    124      36921    124      36922    124      36923    126      36924    127      380372-A1    61, 199, 201      380372-B1    61, 197, 198	343509 102
369518    125      369528    123      369533    123      369568    125      369574    108      369577    114      369582    111      369583    125      369584    135      369593    120      369594    135      369593    120      369594    135      369599    108      369602    124      369604    114      369608    108      369613    128      369616    126      369622    124      369616    126      36927    124      36921    124      36922    124      36923    126      36924    127      380372-A1    61, 199, 201      380372-B1    61, 197, 198	343510 102
369528    125      369533    123      369568    125      369574    108      369577    114      369582    111      369583    125      369584    135      369593    120      369594    135      369593    120      369594    135      369599    108      369602    124      369604    114      369608    108      369613    128      369616    126      369622    124      369613    128      369614    124      369622    124      369613    128      369614    124      380372-A1    61, 199, 201      380372-B1    61, 197, 198	
369533    123      369568    125      369574    108      369577    114      369582    111      369583    125      369586    135      369593    120      369594    135      369594    135      369594    135      369602    124      369604    114      369608    108      369609    107      369616    126      369616    126      369622    124      369616    126      36921    107      36922    124      380372-A1    61, 199, 201      380372-B1    61, 197, 198	
369568    125      369574    108      369577    114      369582    111      369583    125      369586    135      369591    114      369593    120      369594    135      369599    108      369602    124      369604    114      369608    108      369609    107      369613    128      369616    126      369622    124      380372-A1 <b>61</b> , 199, 201      380372-B1 <b>61</b> , 197, 198	
369574    108      369577    114      369582    111      369583    125      369586    135      369591    114      369593    120      369594    135      369599    108      369602    124      369608    108      369609    107      369613    126      369616    126      369622    124      380372-A1 <b>61</b> , 199, 201      380372-B1 <b>61</b> , 197, 198	
369577    114      369582    111      369583    125      369586    135      369591    114      369593    120      369594    135      369599    108      369602    124      369604    114      369608    108      369613    128      369616    126      369622    124      380372-A1 <b>61</b> , 199, 201      380372-B1 <b>61</b> , 197, 198	
369582    111      369583    125      369586    135      369591    114      369593    120      369594    135      369599    108      369602    124      369604    114      369608    108      369613    128      369616    126      369622    124      380372-A1 <b>61</b> , 199, 201      380372-B1 <b>61</b> , 197, 198	
369583    125      369586    135      369591    114      369593    120      369594    135      369599    108      369602    124      369604    114      369609    107      369613    128      369616    126      369622    124      380372-A1 <b>61</b> , 199, 201      380372-B1 <b>61</b> , 197, 198	
369586    135      369591    114      369593    120      369594    135      369599    108      369602    124      369604    114      369608    108      369609    107      369613    128      369616    126      369622    124      380372-A1 <b>61</b> , 199, 201      380372-B1 <b>61</b> , 197, 198	
369591    114      369593    120      369594    135      369599    108      369602    124      369604    114      369609    107      369613    128      369616    126      369622    124      380372-A1 <b>61</b> , 199, 201      380372-B1 <b>61</b> , 197, 198	
369593    120      369594    135      369599    108      369602    124      369604    114      369609    107      369613    128      369616    126      369622    124      380372-A1    61, 199, 201      380372-B1    61, 197, 198	369586 135
369594    135      369599    108      369602    124      369604    114      369608    108      369609    107      369613    128      369616    126      369622    124      380372-A1 <b>61</b> , 199, 201      380372-B1 <b>61</b> , 197, 198	369591 114
369599    108      369602    124      369604    114      369608    108      369609    107      369613    128      369616    126      369622    124      380372-A1    61, 199, 201      380372-B1    61, 197, 198	369593 120
369602    124      369604    114      369608    108      369609    107      369613    128      369616    126      369622    124      380372-A1    61, 199, 201      380372-B1    61, 197, 198	369594 135
369604    114      369608    108      369609    107      369613    128      369616    126      369622    124      380372-A1 <b>61</b> , 199, 201      380372-B1 <b>61</b> , 197, 198	369599 108
369604    114      369608    108      369609    107      369613    128      369616    126      369622    124      380372-A1    61, 199, 201      380372-B1    61, 197, 198	369602 124
369608    108      369609    107      369613    128      369616    126      369622    124      380372-A1    61, 199, 201      380372-B1    61, 197, 198	
369609    107      369613    128      369616    126      369622    124      380372-A1 <b>61</b> , 199, 201      380372-B1 <b>61</b> , 197, 198	
369613    128      369616    126      369622    124      380372-A1 <b>61</b> , 199, 201      380372-B1 <b>61</b> , 197, 198	
369616126369622124380372-A1 <b>61</b> , 199, 201380372-B1 <b>61</b> , 197, 198	
369622124380372-A1 <b>61</b> , 199, 201380372-B1 <b>61</b> , 197, 198	
380372-A1 <b>61</b> , 199, 201 380372-B1 <b>61</b> , 197, 198	
380372-B161, 197, 198	
380791-2 182	
	380791-2 182

380791-4 182
380791-6 182
380791-10
380791-16
381173-2 186
381174-2 186
381190-2 186
381192-2 186
381193-2 186
381281-1
381281-2
381281-3
381281-4
381281-5 184
381281-06
381282-1 184
381282-2 184
381282-3 184
381282-5 184
381283-2 183
381283-3 183
381283-5 183
381283-8 183
381288-1 183
381288-2 183
381288-3
381288-5
381288-8
381290-4
381290-6 182
381290-8 182
381290-10
381290-16
381303-4 182
381303-6 182
381303-8 182
381303-10
381303-16
382064 190
383588-1 185
383588-2 185
383588-3 185
383588-4 185
383588-5 185
383588-6
383588-7 185
383617-10
383617-11
383617-11
383617-13
383617-14
384280-1 185
384280-2 185
384280-3 185
384280-4 185
384280-5 185

384280-6 185	B2109 129
384280-7 185	B6238 30
384280-8 185	B6239 30
384280-9 185	B6278 30
384280-10	B6304-B98, 174
384889 190	B6304-C98, 174
385033 190	B6509-D
385662-A1	В6509-Е98, 174
387275 190	B6638 28
387390 169	B6638-A 28
387603-2 182	B6647 165
387603-4 182	B6652-A 29
387603-6 182	B6703-A 29
387603-8 182	B6783 30
387603-10	B52750 82
387603-16	B52751 82
387613 187	B52752 82
388034 188	B306740
388037 186	B30873098, 174
388236 187	B315790135
388243 187	B315791135
388252 188	B317850-1 28
388415 189	B321320 <b>82</b> , 196
39142198, <b>163</b> , 174	B322610 31
393810-11 <b>144</b> , 145	B328030 <b>165</b> , 197
398726 32, 135	B328034 <b>165</b> , 197
398727 32, 135	B33007032, 134
A112 133	B330604 165
A113 133	B331107 <b>82</b> , 197, 198
A336 127	B334547-1 165
A359 127	B336770 30
A908-A	B337595-A1 28
A1184 117	B337595-B1
A1186 117	B339800
A1188 117	C69117
A1190 117	C600 25 F100 25
B15432, 134 B20030	F100
B200	F103 27
B203	F103
B205	F105
B408	F106
B412	F401
B1610-BL 129	F403
B1611-B 129	F404
В1613-В 129	F406
В1627-В 129	F7117 48
В1629-В 129	F331035 18, 31
B1637-B1 129	M336127
В1641-В 129	M1184117
B1688-B 129	SWA274 197, 198, 199, 201
B1741-A 170	VB942
B1911-B1 129	Z73732, 135
B2103 129	Z741-A 121
B2105 129	
B2106 129	

B2108 ..... 129

BOLD page numbers reference product specific data.



5148 North Hanley Road St. Louis, MO 63134 Toll Free U.S.: 866-4-ALEMITE (866-425-3648) Toll Free Canada: 800-267-8022 International: 803-802-0001 **www.alemite.com** Alemite is an SKF Group Brand

LIT2017 – EN.01.2017